

MINISTRY OF EDUCATION, ARTS AND CULTURE

DIRECTORATE OF NATIONAL EXAMINATIONS AND ASSESSMENT

REPORT ON THE EXAMINATIONS

NSSCO

OCTOBER/NOVEMBER 2022

CONTENTS

ACCOUNTING	
Paper 6143/1	5
Paper 6143/2	13
AFRIKAANS AS A SECOND LANGUAGE	
Paper 6108/1 Reading and Writing	21
Paper 6108/2 Listening	
Paper 6108/3 Speaking	
AGRICULTURAL SCIENCE	
Paper 6115/1	31
Paper 6115/2	
ART & DESIGN	
Paper 6149/1&2	45
BIOLOGY	
Paper 6116/1	47
Paper 6116/2	
Paper 6116/3	
BUILDING STUDIES	
Paper 6186/1	57
Paper 6186/2	
Paper 6186/3	
BUSINESS STUDIES	
Paper 6144/1	73
Paper 6144/2	
CHEMISTRY	
Paper 6117/1	89
Paper 6117/2	
Paper 6117/3	
COMPUTER STUDIES	
Paper 6134/1	101
Paper 6134/2	108
DESIGN AND TECHNOLOGY	
Paper 6187/1	113
Paper 6187/2	135
Paper 6187/3	137
DEVELOPMENT STUDIES	
Paper 6136/1	141
Paper 6136/2	147
Paper 6136/3	152
ECONOMICS	
Paper 6145/1	157
Paper 6145/2	164
ENGLISH AS A SECOND LANGUAGE	
Paper 6109/1 Reading and Writing	175
Paper 6109/2 Listening	
Paper 6109/3 Speaking	185
ENTREPRENEURSHIP	
Paper 6146/1	193
Paper 6146/2 Coursework	200

FASHION AND FABRICS	
Paper 6153/1	207
Paper 6153/2	215
FIRST LANGUAGE AFRIKAANS	
Paper 6094/1 Reading and Directed Writing	217
Paper 6094/2 Continuous Writing	
Paper 6094/3 Literature	
Paper 6094/4 Oral	
•	
FIRST LANGUAGE ENGLISH Paper 6005/1 Reading and Directed Writing	227
Paper 6095/1 Reading and Directed Writing	
Paper 6095/2 Continuous Writing	
Paper 6095/3 Literature	
Paper 6095/4 Oral	237
FIRST LANGUAGE GERMAN	
Paper 6096/1 Reading and Directed Writing	
Paper 6096/2 Continuous Writing	
Paper 6096/3 Literature	
Paper 6096/4 Oral	246
FIRST LANGUAGE KHOEKHOEGOWAB	
Paper 6098/1 Reading and Directed Writing	247
Paper 6098/2 Continuous Writing	
Paper 6098/3 Critical Response to a Text	
Paper 6098/4 Culture and Society (Written Coursework)	
Paper 6098/5 Oral Examination	
FIRST LANGUAGE OCHIIZMANIVAMA	
FIRST LANGUAGE OSHIKWANYAMA	250
Paper 6099/1 Reading and Directed Writing	
Paper 6099/2 Continuous Writing	
Paper 6099/3 Critical Response to a Text	
Paper 6099/4 Culture and Society (Written Coursework)	
Tapor 0000/0 Oral Examination	200
FIRST LANGUAGE OSHINDONGA	
Paper 6100/1 Reading and Directed Writing	271
Paper 6100/2 Continuous Writing	274
Paper 6100/3 Critical Response to a Text	277
Paper 6100/4 Culture and Society (Written Coursework)	279
Paper 6100/5 Oral Examination	281
FIRST LANGUAGE OTJIHERERO	
Paper 6101/1 Reading and Directed Writing	283
Paper 6101/2 Continuous Writing	
Paper 6101/3 Critical Response to a Text	
Paper 6101/4 Culture and Society (Written Coursework)	
Paper 6101/5 Oral Examination	
FIRST LANGUAGE RUKWANGALI	
	207
Paper 6102/2 Continuous Writing	
Paper 6102/2 Continuous Writing	
Paper 6102/3 Critical Response to a Text	
Paper 6102/4 Culture and Society (Written Coursework)	
Paper 6102/5 Oral Examination	311
FIRST LANGUAGE RUMANYO	
Paper 6103/1 Reading and Directed Writing	
Paper 6103/2 Continuous Writing	
Paper 6103/3 Critical Response to a Text	
Paper 6103/4 Culture and Society (Written Coursework)	
Paper 6103/5 Oral Examination	326

FIRST LANGUAGE SETSWANA	
Paper 6104/1 Reading and Directed Writing	
Paper 6104/2 Continuous Writing	
Paper 6104/3 Critical Response to a Text	
Paper 6104/4 Culture and Society (Written Coursework)	336
Paper 6104/5 Oral Examination	339
FIRST LANGUAGE SILOZI	
Paper 6105/1 Reading and Directed Writing	
Paper 6105/2 Continuous Writing	
Paper 6105/3 Critical Response to a Text	
Paper 6105/4 Culture and Society (Written Coursework)	347
Paper 6105/5 Oral Examination	348
FIRST LANGUAGE THIMBUKUSHU	
Paper 6106/1 Reading and Directed Writing	
Paper 6106/2 Continuous Writing	
Paper 6106/3 Critical Response to a Text	
Paper 6106/4 Culture and Society (Written Coursework)	
Paper 6106/5 Oral Examination	358
FOREIGN LANGUAGE GERMAN	
Paper 6112/1 Listening	
Paper 6112/2 Reading	
Paper 6112/3 Speaking	
Paper 6112/4 Writing	369
FOREIGN LANGUAGE PORTUGUESE	
Paper 6113/1 Listening	375
Paper 6113/2 Reading	378
Paper 6113/3 Speaking	381
Paper 6113/4 Writing	382
GEOGRAPHY	
Paper 6137/1	385
Paper 6137/2	404
Paper 6137/3	410
HISTORY	
Paper 6138/1	417
Paper 6138/2	433
HOME ECONOMICS	
Paper 6155/1	439
Paper 6155/2	446
Paper 6155/3	450
HOSPITALITY	
Paper 6156/1	455
Paper 6156/2	462
Paper 6156/3	468
INTEGRATED PERFORMING ARTS	
Paper 6150/1	473
Paper 6150/2	477
Paper 6150/3	479
MATHEMATICS	
Paper 6131/1	481
Paper 6131/2	489

METALWORK AND WELDING Paper 6188/2 505 **MOTOR MECHANICS** NAMIBIAN SIGN LANGUAGE Paper 6107/1531 **OFFICE PRACTICE PHYSICS** Paper 6118/3573 **WOODWORK** Paper 6190/1577 Paper 6190/3587

ACCOUNTING

6143 Paper 1

GENERAL COMMENTS

Some learners left out questions not answered. Learners should learn their final accounts format. Most learners struggled with interpretation question.

COMMENTS ON INDIVIDUAL QUESTIONS

1 (a) Poorly answered. Most of the learners gave answers of application of computers in Accounting.

Answer

- electronic banking
- e-mail
- video-conferencing or conference calls
- voice over internet protocol/digital phone connection
- social media
- setting up websites
- goods can be ordered online

Any two [2]

(b) Fairly well answered. Some learners did not give the full definition of double entry.

Answer

Every transaction is debited in one account and credited in another account.

[1]

(c) Fairly well answered. Some learners gave the heading columns names for the ledgers, namely debit, credit and balance instead of mentioning the ledgers names.

Answer

- General ledger
- Debtors ledger

- Creditors ledger [3]

(d) Poorly answered. Most of the learners were mentioning the book of first entry instead of giving the definition of books of first entry.

Answer

Books in which information from the source documents are recorded/recorded daily/recorded for the first time(1) before the transactions are entered in the ledger accounts. (1) [2]

(e) Poorly answered. Learners did not explain the use of documents in the books of first entry. Instead, they explained the use of document numbers on transactions.

Answer

- Documents are numbered consecutively (1) so that it is easier to see whether all documents have been recorded. (1)
- Numbering enables queries (1) from customers, suppliers or internal queries to be answered quickly. (1)
- Document numbers act as reference numbers (1) so the source document can be easily traced. (1)
 Any one statement for basic comment (1) for expansion. (1)

 [2]
- (f) (i) Well answered. However, some learners could not identify the name of the source document given. Some learners omitted the dollar wording in the amount of money in words.

Λ	n	0		_	,
А	п	5	w	е	г

Answer			
	Receipt (1)		No: 401
		21 Septe	mber 2022
Received from: R Ra	p (1)		
Amount: Four	hundred and sixty dollars only	(1)	N\$ 460 -
cash debit card	<u>(1)</u>	~	
		J Glavii	nova
		S Clavino	va
			[4]
(ii) Poorly answered. receipt is for proof	Learners did not state the use of a receipt but instance for payment.	tead mentioned that the	
Answer The receipt is a w payment.	ritten acknowledgement that money has been rece	eived and acts as proof o	f [1]

(g) Poorly answered. Learners were explaining the double entry principle instead of the dual function of the cash book, while some learners gave the definition of the cash book.

Answer

The T-accounts for cash and bank are shown in the columns on the debit and credit side of the cash book. (1)

Using a cashbook makes it easier to see an overview of all money available to the business. (1)

[1]

Poorly answered. Learners could not calculate the bank balance. Most of them could also not identify the correct figures to be used in the cash book or in the bank reconciliation statements.

Answer

 $8\ 200 - 1\ 200\ (1) = 7\ 000\ (1)$

$$5\ 280 + 2\ 500 - 780$$
 (1) = $7\ 000$ (1)

$$5280 + 1720 (1) = 7000 (1)$$

[2]

(ii) Fairly well answered. Even though the question was fairly answered, some learners supplied employment of capital and working capital instead of current assets.

Answer

Current assets

[1]

[1]

(iii) Fairly well answered. Even though the question was fairly well answered, some learners stated bank account as an item and some stated current liabilities accounts.

Answer

Debtors

Other receivables

Cash

Petty cash

Cash float Any one [1]

- (i) (i-ii) Well answered.
 - (iii) Poorly answered. Learners could not give the meaning of post-closing trial balance.

Answer

(i) Pre-adjustment trial balance is the normal trial balance drawn up at the end of each month. (1)

Trial balance extracted from ledger accounts before taking into account any year-end adjustments.(1) [1]

(ii) Post-adjustment trial balance is drawn up at the end of the financial year after adjustments were made. (1)

- (iii) Post-closing trial balance is drawn up at the end of the financial year after the closing transfers to final accounts have been made. (1)
- 2 (a) Fairly well answered. However, some learners were giving reasons for why goods are returned instead of what was asked.

Answer

- To see if all inventory ordered is received.
- To see if the inventory ordered is the correct item, size, etc. delivered.
- To see that the correct number of inventory is received.
- That the amount charged on the invoice corresponds with the amount on the purchase order. Any two [2]
- (b) Well answered.

Answer

- Inventory was broken or damaged when delivered.
- Inventory has expired.
- Wrong colour/wrong inventory/wrong size has been delivered.
- More goods delivered than ordered.
- Prices on invoice are different from quoted prices.
- Trade discount considered.
- The price of goods was reduced after invoice has been issued.

Any **two**

[2]

(c) Well answered. However, some learners omitted dates and some could not calculate trade discount. Some learners recorded the stationery bought in the Creditors Journal.

Answers

(i)

Ruby Traders Debtors Journal – August 2022

DJ7

		2001010 00a111a1 7 (agast 2022		
Invoice	Day	Details	Fol.	Amount
				N\$
20	5	C Chameleon		2 200 (1)
21		L Lion		600 (1)
22	10	E Elephant		10 200 (1)

(ii)

[3]

Ruby	Traders	
Doturno	lournal	۸.,

	-		
Dobtoro	Doturno	laurmal	 August 2022
Deblois	Remins	JOUINAL	- AUGUSL ZUZZ
20000		ooarriar	, lagact _c

DRJ7

Credit note	Day	Details	Fol.	Amount
				N\$
11	19	L Lion		1 000 (1)
12		E Elephant		1 200 (1)

(iii)

[2]

Ruby Traders

Creditors Journal – August 2022

CJ7

Invoice	Day	Details	Fol.	Amount
				N\$
41	3	W Whale		13 090 (1)
42	7	S Snake		7 920 (1)

(iv)

[2]

Ruby Traders

Creditors Returns Journal – August 2022 CRJ7

Invoice	Day	Details	Fol.	Amount
				N\$
9	16	S Snake		1 320 (1)

[1]

(d) Poorly answered. Some learners left out the dates while incorrect names of accounts were used in the detail's column. They also entered wrong transactions in the Debtors' ledger and also entered wrong transactions in the Creditors ledger.

Answers

Debtors Ledger of Ruby Traders

E Elephant

Date	Day	Details	Fol.	Debit	Credit	Balance
				N\$	N\$	N\$
2022						
Aug	1	Balance	b/d			8 000
	10	Sales		10 200		18 200 (1)
	19	Sales returns			1 200	17 000 (1)
	23	Interest received		150		17 150 (1)
	26	Bank			14 250	2 900 (1)
		Discount allowed			750	2 150 (1)

Creditors Ledger of Ruby Traders

W Whale

Date	Day	Details	Fol.	Debit	Credit	Balance
				N\$	N\$	N\$
2022						
Aug	1	Balance	b/d			2 500
	3	Purchases			13 090	15 590 (1)
	27	Bank/Cash		2 350		13 240 (1)
		Discount received		150		13 090 (1)

(e) (i) Well answered.

Answer

To inform the customer/debtor of the amount due

To provide a summary of the transactions for the month/period

To allow debtor to check his/her records

Any one

[1]

(ii) Poorly answered. Most of the learners did not understand the question and were giving answers related to why statements of accounts are issued.

The statement is a summary of the transactions which have already been recorded in the accounting records.

[1]

[5]

[3]

(a) Well answered. However, some learners were having difficulties in giving a proper meaning of provision for doubtful debts.

Answer

(i) Bad debts is the actual amount that a business will not be able to collect from debtors, which is written off.

[1]

(ii) Bad debts recovered is money received from debtors after debts were written off.

[1]

(iii) Provision for doubtful debts is an estimate of the amount which the business will lose due to possible bad debts.

[1]

Poorly answered. Learners could not subtract the full amount of the account that was written off in order to determine the remaining balance of debtors on which the calculation was based.

53 500 - 1 200 = 52 300 (1)

 $52\ 300\ x\ 5\% = 2\ 615\ (1)$

[2]

(ii) Fairly well answered. Some learners used the wrong figure to calculate the difference between the opening and closing provision.

Provision for doubtful debts will decrease (1) O/F with N\$35 (2 650 – 2 615) (1) O/F

(c) Fairly well answered. Some learners did not use the correct names of accounts. Some learners ticked or crossed instead of writing the name of the account name in the space provided. While some cash instead of bank.

Answer

	Item	Account debited	Account credited
(i)	The balance of Juliet's account was written off.	Bad Debt (1)	Juliet (1)
(ii)	Payment was received from William after his account was written off.	Bank/Cash (1)	Bad debts recovered (1)
(iii)	The change in the provision for doubtful debts account was transferred to the final accounts.	Provision for doubtful debts (1)	Profit & Loss (1)
		*Based on O/F (b) (ii)	*Based on o / F (b)(ii)
(iv)	A closing transfer was made for the bad debts account.	Profit and Loss (1)	Bad Debts (1)

[8]

[2]

(d) Fairly well answered. However, some learners drew up a T-Account for provision for doubtful debts instead of an extract from the statement of financial position, while some wrote wrong headings such as current liabilities and recorded in their debtors and provision for doubtful debts instead of current assets.

Answer

Romeo Extract of Statement from Financial Position at 31 August 2022

Current assets N\$ N\$

Debtors (53 500 – 1 200) 52 300 (1)

Less Provision for doubtful debts 2 615 (1) O/F 49 685 (1) O/F

[3]

4 (a) (i) Poorly answered. Most of the learners could not identify the correct figures needed to calculate total purchases.

Answer

Purchases

	N\$	
EFTs paid to credit suppliers	43 150	h
Discount received	2 950	(1)
Returns to credit suppliers	1 670	}
Amounts owing to credit suppliers 30 September 2021	63 180	
Add cash purchases	22 675	(1)
Total credit purchases	133 625	(1)

Alternative calculation

		N\$			N\$
2022			2022		
Sep 30	Bank	43 150	Sep 30	Purchases	110 950
	Discount received	2 950			
	Purchases returns	1 670			
	Balance c/d	63 180			
		110 950			110 950

110 950 credit purchases (1) + 22 675 cash purchases (1) = 133 625 Purchases (1)

[3]

(ii) Poorly answered. Most of the learners used a wrong format, some used the running balance method format instead of the T-account. Wrong account names were used in the T-account format, some accounts that were supposed to be debited were credited and some accounts that were supposed to be credited were debited.

Answer

Expenses Bank Account

		N\$			N\$	
2022			2022			
Sep 30	Capital	130 000	Sep 30	Non-current assets	59 400	
	Sales	148 500 (1)		Trade payables	43 150	(1)
				Purchases	22 675	
				Expenses		
				Balance c/d	37 235	(1)
					116 040	(1)
		278 500			278 500	

(1 mark for two items on debit and credit side, apart from expenses)

[4]

(b) (i) Poorly answered. Most of the learners used the vertical layout instead of the T-account for both the final accounts. In addition, most learners could not calculate missing figures for the gross profit as well as for the closing inventory. Some used purchases return account in the Trading account which was not supposed to be used. Most learners wrote the words closing inventory instead of inventory only.

Answer

Trading Account

	N\$		N\$
Purchases	133 625 (1) O/F	Sales	148 500 (1)
Gross Profit	37 125 (1)	Inventory	22 250 (1) O/F
	170 750		170 750

[4]

(ii) Poorly answered. Most of the learners wrote out the accrued expense as an account in the profit and loss account, instead of opening up brackets for expenses and added the accrued expense adjustments to the amount coming from the bank account.

Answer

Profit and Loss Account

	N\$		N\$
Expenses (37 235 (1) O/F + 2 500 (1))	133 625	Gross Profit	37 125 O / F
Depreciation	5 940 (1)	Discount received	2 950 (1)
		Net loss	5 600 (1) O/F
	45 675		45 675

[5]

- **5 (a)(i-ii)** Fairly well answered. Some learners lost marks because they could not round off to two decimal places as required in the question paper. Some also did not indicate the percentage sign (%) on the answer.
 - (iii) Poorly answered. Most of the learners used the opening capital amount instead of the capital employed amount.

Answer

(i) Gross profit margin

$$(340\ 000 - 237\ 320)$$
 (1) $\underbrace{102\ 680}_{340\ 000} \times \underbrace{100}_{1}$ (1) whole formula

(ii) Net profit margin

$$45\ 000 \times 100$$
 } (1) whole formula

(iii) Return on capital employed

(b) Poorly answered. Most of the learners did not base their answers on their own calculations that they work out and were just giving any answer when they were answering this question. Some wrote increase in sales instead of increasing in selling price

Answer

Higher mark-up

Lower cost price of inventory

Higher selling price of inventory

Lower rate of trade discount allowed to customers

Higher rate of trade discount received from suppliers

Different mix of sales

Or other suitable reason Any two [2]

(c) Poorly answered. Even though the question was poorly answered, some learners manage to get the year correct but, however, they failed to give the correct reason that was asked.

Answer

Year ended 30 September 2021 (1) O/F

Reason (based on O/F)

The business was run less efficiently in 2022

The percentage of expenses to revenue was greater in 2022

Expenses were controlled better in 2021

Any **one** [2]

[3]

(d) Well answered.

Answer

Reduce expenses/control expenses better

Obtain more other income

Change the type of expenses

Improve the gross profit margin

Or other suitable ways Any two [2]

(e) Poorly answered. Learners did not know the answers for the change in capital employed. Moreover, some learners gave reasons for improving net profit margin instead.

Answer

Increase in profit

Reduction in capital/increase in drawings

Reduction in long term loans

Any **two**

(f) (i) Fairly well answered. Some learners included non-current assets and long-term liability accounts in the calculation of working capital. Some regarded Bank (dr) as a current liability.

Answer

(29 169 + 106 000 + 26 000 + 1 000) - 144 000

= 162 169 (1) - 144 000 (1)

= 18 169 (1) O/F

[3]

[2]

(ii) Well answered.

Answer

- Use fixed deposit to pay creditors.
- Introduce more capital
- Sell un-used non-current assets
- Obtain a long-term loan
- Increase the mortgage loan
- Look for cheaper supplies
- Reduce drawings from business

Any one

[1]

POSITIVE SUGGESTIONS TO TEACHERS

Teachers should make use of the definition at the back of the syllabus as well as the ratios formulas at the back of the syllabus. They must teach learners how to calculate, advise and comment on the ratios.

Teachers must put more emphasis on the correct layout of final accounts, and it should be strictly in the T-account format.

The use of full dates in the ledgers (year, month and day) should be emphasized more as well as the witting of dates in sequence.

Single entry and incomplete records must be clearly explained to the learners.

6143 Paper 2

GENERAL COMMENTS

Most learners managed to answer all questions.

A lot of learners ignored dates and contra account names; those that did it wrote incorrect names.

Most learners did not know the different layouts/formats of books and financial statements.

Learners struggled with basic theory questions and what stood out was the interpretational (C and D assessment objective) theory questions. All learners were struggling with the recommendation question.

When duplicating an answer, learners tend to forget to delete the incorrect answer, thus having two answers for the same question.

Duplication of accounts in books and aliens (information not part of said account/sub-section/financial statement) are still areas of great concern.

Some learners still use abbreviations which are not accepted.

COMMENTS ON INDIVIDUAL QUESTIONS

1 (a) Poorly answered. Very few learners knew the answer to the question. They could not identify the N\$490 as a current asset.

Answer

Current assets [1]

(b) Fairly well answered. Most learners could reflect the correct answer. However, some did not read the question where it stated prior to the preparation of financial statements. They incorrectly stated the N\$1 950 of the Income Statement.

Answer

N\$2 440

(c) Poorly answered. Most learners could not state the correct interpretation of the effect on the profit. Wrong terminology was used to explain the effect on the profit, like decrease or increase. The effect should be based on understated profit.

Answer

Effect: Understated (1) Amount: N\$490 (1)

[2]

(d) (i) Poorly answered. Most learners did not know how to answer the question. They did not know that there should not be a balance on 1 October 2022 because the fixed deposit matured and was received, thus reducing it to zero. A lot of leaners entered the interest in the fixed deposit account. Learners also struggled with the use of the correct dates and contra accounts.

Answer

General Ledger of Imsi Traders Fixed deposit: NamBank Account

Date	Day	Details	Fol	Amount	Date	Day	Details	Fol	Amount
				N\$					N\$
2022					2022				
Sep	1	Balance	b/d	60 000 (1)	Sep	30	Bank		60 000 (1)

[2]

(ii) Poorly answered. Most learners did not know that the fourth quarter's amount was received in the bank on 30 September 2022 and the interest on fixed deposit should have been closed off to the profit and loss account. The calculation of interest was a real struggle. The amount closed off to the profit and loss account was wrongly brought down as a balance. Fixed deposits' matured amount was also included as an entry in this account.

Answer

General Ledger of Imsi Traders Interest on Fixed Deposit Account

Date	Day	Details	Fol	Amount	Date	Day	Details	Fol	Amount
				N\$					N\$
		Profit &							
		Loss							
2022		(Income			2022				
Sep	30	Statement)		4 800 (1)	July	1	Balance	b/d	3 600 (1) O/F
					Sep	30	Bank		1 200 (1)
				4 800					4 800

[2]

(e) Fairly well answered. A lot of learners did not know the format of the income statement and lost marks unnecessarily. Most learners could not score the mark unnecessarily for interest on fixed deposit and water and electricity which was given in the previous questions and should have been transferred from the ledger accounts. The calculation of cost of sales was answered satisfactorily. However, the expenses and other income were mixed up at certain times, where learners lost out on some marks. When doing calculations with the calculator some learners are not checking whether they are pressing the right amount, e.g. N\$21 000 written in column, but in answer it reflects as N\$2 100.

Answer

Imsi Traders Income Statement for the year ended 30 September 2022

	N\$	N\$
Sales (158 000 – 1 300)		156 700 (1)
Less Cost of Sales		81 170
Opening Inventory	39 300	
Purchases (90 000 – 1 000)	89 000 (1)	
Carriage inwards	870 (1)	
	129 170	
Less Closing inventory	48 000 (1)	
Gross Profit		75 530 (1) O/F
Add Other Income		21 340
Rent Income (14 000 + 2 000)	16 000 (1)	
Interest on fixed deposit	-4 800 (1) O/F	
Discount Received	540	
Gross Income		96870
Less Other Expenses		73 840
Carriage outwards	<u>_</u> 300 (1)	
General expenses	21 000	
Telephone (4 300 + 860 (1))	5 160 (1)	
Water and electricity	_ 1 950 (1)	
Rates and taxes	37 430	
Insurance (11 000 – 3 000)	8 000 (1)	
Net Profit		23 030 (1) O/F

^{*} Brackets indicate marks are shared:

[13]

¹ mark for both inventories

¹ mark for 2 accounts where no calculations took place

2 (a) (i) Poorly answered. Learners did not know the theory for this question. The reasoning for allowing interest is not to get more capital or because a partner contributed more. It is solely to compensate partners for investing in the business instead of investing elsewhere.

Answer

Interest on capital: To compensate partners for the loss of interest they could have earned on the money which is now tied up in the business. (1)

(ii) Poorly answered. Learners did not know the theory for this question. Learners knew the first part of the answer but failed to mention early in the financial period.

Answer

Interest on drawings: To deter partners from making drawings early in the financial period. (1)

(b) Poorly answered. Most learners could not do the closing transfers of a partnership, leading to the assumption that the teaching of this part of the syllabus was neglected. Narrations were not done correctly and the calculation of the profit share was a struggle. Some learners prepared an appropriation account instead of a general journal.

Answer

Wilma and Chrisna General Journal – June 2022

Date	Details	Debit	Credit
		N\$	N\$
30	Profit and loss account	42 300 (1))
	Appropriation account		42 300 (1)
	Close off profit and loss account and transfer profit for the year to the appropriation account (1)		
	Interest on drawings: Wilma	3 000 (1)	
	Interest on drawings: Chrisna	2 100	
	Appropriation account		5 100 (1)
	Close off and transfer interest on drawings to the appropriation account (1)	11 250 (1)	
	Appropriation account		7 500
	Interest on capital: Wilma		3 750 (1)
	Interest on capital: Chrisna		
	Close off and transfer interest on capital to the appropriation account (1)		
	Appropriation account	48 000	
	Salaries: Chrisna		48 000 (1)
	Close off and transfer partner's salaries to the appropriation account (1)		
	Current account: Wilma	7 900 (1)	
	Current account: Chrisna	3 950 (1)	
	Appropriation account		11 850 (1)
	Close off appropriation account and transfer share of loss to the current account (1)		

[16]

[2]

3 (a) Poorly answered. Most learners could not reflect the opening entries. This is another part of the syllabus that seems to be neglected. Some learners prepared a statement of affairs instead of a general journal.

Answer

Telana Mynhardt General Journal – August 2022

Date	Details	Debit	Debit		
		N\$		N\$	
1	Vehicles	120 000)		
	Equipment	38 600			
	Inventory	16 200			
	Cash	10 500	(1)		
	Loan: Buria Bank			50 000	
	Capital			135 300	(1)
	Assets, liabilities and capital at the start of the business (1)				

(b) Fairly well answered. A lot of learners wrote that it is for transactions that do not fit in any other subsidiary books. This is incorrect because it is not a specific use of the General Journal.

Answer

Bad debts

Drawings of inventory

Donation of inventory

Interest charged on overdue accounts

Purchases on non-current assets on credit

Purchases of consumables on credit

Correction of errors

Adjustments for depreciation/provision for doubtful debts/accruals/prepayments

Any one

[1]

(c) Very poorly answered. Most learners could not interpret the transactions that were reflected in the table. A lot of learners wrote at all three dates about the accounts where no effect took place, instead of only the accounts that were affected and the reason for the effect.

Answer

2 September 2021

Equipment bought by debit card or electronic funds (1)

3 September 2021

Purchased motor vehicle on credit (1)

30 September 2021

John took drawings in cash (1)

[3]

(d) (i) Fairly well answered. A lot of learners did not know the definition of prime cost. Some only mentioned cost of materials consumed and direct wages, ignoring totally the direct expenses.

Anewor

The total cost of the direct raw materials, direct expenses and direct labour incurred on a product in the manufacturing process.

or

The total of direct materials, direct labour and direct expense of a manufacturing business.

[1]

[2]

(ii) Fairly well answered. Some learners mixed prime cost accounts with factory overhead accounts, e.g. direct wages and royalties.

Answer

Indirect factory wages, factory rent, factory insurance, depreciation of factory equipment, repair of factory equipment, etc.

Any **two**

(iii) Fairly well answered. Most learners could only calculate up to N\$20,05 and not the final selling price per unit. Some learners did not round the cents up and some did not round them up correctly, e.g. N\$4 812 or N\$4,812.

Answer

$$\frac{200\ 500}{10\ 000}$$
 = N\$20,05 (1) [1]

$$N$20.05 \times 24 = 4.81 (1)$$

1 100
= N24.86 (1)$

(e) Fairly well answered. A lot of learners wrote selling of assets instead of non-current assets. The question was also interpreted incorrectly by a lot of learners who mentioned reasons for increasing working capital instead of only mentioning where funds can be raised, e.g. less drawings, which would not provide funds to buy the equipment since the capital already is not sufficient.

Answer

Long term loan

Admit a partner

Form a limited company

Government grant

Or other suitable source of finance

Any two [2]

[3]

(f) (i) Very poorly answered. Learners could not calculate the correct gross profit if machinery was purchased.

Answer

<u>Changes</u>	N\$
Prime cost (80 000 + 25 %)	100 ססס
Factory overheads (120 500 + 25000)	<u>145 500</u> 〔1)
Cost of production	<u>245 500</u> (1)
OR	
Present cost of production	200 ל
Increase in prime cost (80 000 x 25 %)	20 000}
Increase in factory overheads	<u>25 000</u> (1)
Cost of production	<u>245 500</u> (1)

Any of the above calculations

Profit with changes will be N\$ 245 500 x 20% = N\$ 49 100 (1)

[3]

(ii) Very poorly answered. Most learners referred to the machinery instead of the effect of cost involved. This type of analytical question where learners have to use the given information, e.g. estimations given and actual figures might differ is considered difficult for learners. It is imperative that teachers teach the answering of C assessment type of questions.

Answer

Figures relating to changes to cost are only estimates

The amount of goods that will be sold is only an estimate

Can the extra finance be obtained?

Increase in the gross profit is very small (O/F) (49 100 - 48120 = N\$980)

Interest will have to be paid on loan if loan is made

Expenses will increase: e.g. depreciation

Or other relevant factors

[2]

(iii) Very poorly answered. Even if learners recommended that the machinery should not be purchased, they could not justify their answer.

Recommendation based on factors. (On whether or not the machinery should be purchased.)

Answer

No, because expenses will increase, e.g. depreciation on machinery, or if loan is made to buy machinery interest on loan will be paid, increase in gross profit is very small (N\$980) or **O/F**.

[1]

4 (a) Fairly well answered. Most learners knew the correct answer but did not know how to spell the error correctly.

Answers

(i) Error of principle [1]

(ii) Error of commission [1]

(b) Fairly well answered. Learners used incorrect account names and did not know which account should be debited and which account should be credited to correct the errors.

Answer

	Entry required to correct the error					
	Debit		Credit			
	Account	N\$	Account	N\$		
7	Vehicles	178 000 (1)	Vehicle repairs	178 000 (1)		
8	J Lungamen	1.200 (1)	S Lungameni	1 200 (1)		

[4]

(c) Poorly answered. Dates were omitted and learners swapped accounts. Accounts that should have been debited were credited and vice versa.

Answer

Date	Day	Details	Fol	Amount	Date	Day	Details	Fol	Amount
2022		Difference on trial balance			2022				
Sep	30		b/d	10 298	Sep	30	Marilise		1 950 (1)
		Sales		12 800 (1)			Discount allowed		4 200 (1)
							Discount received		4 200 (1)
							Fuel		18 (1)
							Bank		12 000 (1)
							Returns inwards		730 (1)
				23 098					23 098

[7]

(d) Poorly answered. Learners did not know how to show the effect on the net profit. They also did not read the instructions about writing a '0' instead of 'no effect'. Some learners did calculate the corrected net profit.

Answer

Mary Indongo Statement of corrected net profit for the year ending 30 September 2022

	N\$	N\$		N\$
Net Profit				167 900
	Increase (+)	Decrease (-)	
Error 1	12 800			
Error 2	0	0	(1)	
Error 3		8 400	(1)	
Error 4		18	(1)	
Error 5	0	0	(1)	
Error 6		730	(1)	
Error 7	178 000			
Error 8	0	0	(1)	
Corrected Net Profit	190 800	9 148	(1)	181 652
				349 552 (1) O/F

[8]

(a) Poorly answered. Learners did not know their format of the statement of financial position. Calculation of the correct amounts by using the given adjustments were neglected by a lot of learners. Learners also did not know that the net profit had to be adjusted with those adjustments having an effect on the income and expenses, e.g. depreciation and the increase of the provision for doubtful debts.

Answer

Lallie Retailers Statement of Financial Position at 31 October 2022

CAPITAL EMPLOYED	N\$	N\$	N\$
Owners' Equity			1 150 200
Capital (1 029 200 + 100 000)	1 129 200 (1)		
Add: Profit for the year (120 800 – 23 000– 44 800 (1) – 2 000 (1)	51 000	1 180 200	
Less: Drawings (24 000 + 6 000)		30 000 (1)	
Long-term liabilities			200 000
Loan: Venox Bank		200 000	
			1 350 200
EMPLOYMENT OF CAPITAL			
Non-Current Assets	Cost	Prov. for depr.	Book Value
Land and Buildings	700 000	0	700 000
Office equipment (46 000 + 23 000)	230 000	69 000 (1)	161 000 (1) O/F
Motor vehicles (56 000 + 44 800)	280 000	100 800 (1)	179 200 (1) O/F
	1 210 000	169 800	1 040 200
Investments			50 000
Fixed deposit: LL Bank		50 000	
Working capital			260 000
Current Assets		360 000	
Inventory	102 000		
Debtors 202 000			
Less: Provision for doubtful debts 10 100 (1)	191 900 (1)		
Bank (100 000 – 27 900 (1) – 6 000 (1))	66 100		
Less: Current Liabilities		100 000	
Creditors	100 000		
			1 350 200

[12]

(b) (i) Well answered.

Answer

Prudence principle

[1]

(ii) Very poorly answered. Most learners did not know the basis to which inventory should be valued. It should be explained that the amount taken is the one that is the lowest of the two, the lowest amount of either the cost price or the net realisable value.

Answei

At lower of cost and net realisable value

[1]

(iii) Fairly well answered. Learners could not calculate the value of inventory till the end. They only calculated until N\$600.

Answer

Scrap value $10 \times N\$60$ 600 (1) Less selling expenses 140 (1) Net realisable value 460 (1)

[3]

(c) Fairly well answered. Most learners could at least score one mark, but it is clear that some did not understand how it would affect the profit and only ticked at any place.

Answer

	Item	Increase	Decrease
(i)	Profit for the year		✓
(ii)	Closing Inventory		✓

[2]

AFRIKAANS AS A SECOND LANGUAGE

6108 Paper 1

ALGEMENE OPMERKINGS

Baie dankie aan al die taalonderwysers wat hulle deel gedoen het om hulle kandidate voor te berei vir die eksterne eksamen. Ongelukkig was daar sentrums waar die taalversorging nie so goed was nie. Ook was daar enkele gevalle waar kandidate se skryfstukke nouliks of glad nie leesbaar was nie.

Ons wil u graag weer daarop wys dat u in u klas standaardtaal moet handhaaf, sodat u kandidate ook beter toegerus kan word vir die vraestel wat hulle moet skryf. Streektaal en Engelse woordeskat het ook baie voorgekom

Dit is baie belangrik dat u, as onderwyser, elke jaar die verslag deeglik bestudeer en aan alle aspekte van die sillabus aandag gee. Die spesifikasies vir die vraestel is op bladsy 23. Alle vrae moet die assesseringsdoelstellings van Lees en Skryf 1 - 4, insluit. U moet seker maak dat u die sillabus absoluut ken.

Dit wil voorkom asof die leesstukke, in teenstelling met sommige onderwysers se kommentaar, tog toeganklik vir die kandidate was. Dit het geblyk uit hul antwoorde. Die inligting is in die leesstukke. Kandidate het nie agtergrondskennis nodig om vrae te beantwoord nie. Doen asseblief moeite dat u kandidate die opdragwoorde ken en verstaan.

Die opsomming is hierdie jaar deurgaans beter beantwoord deur die meeste kandidate. Daar is tog nog sentrums waar hierdie vaardigheid nog baie oefening kort.

Ten spyte van die tikfoutjie wat ingesluip het by Taak 5, het baie kandidate tog relatiewe goeie artikels geskryf.

Slegs enkele kandidate het beplanning gedoen by Taak 5 en 6. Dit het gelei tot goeie skryfstukke.

Dit sou goed wees as u as taalonderwysers bietjie meer aandag kan gee aan spelling woordeskat, afleidings en byvoeglike naamwoorde. Die kandidate kon nie kommunikasie en kommunikeer by mekaar kry nie en ook nie elektroniese van elektronika af nie.

AFDELING 1

Taak 1: 1 – 9

Hierdie taak is oor die algemeen goed beantwoord. Sommige kandidate het lang sinne net so uit die leesstuk oorgeskryf en nie net die antwoord nie. Ander het weer die kernwoord van die antwoorde uitgelaat.

1 Wat moet lidlande van Unesco doen? [1]

Baie kandidate het nie die vraag behoorlik gelees nie en dan die hele sin net so "gelig" uit paragraaf 1...

Antw. Okavangodelta beskerm.

2 Hoe verskil die Okavangodelta van ander deltas?

[1]

Goed beantwoord.

Antw. Dit mond nie uit in'n ander watermassa nie.

3 Hoe affekteer baie reën in Angola die Okavango-delta?

[1]

Meestal goed beantwoord.

Antw. Dit veroorsaak oorstromings.

4 Watter effek kan papirusriet op die Okavangorivier hê?

[1]

Goed beantwoord

Antw. Dit kan die rivierloop verander.

5 Wat help die lechwes om deur die moerasse te beweeg?

Goed beantwoord, hoewel lang sinne geskryf is.

Antw. lang uitstaande hoewe

6 Hoekom is die visspesies in die delta baie belangrik?

[1]

[1]

Relatief goed beantwoord. Sommige kandidate het die woord voedselketting verander na **voedsel**, wat die betekenis heeltemal verander het.

Antw. Hulle speel 'n rol in die voedselketting van baie diere.

7 Wanneer het mense 'n seer lyf en voel hulle koorsig en moeg?

[1]

Kandidate het hier bietjie gesukkel. Hulle het die hele sin oor die tsetsevlieg oorgeskryf.

Antw. As jy aan slaapsiekte ly/ of slaapsiekte het. Of as die tsetsevlieg jou gebyt of gesteek het.

8 Wat maak die inheemse bevolkingsgroepe van die Okavango baie besonders?

[1]

Redelik beantwoord

Antw. Taal en identiteit is uniek.

9 Noem enige **twee** nadele wat die uitgestrektheid van die delta tot gevolg het

[2]

Relatief goed beantwoord, maar ellelange sinne is net so "gelig" uit die leesstuk

Antw.

moeilik toeganklik groot dele is onbewoon onwettige jag vind plaas

[enige 2]

[10]

Taak 2

Hierdie taak is relatief goed beantwoord deur die meeste kandidate. Daar was enkeles wat die vraag nie goed beantwoord het nie.

Antwoorde

10	is eers deur die hoër klasse afgekeur?	Α	[1]
11	beeld die gevoelens van karakters uit?	С	[1]
12	fokus op bewegings van bene en voete.	D	[1]
13	het in Wene ontstaan?	Α	[1]
14	beeld 'n storie uit?	С	[1]
15	is soos 'n Oostenrykse dans?	В	[1]
16	word op maat van populêre liedjies uitgevoer?	D	[1]
17	vereis baie dissipline en groepwerk?	В	[1]
18	is deur verskillende groepe mense ontwikkel?	В	[1]

[9]

Taak 3

19 Lees die artikel oor voëls se vere en voltooi dan die aantekeninge op die volgende bladsy.

Jy gaan 'n praatjie oor Voëls se vere in die klas lewer. Maak kort aantekeninge onder elke opskrif waarop jy jou praatjie kan baseer. Die eerste aantekening is vir jou gemaak.

Kern aantekening/ Kort aantekening/ Kolpuntopsomming/Opsomming in notavorm = alles dieselfde. Hierdie tipe

opsomming kom reeds voor in die Sillabus vir Graad 9. Dit behoort glad nie iets nuuts te wees in Graad 10 nie.

Die opsomming in aantekeningvorm/notavorm is nog nie heeltemal deur kandidate van alle sentrums bemeester nie. **Hierdie vaardigheid kort nog baie oefening**.

Gevolglik het punte van goed tot baie swak gewissel.

Kandidate skryf op die reël, anderkant die reël en prop inligting in volsinne in.

Onthou dis 'n kernaantekening.

- (a) Die gedeelte is goed beantwoord.
- (b) Kandidate het gesukkel om die derde kolpunt kortliks te sê.
 Maniere waarop voëls hul vere versorg, beteken hoe? nie hoekom? nie
- (c) Kandidate het punte verloor deur of te lang sinne te skryf of halwe feite te gee.
- (a) Voëls se vere is baie belangrik, want ... (Maksimum van 2 punte vir hierdie opskrif) Ken 1 punt toe vir elke aanvaarbare antwoord, tot 'n maksimum van 2
 - Dit help hulle om te vlieg (Geen punt. Antwoord is verskaf.).
 - Beïndruk broeimaats.✓
 - Beskerm hulle teen die elemente(koue/warmte/reën).√
 - Help watervoëls om te dryf.✓
 - Kamoeflering [enige twee]
- (b) Maniere waarop voëls hulle vere versorg (Maksimum van 3 punte vir hierdie opskrif)
 - Hulle bad en dan stryk hulle die vere glad met hulle bekke.√
 - Maak vuil plekkies skoon met hulle snawels.
 Verwyder parasiete met hulle snawels√
 - Hulle smeer olie uit 'n (spesiale) klier met hul snawels oor hul vere.√
- (c) Die funksie van die hakies in vere ('n Maksimum van 3 punte vir hierdie opskrif.)
 - Dit hou vere styf teen mekaar vir isolasie.√
 - Beskerm die voël teen warm of koue temperature/elemente.√
 - Dit maak die vere windbestand vir vlieg.√

[enige 3]

[8]

Taak 4

Kandidate het hierdie taak relatief goed beantwoord en kon onderskei tussen die korrekte antwoord en die afleier. Daar was enkele kandidate wat nie die opdrag behoorlik gelees het nie. Gevolglik is die \checkmark op die verkeerde plek geplaas. In sommige gevalle twee $\checkmark \checkmark$ of geen.

Vrae	Antwoorde	AD	Punte
20	В	L1	[1]
21	В	L2	[1]
22	С	L2	[1]
23	С	L1	[1]
24	Α	L4	[1]
25	D	L3	[1]
26	Α	L3	[1]
27	D	L2	[1]

AFDELING B: SKRYF

AFDELING 2

Taak 5: Begeleide skryfwerk

Die meeste kandidate kon dié skryfstuk baasraak, hoewel beplanning en gebrekkige woordeskat 'n probleem was.

Drie prikkels word gegee om te gebruik! Een prikkel per paragraaf en verdere uitbreiding van die idee is wat van die kandidaat verwag word.

Baie kandidate het net 1 of 2 prikkels gebruik en dan geen uitbreiding daarop gegee nie. Hulle moes byvoorbeeld 'n plek noem en sê hoekom dit goed sal wees om daarheen te gaan.

Dit wil voorkom of kandidate nie die verskil ken tussen plantegroei, plantasies en plante nie. Min verstaan ook die begrippe **kontras en landskap**

Etosha Nasionale Park - spelling.

woestyn het gewissel van voestyn, voestein, wustyn, dessit, desert.

OPDRAG

Jy wil toeriste van oral oor lok om jou land, Namibië, te besoek.

Skryf 'n artikel vir 'n tydskrif waarin jy meer vertel van jou land.

In jou artikel moet jy vertel van ...

- Die inwoners en hul kulture.
- Plekke wat 'n mens moet gaan besoek.
- Kontraste op baie gebiede.

Jou artikel moet tussen 100 en 150 woorde lank wees.

Die woord artikel kom drie keer voor, voordat die woord brief per ongeluk ingesluip het by die puntetoekenning.

[Verskoning daarvoor].

Eintlik behoort kandidate wat hul werk ken, nie verward geraak het nie.

Taak 6: Uitgebreide skryfwerk

Skryf 200 tot 250 woorde oor een van die volgende onderwerpe:

(Jy sal tot 10 punte vir die inhoud van jou opstel en tot 10 punte vir die styl en akkuraatheid van jou taalgebruik kry.)

- (a) Elektronika maak die mens passief en onkreatief.
 - Bespreek jou mening?
 - Neem standpunt in en motiveer jou argumente.
- (b) Dis vroegsomer en die reën het begin uitsak.
 - Beskryf hierdie grys reënerige dag.
- (c) Skryf 'n storie met die volgende titel: Só het ek 'n held/heldin geword.

By hierdie opdrag het kandidate 'n keuse, soos voorgeskryf in die sillabus:

- 1 Argumenterende of Beredeneerde opstel [Die opdragwoorde lei jou]
- 2 Beskrywende opstel
- 3 Verhalende opstel

(a) Min kandidate wat hierdie onderwerp gekies het, was suksesvol.

Dit wil voorkom of sommiges elektronika verwar het met elektrisiteit.

Ander het net die voordele en die nadele genoem en geen spesifieke standpunt gestel nie.

Dit wil voorkom of sommige kandidate nie presies geweet het wat passief en kreatief beteken nie.

Elektronika het electronica en elektroniks geword.

Baie kandidate het onderwerp (b) gekies, maar het duidelik nie die opdrag gelees nie en het nog minder 'n idee wat dit beteken **om te beskryf**.

Enkeles het dié taak suksesvol afgehandel. Die meerderheid het 'n storie vertel van die reën wat geval het en dan groei die plante en die diere het kos.

"Hierdie dag" het in sommige gevalle gestrek oor 'n paar dae tot 'n week toe.

(c) Só het ek 'n held/in geword.

Hierdie was 'n baie gewilde onderwerp, maar dit wil voorkom of baie van die kandidate nie regtig weet wat 'n held is nie. Sommiges het hul rolmodelle, soos bv.Messi beskryf en dan word hulle die held. In ander gevalle is liefdadigheidswerk beskou as 'n heldedaad.

Sommige skryfstukke het 'n lang aanloop van 2 tot 3 paragrawe en dan word daar terloops in die slotsin gesê: "toe is ek gesien as 'n held"

6108 Paper 2

Taak 1

Hierdie taak is oor die algemeen goed beantwoord.

Daar was egter baie kandidate wat die korrekte antwoord geskryf het, maar in **meer as drie woorde**. Kandidate wat nie by die voorgeskrewe 3 woorde per antwoord gehou het nie, het ongelukkig die punte verloor.

1 (a) Hierdie vraag is oor die algemeen goed beantwoord.

Korrekte antwoord: geniet (glas / koue) koeldrank.

Addisionele leiding: Ook drink (glas / koue) koeldrank. Die werkwoord moet daar wees.

Verkdeerde spelling wat nie aanvaar is nie is glass, kooldrank, kooldrink en cooldrink.

Kandidate skryf verkeerdelik Engelse woorde wat die antwoord verkeerd maak, bv. glass en cooldrink.

Ander verkeerde spellingsvorme wat verkeerd gemerk is, is onder andere kooldrank, kooldrink, koeldrunk, ens.

Sommige kandidate laat die werkwoord geniet / drink weg. Dan is die antwoord verkeerd gemerk.

(b) Die vraag is redelik goed beantwoord.

Korrekte antwoord: swembad (te) bou

Addisionele leiding: Ook korrek: Met 'n swembad. Nie deur 'n swembad nie.

swembat ✓

swimbad / t swempat x

swembad te krv x

Verkeerde spelvorme soos sweembad en swambad het nie punte verdien nie.

Swembaad/t is wel as korrek aanvaar.

2 (a) Die vraag is meestal korrek beantwoord.

Korrekte antwoord: (Die) stoele uitpak / (die) saal voorberei

Addisionele leiding: (enigeen)

stoole * regpak *

stoele uithaal x

sal voorbery ×

Die sal voorberei voorberui x

Ytpak, eitpak en uitpaak is onder andere as korrek aanvaar.

Regpak in plaas van uitpak, is nie aanvaar nie.

Verkeerde spelling wat nie aanvaar is nie, is bv. uitpack,

Ook stool/s, stole en stulle is nie aanvaar nie. Stoelle is wel as korrek aanvaar.

Ook skryf kandidate sal in plaas van saal.

(b) Die vraag is oor die algemeen goed beantwoord.

Korrekte antwoord: (Hul) kaartjiegeld / kaartjie betaal.

Addisionele leiding: kaarkiegeld/t, karkiegeld/t ✓ kaart / kart / cart ×

Kaartjie het verskeie variasies gehad, bv. karkie, kaarkie /s, kartjie wat korrek gemerk is.

Gelt is aanvaar. Geelt en geldt is nie as korrek aanvaar nie.

Kaard, kart, kaardjie is nie as korrek aanvaar nie.

Petaal in plaas van betaal is nie aanvaar nie.

3 (a) Die meeste kandidate het die vraag korrek beantwoord.

Korrekte antwoord: Tien / 10

Sommige kandidate het 100 geskryf, terwyl baie die woord finaliste verkeerd geskryf het, bv. vinaliste wat aanvaar is.

Wanneer die antwoord so gelees het, is dit verkeerd gemerk: 10 finalists.

(b) Die vraag is oor die algemeen goed beantwoord.

Korrekte antwoord: Grimeer.

Addisionele leiding: Hulself (mooi) grimeer / grimering.

Variasies van grimeer wat aanvaar is, is gremeer en grimmeer.

Grumeer, grameer, gemeer, griemeer en girmeer is nie as korrek aanvaar nie.

Mooi te maak en beter klerestyl is van die verkeerde antwoorde wat geskryf is.

4 (a) Hierdie vraag is meestal korrek beantwoord.

Korrekte antwoord: brand en jeuk / jou vel / dit brand / jeuk

Addisionele leiding: (enigeen)

Variasies van brand wat as korrek aanvaar is, is brant / braand / braant ✓

brandt is nie korrek nie.

Variasies van jeuk wat as korrek aanvaar is, is jeek en jik

Juk is nie aanvaar nie.

(b) Hierdie vraag is redelik goed beantwoord.

Korrekte antwoord: Bly uit water

Addisionele leiding: uit water bly

Die volgende antwoorde is verkeerd gemerk: water uitbly / uit die water / water vermy / buite water

Waater is reg gemerk. Watter is egter nie as korrek aanvaar nie.

Taak 2

Hierdie taak is oor die algemeen goed beantwoord.

Maak asseblief seker dat die kandidate verstaan dat die woord of maksimum twee woorde wat hulle invul, in die konteks van die res van die sin moet pas.

(a) Hierdie vraag is oor die algemeen goed beantwoord.

Korrekte antwoord: navorsing

Addisionele leiding: Variasies van die woord wat as korrek aanvaar is, naforsing, naavorsing en navorsings. navoorsing en navorsig is nie as korrek aanvaar nie.

(b) Hierdie vraag is oor die algemeen goed beantwoord.

Korrekte antwoord: geluide / gebare

Addisionele leiding: gebare. Gebaare is ook as korrek aanvaar.

Variasies van geluide wat as korrek aanvaar is, is gelyde en geleide.

geluite is nie aanvaar nie.

(c) (deur) geluide / (deur) gebare

Gebaare is as korrek aanvaar. Gebarre is nie as korrek aanvaar nie.

(d) Baie kandidate het dit reg beantwoord.

Korrekte antwoord: familielid

Familielit en vamilielid is as korrek aanvaar.

Familielud, familielet, familielede is nie aanvaar nie.

Baie kandidate skryf ook twee woorde, familie lid./t wat as korrek aanvaar is.

(e) Hierdie vraag is meestal korrek beantwoord.

Korrekte antwoord: stres

Baie kandidate het stress geskryf wat nie as korrek aanvaar is nie.

(f) Hierdie vraag is meetal korrek beantwoord.

Korrekte antwoord: 23 / drie-en-twintig

(g) leiers

Meestal korrek.

Leier is ook reg gemerk.

Variasies soos luiers en lyers is nie as korrek aanvaar nie.

(h) verken

Meestal korrek beantwoord. Sommige kandidate skryf virken wat ook as korrek aanvaar is.

Taak 3 Hierdie taak is oor die algemeen gemiddeld tot goed beantwoord. 1 C 2 A 3 E 4 G 5 B

Taak 4

F

Hierdie taak is redelik goed beantwoord. Sommige kandidate maak nie die regmerkie in die korrekte blokkie nie: links van die letter. Baie kandidate maak die regmerkie aan die ver regterkant.

- (i) B
- (ii) A
- (iii) D
- (iv) A
- (v) C
- (vi) D
- (vii) B
- (viii) A

Taak 5

Hierdie taak was die uitdagendste en is oor die algemeen nie baie goed beantwoord nie, behalwe in uitsonderlike gevalle waar kandidate 8-9 uit 10 gekry het.

(a) Natuurlik / natuurlike (haarprodukte)

Leerders skryf nie die woord attributief korrek nie nl. Natuurlik haarprodukte in plaas van natuurlike haarprodukte.

Sommige kandidate skryf natierlik, naatuurlik, wat as korrek aanvaar is. Natuur en naturlik is nie korrek nie.

(b) Om kuns te studeer of om te (gaan) studeer.

Kuns het verskeie variasies gehad, o.a. kins, wat korrek was, maar kinds en kens is nie as korrek aanvaar nie.

Stoedeer is aanvaar, maar studier, stoedeur en studer is nie aanvaar nie.

(c) Sy meng maklik (olie/s.)

Meng het ook verskeie verkeerde variasies gehad, soos ming en mink.

(d) (Sy het) olie bygevoeg of met olie(s).

Leerders kon nie hierdie vraag ordentlik beantwoord nie. Olie is verkeerd gespel, bv. oili, ollie,oli en oil wat nie reg gemerk is nie. Oolie en oollie is wel as korrek aanvaar. Bygevoeg is omtrent nooit geskryf nie of verkeerd gebruik soos voeg of

(e) (Sy voel) fantasties.

Baie min kandidate het die antwoord reg gehad. Sommige kandidate het 'n sinoniem soos opgewonde geskryf en dit verkeerd gekry. Vantasties is reg gemerk. Fantastic is verkeerd.

(f) (In) Windhoek

Dit is die enigste korrekte antwoord.

Sommige kandidate skryf 'n selfoonnommer of by jou adres, wat verkeerd gemerk is.

(g) Sy moet (geld) spaar / om haar besigheid uit te brei.

Gelt spar ✓

Op haar besigheid fokus is nie korrek nie.

(h) Sy gaan stap (daagliks / lang ente / met haar hond.)

Staap is reg gemerk.

(i) beste bemarking / grootste verkope

Geen ander antwoord is as korrek aanvaar nie. Dit moet beste bemarking en of grootste verkope wees. Sommige kandidate het beste verkope en grootste bemarking geskryf. Dit is nie as korrek aanvaar nie. Grootse, groot en grooste is nie as korrek aanvaar nie. Ook beeste i.p.v beste. Bemarkking en bemaarking is reg gemerk. Verkoope, verkooppe, verkoopings en verkoopings is as korrek aanvaar. Verkoop, verkoppe en verkopping/s is egter nie as korrek aanvaar nie.

Algemene wenke

- 1 Dit wil voorkom of spelling grotendeels 'n probeem vir die meeste van die kandidate is. Onderwysers word aangemoedig om gereeld speltoetse te laat skryf. Eenvoudige woorde soos stap, olie en kaartjie, is verkeerd gespel.
- 2 Raai asseblief die kandidate ten sterkste af om eers met 'n potlood te antwoord. Daar word nie tyd toegestaan om potloodmerke uit te vee en met 'n pen oor te skryf nie. Sommige kandidate het antwoorde in potlood geskryf. Dit moet ten sterkste afgeraai word.
- 3 Gebruik asseblief vorige sillabus vraestelle (4115) om gereeld Luister met u leerders te oefen.
- 4 Handskrif en deurkrap. Kandidate moet weet hoe om 'n verkeerde antwoord (woord of letter) dood te krap sodat daar by merkers geen twyfel bestaan oor wat daar geskryf staan nie. Kandidate verloor soms punte omdat hulle in 'n onleesbare handskrif skryf en die antwoord nie duidelik leesbaar is nie.
- 5 Dis belangrik dat die bes moontlike eksamenlokaal vir die afneem van hierdie vraestel gebruik moet word. Soms is die akoestiek van veral groter vertrekke soos sale nie gewensd nie omdat die klank nie lekker dra nie en kandidate nie goed kan hoor nie. Kleiner lokale soos klaskamers werk gewoonlik beter.
- 6 Dis belangrik dat kandidate moet verstaan dat dit in hierdie vraestel gaan oor dit wat deur die stemme gelees word en dit wat hy hoor. Kandidate mag nie sinonieme vir woorde neeskryf nie, bv. wanneer die antwoord fantasties is, mag hulle dit nie met 'n sinoniem soos bv. wonderlik vervang nie. nie. Kandidate moet skryf wat voorgelees word en wat hulle hoor.
- 7 Baie dankie weereens vir u harde werk en toewyding. Mag 2023 'n goeie jaar vir u en u leerders wees.

6108 Paper 3

Hartlike dank aan al die onderwysers vir u onbaatsugtige harde werk gedurende 2022. Dit word ongetwyfeld hoog waardeer.

Voorbereiding:

- Dit is uiters belangrik dat u die handleiding op bl. 5 deeglik bestudeer voor u met die mondeling begin.
- Die onderwysers moet asseblief ook die "tutorial" op die USB deeglik bestudeer voor hulle met die mondeling begin.
- Baie gesprekke voldoen nie aan die vereiste tydsduur nie. U moet vooraf navorsing doen oor die onderwerpe om addisionele toepaslike vrae oor die onderwerpe voor te berei.
- Die keuse van die praatkaart berus by die onderwyser. Kandidate mag nie die evalueringskaart kies nie.
- Al die evalueringskaarte moet tydens die eksamen gebruik word.
- Daar was minder agtergrondgeraas as in die verlede.

Prosedure tydens die opname:

- Eksaminatore moet asseblief daarteen waak om te veel te praat en opsommings aan die einde van die gesprek te gee.
- Opwarming by sommige sentrums was glad nie gedoen nie. Dit is belangrik dat opwarming gedoen word om kandidate op hul gemak te stel. Dit moet slegs 2 - 3 minute duur. Inleidende vrae moet glad nie persoonlik raak nie.
- By sommige sentrums was die opwarming te lank of te kort! Hou asseblief by die voorgeskrewe tydsduur.
- Onthou dat die opwarmingsvrae niks te doen het met die onderwerp nie.
- **Vraagstelling** moet nie die kennis van die kandidate toets nie. Dit moet ook nie 'n monoloog wees waar die kandidate alleen moet praat nie.
- Hoofgesprek moet 6 9 minute duur. Vermy asseblief lang stiltes tydens die opname.
- Wanneer 'n kandidaat sukkel met die onderwerp, mag die praatkaart nie summier afgevat en kandidaat beveel word om oor iets anders te praat nie.
- **Bepunting**. Die meeste eksaminatore is hopeloos te streng of toegeeflik met "struktuur". Struktuur is woordorde. Maak asseblief seker dat u vertroud is met die werkskema.
- Vermy die gebruik van Engelse woord of streektaal.
- In elke band word voorsiening gemaak vir 'n hoër of laer punt.

Administratiewe werk:

- Die **OASF** móét streng volgens die **MS1** wees. Die instruksies is duidelik agter op die Opsommingsblad én in die handleiding op bl. 4.
- OASF- vorms word verkeerd voltooi deurdat die teenwoordigheidslys gebruik word met voorletters van kandidate. Gebruik die MS1-vorm om die Opsommende Puntelys met die volle name en vanne te skryf.
- Vele optelfoute en oordragsfoute het voorgekom. Interne modereering moet asseblief behoorlik gedoen word.
- Dis baie belangrik dat as daar meer as een onderwyser by 'n skool as eksaminator optree, hulle vooraf moet standaardiseer. Dit sal voorkom dat daar uiteenlopende puntetoekennings is.
- Maak seker dat die name op die ooreenstem met die voorblad van die geheuestokkie met dié van die opnames wat ingestuur is.
- Standardisering tussen 2 of 3 onderwysers moet voor die praateksamen gedoen word. Een is soms te toegeeflik ander een is te streng. Dit benadeel die kandidate.

Algemene foute:

- Stoor asseblief die begin (aankondigings) en einde van die eksamen (afsluiting) in afsonderlike leers.
- Afwesige kandidate en diegene wat die skool verlaat het, moet duidelik aangedui word met 'n A op die opsommingsblad en 999 op die Ms1. Kyk na die video-insetsel op die geheuestokkie.
- Die steekproefgroep wat ingestuur is moet verteenwoordigend wees van al die kandidate. Sluit asseblief die hoogste en die laagste punt in. Die sentrums het nie alle praatkaarte ingesluit nie.
- Siek kandidate en kandidate met spraakprobleme moet verkieslik nie opgeneem word nie.
- Waak daarteen om kandidate idees te gee om oor te praat of kandidate se sinne te voltooi of te korrigeer.
- Sommige eksaminators het baie ongeduldig teenoor die kandidate geklink. Onthou asseblief om altyd die mondeling met 'n simpatieke oor te behartig.

Weereens wil ek u bedank vir u harde werk. Sterkte en voorspoed vir 2023!

AGRICULTURAL SCIENCE

6115 Paper 1

GENERAL COMMENTS

Candidates performed poorly in the 2022 examination compared to last year. The quality of the candidates' work was worse; there were more candidates who scored between zero and twenty marks. Some opted not to answer questions in section B, while some left too many open spaces in section A. Many candidates lost marks for not reading the questions. Most candidates could not deal with 'suggest' and 'explain' questions. The application of knowledge was lacking; they could not cope with problem solving, basic Mathematics and practical related questions. There is also an increase in the use of vernacular language when it comes to identifying or naming of farm tools/implements.

Candidates continue to perform poorly in the following topics:

- CBNRM (Community Based Natural Resource Management)
 Candidates do not have the knowledge on CBNRM. Attention must be given to this topic, because the majority of candidates are unable to cope with questions on this topic.
- Plant processes
 - Candidates need do more practicals on plant processes.
- Animal disease

Candidates lack knowledge on causative organisms of animal diseases as well as the symptoms.

COMMENTS ON INDIVIDUAL QUESTIONS.

1 (a) (i) Most candidates could correctly identify the irrigation system illustrated.

Answer

drip irrigation;

(ii) Most candidates could identify an agricultural personnel responsible for the installation of an irrigation system that was shown in Fig. 1.1.

Answer

C – Agricultural mechanic;

(iii) Most candidates, about 80% failed to answer because they failed to identify the key word in the question and ended up generalising their answers.

Answer

dissolve nutrients for plant to absorb; needed for photosynthesis;

transport of nutrients;

provide water to prevent wilting;

help to keep the plant cells turgid;

(iv) Candidates could suggest the correct pipe fittings to be used at A and B on Fig.1.1.

Answer

A - Elbow;

B - T-piece;

(b) About 60% could suggest other uses of underground water but about 40% could not because they failed to read the question. They assumed the question is asking about the sources of water as most of their answers were: dams, rivers and boreholes.

Answer

human consumption/household use; animal consumption; for industrial process; fish farming; (c) Most candidates, about 95% got this answer correct.

Answer

C - 170 000:

(d) Most candidates could not give a complete answer to this question and some confused leasehold tenure with rented land.

Answer

land is farmed by a tenant farmer;

who pays rent to the owner for an agreed period of time;

2 (a) (i) Candidates performed poorly in this question. They could not take the correct reading from the measuring cylinders, which consequently affected their calculations of the volume of water retained. Some candidates could not understand water **retention** as a soil characteristic, hence, they could not work out the difference between volume of water collected and initial volume of water added.

Answer

Soil sample	Volume of water added (cm²)	Volume of water collected after 2 mins (cm³)	Volume of water retained (cm³)
Dry river soil	100 cm ³	6/07	93/94;
Dry garden soil	100 cm ³	32/33	67/68;

(ii) Candidates could suggest the correct soil type but giving reasons was challenging as candidates gave general characteristics of clay soil such as small particles, without using evidence form the experiment.

Answer

clay soil; A - silt soil

less water in the measuring cylinder/poor drainage/very good water holding capacity / more water is retained;

(iii) Most candidates could only score one mark as they referred to water holding capacity which has already been tested in the experiment.

Answer

drainage;

pore space/porosity/air content;

(b) (i) Most candidates correctly identified the missing processes and other components in the nitrogen cycle.

Answer

W - ammonium compound/salt / ammonia;

X – absorption;

Y - (protein in) plant;

Z – fixation;

(ii) Candidates could correctly identify the reaction that described nitrogen fixation.

Answer

B – reduction of atmospheric nitrogen to ammonia;

(d) Most candidates, about 90% failed to identify the intensity of rainfall that has an impact on the availability of N_a. They could not link nutrients loss to further consequences.

Answer

heavy rainfall causes leaching/nutrients are washed downward;

plant suffers from nutrient deficiency/hydrogen ions increase;

soil becomes acidic:

leading to stunted growth/yellow leaves;

3 (a) (i) Most candidates could not correctly identify the plant process being investigated.

Answer

transpiration;

(ii) About 75% of candidates could not provide a reason for covering the pot with a plastic bag.

Answei

to ensure that water is lost from the leaves and not from the soil / to prevent the evaporation of water from the soil:

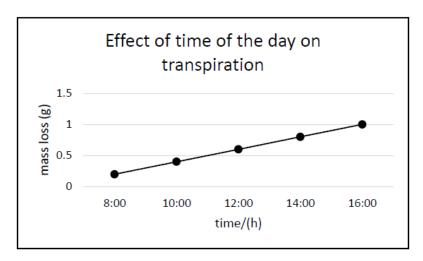
(iii) Most candidates who failed to name the process in 3(a)(i) also failed to suggest its benefits

Answer

allow plant cell to cool down / control the temperature of the plant; enable the continuous absorption of nutrients and water for photosynthesis/allows (more) water and nutrients to be drawn from the soil into the plant/maintain transpiration stream;

(b) (i) Most candidates could not set appropriate intervals, they could not identify independent and dependent variables, while some drew a bar graph and histogram. About 99.5% failed totally to formulate an appropriate title for the graph. Axis orientation and joining of points without extrapolation was a challenge. However, part of the graph such as labelling and plotting was fairly done.

Answer



(ii) There was a misconception of both variables. Some candidates could not spell 'directly proportional'

Answer

Time and mass loss are directly proportional

OWTTE

(iii) Most candidates could correctly identify factors that can influence transpiration.

Answer

wind speed;

humidity;

temperature:

light intensity

4 (a) (i) Most candidates could correctly identify the structures (A and B) on the root hair cell.

Answer

A - cytoplasm;

B - vacuole;

(ii) Candidates partially answered the question. They could state the features of the root hair cell but failed to provide an explanation on how such features make it suitable for water absorption.

Answer

- 1. large surface area to absorb a lot of water/increase the rate of absorption; or elongated/long extension to increase the total root surface area for water/mineral absorption.
- 2. large vacuole allows for efficient intake of water;
- 3. thin walls for effective transport/speed up the intake of water;
- 4. thin to penetrates between soil particles;
- (ii) Well answered by most candidates.

Answer

B – cell becomes turgid;

(b) (i) Most candidates identified the type of pest shown in Fig. 4.2.

Answer

soil pest

(ii) Most candidates could only score one mark out of three. A soil pest nematode is not familiar to most of them, hence, they could not outline how it damages the crops.

Answer

root knots/swelling on the roots;

lower the yield;

reduce the ability of roots to absorb water;

damage/eat the root system;

stunted plant growth;

(iii) Poorly answered. Most candidates could only score one mark for chemical control. Specific chemicals to control nematodes are not known.

Answer

nematocides/chemical control/dichloropropene/pesticide;

soil sterilization / heating the soil; gas/methylbromine/bromomethane/injection with ethylenedibromide

5 (a) (i) Most candidates, about 60% could identify an Asian country that imports beef from Namibia.

Answer

China:

(ii) Most candidates failed to provide correct answers because they missed the key word in the question (**the export of beef**). They gave the general requirements for exporting cattle without aligning their answer to beef.

Answer

the meat should be healthy/disease free;

the Namibian abattoirs must comply with international standards / EU standards;

there must be an export permit;

any business entity / corporate that wishes to export beef must first register with the Meat Board of Namibia;

(iii) About 60% of the learners answered the question but some still referred to export while in the question the contribution of beef cattle farming "other than export" was addressed.

Answer

provide income;

provide employment;

provide raw-materials to other industries;

(b) Well answered but some learners did not read the question very well. They confused artificial selection with artificial insemination.

Answer

refers to when a breeder/farmer chooses an animal for breeding to improve his/her herds; using phenotype/outward characteristics on the animal;

(c) Poorly answered as about 60% could not suggest the benefits of cross breeding. They gave the advantages of artificial insemination or defining again artificial selection instead.

Answer

help to improve the yield;

result in livestock that are disease resistant;

produce livestock that hardy/drought resistant/can adapt to local condition/heat tolerant;

improve the appearance of livestock;

improve quality of livestock/products;

increase reproduction/fertility;

hybrid vigour/improve growth rate/size;

(d) About 95% of the candidates know what is phenotype in livestock breeding.

Answer

D – phenotype;

6 (a) (i) Many candidates could correctly identify the revenue generated from community forest on a graph but, unfortunately, they lost that mark for failing to provide the unit, which was a (N\$) currency.

Answer

N\$ 850 000:

(ii) Most candidates could work out the average revenue for community forest, yet lost one mark for failing to provide the unit on the final answer. Strangely, some candidates had no idea how to calculate the average.

Answer

N\$ 600 000 + N\$ 700 000 + N\$ 850 000

= <u>N\$ 2, 150,000.00</u>

3

= N\$ 716, 666.67;

(iii) Most candidates could earn one mark for suggesting what will happen to the revenue but failed to give the reason to justify their answer. Some candidates referred to conservancy increasing or decreasing instead of revenue.

Answer

it will increase:

more tourists visiting the conservancies/natural resources well managed;

or

it will decrease:

fewer tourists visiting the conservancies/depleting of natural resources within the conservancies/resources not well managed;

(b) Well answered as most candidates identified the correct conservancy.

Answer

D - Salambala:

(c) Fairly well answered, but most candidates were referring to the benefits of the conservancy instead of the community forest. There were a few candidates who indicated wood which was supposed to be ignored, as the guestion asked for other benefits.

Answer

graze their livestock in the forest;

prepare traditional medicine;

they get food/wild fruits/building materials/timber;

enjoy the first priority of using forest resources:

no restriction as to how many forest products they may use within a traditional way of utilization;

(ii) Candidates failed to analyse the information given in the table in order to come to a conclusion/ obtain answers. Most candidates could not explain why animal 5 that is not treated neither vaccinated is not infected with a disease.

Answer

- 4 it was vaccinated;
- 5 resistant to diseases/good immune system;
- (iii) Fairly well answered, although most candidates were referring to the permit being obtained from traditional authority instead of permission letter. At least, candidates managed to earn one mark for the traditional authority.

Answer

a permission letter with a (date) stamp;

granting permission to harvest forest products from traditional authority;

directorate of forestry will issue a forest permit upon submission of permission letter;

(iv) Well answered.

Answer

C – the traditional authority;

7 (a) (i) The majority of candidates about 70% were able to correctly identify the type of fence A but they could not identify fence B. A few who could identify it, misspelled it although they were not penalised.

Answer

A – electric fence;

B – barbed wire fence;

(ii) Most candidates could identify the fence that posed a threat to livestock by wounding, but they could not give a reason to justify their answer. Many referred to barbs as sharp object, thorns, barbed or razors.

Answer

B:

it has barbs that cut open the skin/

(leaves wound) parasites and diseases can enter the body (and cause death);

(iii) Fairly well answered; most candidates managed to earn at least one mark by mentioning plier, wire strainer and spade. However, others referred to garden tools such as a hoe and a garden fork. A tool such as a plier was mostly referred to as "tang" (Afrikaans) and "oshange" (oshiwambo).

Answer

(fencing) plier;

wire strainer;

spade;

post knocker and hammer;

saw;

pick;

plumb line;

panga;

(iv) Most candidates did not consider 'large scale farms' in the question so could not deal with the question, thus, they opted for a rake which is used mostly in the garden (very small scale).

Answer

C - harrow;

8 (a) (i) Most candidates scored at least one mark on this question. However, the most common mistake was the incorrect placement of items on the wrong side of the budget. Many candidates failed to score marks because of the failure to copy the items correctly as they are on the question paper, or failure to include the cents.

Answer

Expected income	N\$	Expenditure	N\$
Sale of 100 layers	3000.00	casual labour	500.00
Sale of eggs	5000.00	vaccine	2000.00
Sale of manure	500.30	day old chick cost	2000.50
Total		Total	

(ii) Most candidates who correctly answered (i) had no problem answering this question. Some candidates lost marks for failure to indicate the correct cents in the totals. However, understanding what are expected incomes and expenditure in a business to some learners was a challenge.

Answer

N\$ 8 500.30;

N\$ 4 500.50;

(iii) Well answered; most candidates correctly identified two variable costs from the list.

Answer

casual labour;

vaccine;

day-old chick cost;

(iv) Most candidates, about 95% failed to answer the question correctly. Coming up with the correct formula to calculate laying percentage was a big challenge. Some candidates gave the final answer without showing their working as expected by the question and thus ended up losing more marks.

21 000 or 21000
30 days 1000
= 700 per day; = 21 eggs / bird;

$$\frac{700 \times 100}{1000}; = \frac{21 \times 100}{30};$$
= 70%;

(b) Most candidates could not get the correct answer as they confused diminishing return with the law of supply.

Answer

B – diminishing return;

9 (a) The majority of candidates could define sustainable agriculture. Some could only score one mark, because they referred to future generation as feature generation.

Answer

refers to maximising the benefits of natural resources for the present generation; without limiting future generations to do the same;

or

farming in such a way that natural resources are conserved/used sparingly; for future generations/future use;

(b) Poorly answered; most candidates misinterpreted the question by referring to careers in agriculture. The few candidates who could score a mark or two failed to give an explanation on how the practice(s) mentioned can conserve water.

Answer

minimum tillage; conserving the soil moisture by not ploughing/digging the soil unnecessarily/too much; mulching; covering the soil surface with a layer of mulch to reduce evaporation; drip irrigation; uses less water/less water is lost through evaporation; harvesting and storing rainwater; tanks and dam are used to store and save rainwater for later use;

(c) (i) Most candidates could have done better if they had indicated the intensity of rainfall (high or low)

Answer

high rainfall causes flood/waterlogged conditions that cause poor root respiration/root rotting/poor aeration:

heavy downpours cause leaching/soil become acidic:

heavy downpours cause soil erosion;

low rainfall leads to poor plant growth/drought;

(ii) Most candidates could score three or maximum marks.

Answer

cause soil erosion;

increase transpiration/wilting;

increase evaporation;

break plant branches;

uproot the plants;

10 (a) (i) Fairly well answered. However, some candidates could only score one mark.

Answei

is variety of crop; developed due to its particular characteristics; or variety of a plant; that has been bred by selective breeding to have particular features;

(ii) Most candidates know the features used by farmers to select a specific cultivar.

Answer

short growing season/mature fast;

higher yield;

give quality products;

drought resistance:

disease and pest resistance;

consumer demand;

adapt to local conditions/ tolerate high temperature;

(iii) Most candidates confused the reproduction of a sweet potato with that of an Irish potato. They referred to planting of stem tubers instead of stem cuttings.

sweet potato uses stem cuttings; cuttings are kept moist; cuttings are buried in ground; roots grow at every leaf node of the cuttings; new tubers formed act as storage organ;

(iv) Almost all candidates (99.5%) failed to respond to this question. They have an idea of what 'opportunity cost' in economic term means.

Answer

is the return which is forgone in order to produce something else because the farmer chooses red sweet potato over white sweet potato, he/she loses the opportunity to produce white sweet potato, thus, the money he/she could have received from growing white sweet potato will be lost.

(b) Most candidates could only give one correct answer which is high yield.

Answer

high seed viability ensures high germination percentage;

viable seeds result in high crop yields;

viable seeds save cost/time for replanting:

viable seeds are generally free from pests and diseases;

11 (a) Most candidates scored a mark or two on this question. Candidates who lost the mark confused carrying capacity with stocking rate.

Answer

Maximum numbers of animals that can be kept on the land; in the most economical way without causing deteriorating to the veld;

(b)(i-ii) Fairly well answered. Most candidates managed to earn at least one mark but failed to score full marks as they could not explain more.

Answer

- (i) legumes increase the level in nitrogen in the soil/ make the soil fertile for the growth of the pasture; improve the quality of pasture;
- (ii) animals that forage on legumes grow more quickly; they gain weight better; increased palatability; they offer rich amounts of digestible protein
- (c) Well answered. Most candidates scored good marks on this question. However, a few candidates could only earn one mark because they gave explanations such as adapt to arid condition/ resistance to drought/can live in dry condition which basically mean the same thing.

Answer

they are able to withstand the heat;

they are able to resist parasites and diseases;

they are able to produce good-quality meat;

they are able to adapt to dry conditions/they are able to resist drought;

they are able to adapt to poor grazing;

they are fertile;

they are able to gain weight easily;

(d) Fairly well answered as many could identify the use of burdizzo and rubber band applicator but failed to discuss how they are used to castrate the cattle. Some candidates indicated the use of knife while the question clearly stated how cattle are castrated in a "non-surgical" way.

Answer

Rubber ring method;

a rubber ring is placed on a rubber ring/band applicator;

a ring is placed above the testes;

the scrotum and testes fall off after few weeks;

or

burdizzo castration;

move the testes down the scrotum;

place the burdizzo above testes on the spermatic cords/sperm duct;

crush the spermatic cords/sperm duct one at a time;

12 (a) Most candidates managed to explain the meaning of notifiable diseases.

Answer

diseases that must be reported; to the veterinary office/authority immediately;

(b) The majority of the candidates could mention the name of the disease, but they failed to give the correct causative organism as well as relevant symptoms for the disease they have mentioned. The control measure, candidates were referring to was burning the animal, instead of saying it must be culled/killed before it is burned.

Answer

```
Foot and mouth disease
```

```
causative organism-virus
```

symptoms - blisters on the feet and mouth;

continuous salivation/drooling;

lameness:

control - infected animals should be culled;

isolate and treat symptoms

vaccinate(use inactivated virus vaccines);

or

Anthrax

causative organism- bacteria;

symptoms - animal is found dead with blood coming

from the nose and anus;

fever;

trembling;

difficulty breathing;

convulsion;

control - antibiotic penicillin;

Rabies

causative organism - virus;

symptoms - animals appear wild / appear mad;

convulsion;

animals become excited;

drooling;

control - kill and bury infected animal;

Lung sickness (CBPP)

causative organism - bacteria;

symptoms - coughing;

stiff legs;

abort the calf;

control - treat with antibiotics / anti- inflammatory drugs;

Tuberculosis (TB)

causative organism - bacteria;

symptoms - coughing;

discharge from eyes and nose;

lack of appetite and weight loss;

weakness;

enlarged lymph nodes;

control - treat with antibiotics / antimicrobial treatment;

Heart water

causative organism - bacteria;

symptoms - fever/high temperature;

lack appetite;

fluid around the heart;

walk in circles/convulsion;

depression;

control - control the ticks;

inject with tetracycline;

Redwater (babesiosis)

causative organism - bacteria;

symptoms - fever/high temperature;

lack/reduced appetite;

dark red urine; anaemia; constipation; pale to yellow gums and eyes control: control ticks/use dead line; inject with Berenil or Imizol;

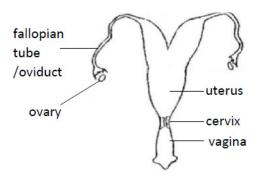
(c) Candidates lost marks by referring to the digestion process instead of absorption process.

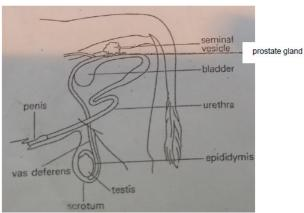
Answer

absorption takes place in the ileum/small intestine rumen/omasum; in the ileum there are finger-like projection/villus; they increase the surface area for absorption; each villus is supplied with a lot of blood capillaries for absorption of nutrients; blood capillaries enable quick and efficient absorption of nutrients;

(d) Many candidates lost all five marks just because they failed to read the question. They assumed the question is asking them to draw a digestive system of a ruminant animal.

Answer





POSITIVE SUGGESTIONS TO TEACHERS

- Teachers are encouraged to use the examiner's report to prepare learners for both internal and external examination.
- · Teachers must try their best to improve learners' numeracy, problem solving and spelling skills.
- Teachers are encouraged to carry out various experiments and practical activities in the syllabus for learners to increase their practical knowledge.
- Teachers must emphasise to learners that the supply and demand curve are straight while the curve for diminishing return is bending and starts bending after it has reached a plateau (maximum point).
- Teachers must train learners on how to answer examination questions by setting quality assessment tasks (tests, tasks, examination, and assignments)
- Learners should be trained to identify key words when answering questions to avoid generalisation of answers. They should also be trained to answer the multiple choice in the space provided rather than encircling the letter. In addition, learners must be coached on how to answer questions on section B to avoid answering all questions, or answering two questions for example one from question 9 and one question from question 10.
- Learners should be encouraged to familiarize themselves with the glossary of command words at the back of the syllabus and trained how to answer the questions using those command words.
- Teachers are encouraged use appropriate Agricultural Science terminologies and encourage their learners to spell them correctly.
- Teachers are encouraged to train learners on the usage of units.
- Teachers should liaise with their regional Senior Education officer for any help with subject related matters.
- Most importantly, learners must be encouraged always to go through their work/read what they have written before submitting their papers.

GENERAL COMMENTS

The moderation exercise found that many centers submitted most of the required and relevant materials for the moderation process.

There is an improvement in the quality of most worksheets submitted by centres. However, the written work on some worksheets was general and centres are urged to set practical related questions.

A few centers still continue to award four to five marks per criteria/skill instead of just three marks per criteria as required. There are still a few centers that did not submit the marking criteria for practical exercises, making it difficult to determine how marks were awarded.

The moderation team is urging centers to ensure that written work is done individually and not as a group.

There is a great improvement in the evidence submitted in the form of pictures or photographs as required. Centers are encouraged to continue this practice to validate marks awarded.

The moderation team is still emphasizing that whenever there are two or more Agricultural Science teachers teaching the same grade at a center, it is expected that they should collaborate in designing or developing common worksheets and practical exercises. They should also complete the coursework assessment summary and the MS1 forms together instead of each one sending separate forms.

Internal moderation is applicable to all centres even if there is only one teacher at the centre teaching Agricultural Science and the school management should ensure that it is done, as addition errors are still found on some individual candidate record cards and the coursework assessment summary forms.

When selecting the 10 samples for external moderation, centres should ensure that they select a sample of 10 candidates made up of those with the highest, average and the lowest marks. For each candidate who is selected, submit his/her four practical exercises and an investigation report as one sample.

The moderation team appreciates the improvement made in the investigation topics conducted by candidates. In addition, most investigation reports submitted were compiled in accordance with the stipulated guidelines and evidence in the form of pictures attached to the individual reports. However, a few centres still conducted the same research topic for all candidates and this must be discontinued.

Candidates submitting typed reports are appreciated, just make sure to use Arial or Times New Roman font, size 12 with 1.5-line spacing.

Centres are advised to inform candidates that pictures attached to the investigation reports should have small descriptions of what is happening and pictures must be clear.

Centres are advised to continuously consult the Coursework Teachers' Training Manual and the NSSCO Agricultural Science syllabus for examples of researchable topics.

Appropriateness of assessment tasks

The moderation team continues to notice the improvement in the submission of good quality worksheets for the practical exercises. Most centres continue to select exercises from various themes. A few centres are still selecting practical exercise topics from the legacy syllabus such as brick making, water filtration, etc. Most centres developed specific marking criteria for each exercise and this should be maintained.

Growing crops is highly encouraged at schools, therefore, centres should not only prepare the seedbeds without showing which crops were ultimately produced or harvested and evidence of the crop grown should be submitted.

Centers are encouraged to make use of the Coursework Teachers' Training Manual (2020) and review the previous centre report when selecting topics for practical exercises. The manual is obtainable from DNEA and all regional offices in the country. Centres are urged to seek advice from other schools and the Senior Education Officers in the regions.

Interpretation and application of assessment criteria for practical exercises

Most centres are aware of the five assessment criteria that are used to assess each practical exercise and are generating specific criteria related to the exercise.

Centres are encouraged to prepare more challenging and practically related questions on the written work of the worksheets instead of theory based questions. Teachers are still reminded that written work completed by candidates is important evidence that they have participated in carrying out a specific assessment exercise.

Suitability and relevance of practical investigation

Hypothesis

There was an improvement in the formulation of relevant hypothesis / questions.

Planning of the investigation

There was an improvement in the planning of the practical investigations, as some candidates included the plan layout as well as the description of how and when data will be collected. Prior planning on how the investigation will be carried out should be clearly outlined, e.g. the trial outline and data collection sheets that will be used and these should be attached as annexures.

Handling of evidence

There is an improvement in the handling of data collected, through well labeled tables, charts and graphs. However, at some centres, candidates should be encouraged to tabulate their data before analysing it in well labeled graphs or charts.

Ability to make deductions

Most centres demonstrated an improvement in making deductions from data analysed.

Limitations

Most centers were able to identify limitations experienced during their investigations. Centres are still urged to encourage candidates to suggest ways of improving the limitations identified. Examples of limitations for investigations can include sample size, sample bias, access to data, lack of sufficient time, lack of financial resources, etc.

Presentations, layout and originality

There was an improvement in the report layout. Centres are encouraged to provide candidates with the stipulated layout of the investigation report, but not pre-typed forms for candidates to fill in as this limits them within what is provided by the teacher. The report should be the candidates' own work.

Interpretation and application of assessment criteria for practical investigation

Most centres were able to interpret and apply the assessment criteria for practical investigations. Centers are urged to use the marking guide for practical investigations as given in the syllabus when awarding marks to candidates and it should be attached to the candidates' report.

Administration

The moderation team appreciates centres for submitting all documents required for external moderation in well-organised files. This made the moderation exercise easier. Centres are still reminded to submit evidence of candidates' work in the form of written work done on each practical exercise. Centres are encouraged to follow the correct guidelines when completing the assessment summary forms, individual candidate record cards and the MS1 forms. Where candidates are absent, they should be indicated as 999 on the MS1 form. In addition to that, centres are urged to make use of the latest version of forms supplied by the Directorate of National Examinations and Assessment (DNEA), on which raw marks need to the entered.

In conclusion, there was an improvement in performance demonstrated by all candidates. However, there were a few signs of negligence at a few centres such as, incomplete assessment forms, addition errors, not attaching evidence like worksheets or picture etc. New centres and newly appointed teachers to the subject should seek assistance regarding the conducting and administering of school based assessments in Agricultural Science.

ART AND DESIGN

6149 Paper 1 & 2

Congratulations to all the effort and hard work.

Submissions should have an explanatory written piece to explain the development of the thought processes of the candidates. Ideas from internet do not result in a fresh and original outcome. Colouring in (khokis, markers, oil pastels) and dark outlines result in flat images and are detrimental to the impact of the candidate's final outcome.

Aesthetic values (elements of art) are important criteria in creating work of a commendable standard. Researching inspirational artist, styles or techniques forms an integral part of art and should relate to the rest of the supporting work of a candidate.

First-hand direct observational studies from primary sources must be used as the starting point for the development of ideas, as clearly indicated on the examination paper as well as the syllabus.

Be selective when organising the supporting work as quality remains the key word. Repetitive images are to be discourage.

Clear and detailed work is needed in the development of ideas.

Printed images (from internet) should not fill the supporting pages instead of own observational work from primary sources. If images from internet are used it must be referenced. The two sheets, paper 1 and five sheets paper 2, (maximum) of preparatory work should contain meaningful research, exploration of different media and different compositions. The final outcome should be directly related to the supporting work.

All images used, primary or secondary, should be referenced otherwise it will be regarded as plagiarism. Plagiarism will result in submitted work declared as null and void.

There was a pleasing variety of media used with photography becoming increasingly popular. Although most of the photography submissions received were not on the level expected from ordinary level candidates. It seems that some of the teachers do not have the ability to teach photography effectively. Therefore, photography should not be one of the choose mediums used in the centrums. Some of the work submitted, (course work and examination) was clearly done on one day or a very short period of time. See syllabus in this regard. Overall, the photography submissions were of a very bad quality with exception of one work.

Teachers should not offer photography as an outcome for candidates that can not do paint and related medium. Photography is very costly, as candidates needs a camera, laptop, hard drive, usb cards, batteries, editing programmes and layout programmes. Printing cost should also be taken into consideration.

The problem of submitting too many pages in course work continues, with some centres showing no regard for the syllabus where it clearly states that the required number of pages, excluding or including the final outcome, is five pages, i.e., TEN sided. Once again, more work will not lead to more marks. Any pages included after the required amount will not be considered.

The more successful course work showed development of a unified theme, instead of a number of random topics. Course work must not consist out of assignments randomly put together, without a cohesive thought pattern.

It seems that teacher do not have a knowledge of the assessment criteria in the syllabus. It is of utmost importance because candidates should be taught in these criteria to produce quality work. Majority of work lacks basic skills that is needed to produce quality. Teachers should make sure that candidates have the foundational principles of art and it must be grounded in Grades 8 and 9.

It will be recommended that work must be properly fastened and images/pictures properly pasted as a lot of work become loose. This is really frustrating.

We hope to see continued interest and improvement in this existing component in the future.

BIOLOGY

6116 Paper 1

1	В	11	А	21	В	31	В
2	В	12	А	22	С	32	С
3	С	13	D	23	С	33	В
4	С	14	В	24	D	34	D
5	D	15	В	25	С	35	В
6	А	16	D	26	В	36	С
7	С	17	А	27	С	37	С
8	А	18	D	28	В	38	В
9	В	19	С	29	А	39	D
10	В	20	С	30	D	40	А

General comments

There were not many improvements in the spelling of scientific terms compared to previous years. Command words such as explain, suggest and discuss are not yet fully mastered and this led to the candidates not answering the questions as fully as required.

Candidates who seemed thoroughly prepared for the examination answered the questions excellently and scored higher marks but there were others that found the questions difficult and their answers were incoherent.

The use of other English words to state biological features caused candidates to lose marks e.g. use of words like fines for fins and grill for gills, which shows that candidates are not studying to understand but rather memorising the content to recall.

In some cases, it is clearly evident that the syllabus was not fully covered because questions on biochemical cycling and conservation which are at the end of the syllabus are poorly answered.

Comments on specific questions

1 (a) Most candidates could use the dichotomous key.

Candidates fail to score all four marks because they do not write the species name as indicated in the key. They wrote ophippium instead of C. ophippium

Answers

Letter	Species name
Α	C. ophippium
В	C. kleinii
С	C. auringa
D	C. quadrimaculatus

(b) Few candidates attempted this question successfully. They lost marks because they refered to the binomial system as using two names instead of two parts/words name.

Answers

a system of giving a two word/part name;

the first name is derived from its genus and the second name from its species;

e.g. Chaetodon is a genus name and quadrimaculatus is a species name;

(c) Most candidates know the features of fish although some lost marks because they stated adaptations. e.g., they live in water.

Some lost all their marks by giving features of mammals rather than those of fish.

Marks were also lost because of incorrect spelling e.g., grills for gills; fines for fins; literal line for lateral line;

Answers

lateral lines; fins; gills / operculum; scales/scaly skin; streamlined body; swim bladder;

(d) (i) Candidates could not define extinction because of the different resources used in teaching and learning of the correct definition of the term did not come out.

Answer

Disappearance of a species from earth/species died out/no longer found/exist; Entire genetic heritage lost;

(ii) Few candidates attempted this question successfully. Marks were lost because the answers mostly given are on how fish stocks could be conserved.

Answers

monitoring / protecting, species;

protecting habitats / nature reserves / removing alien species / reinstating habitat;

reference to education / awareness;

legislation /control of trade (of organisms) / ban fishing;

captive breeding programmes;

gene banks;

2 (a) Parts of the villus are known by most candidates, but the spelling of the terms proves to be a challenge to the candidates.

Answers

- X epithelial cells / columnar epithelial cells / epithelium;
- Y lacteal;
- Z (blood) capillaries;
- (b) Candidates know that the lacteal absorbs / transports fat, fatty acids, glycerol and fat-soluble vitamins. Some lost marks by adding wrong destinations e.g., transported to the liver through the hepatic portal vein.

Answer

Absorbs/(facilitates) the transport of fatty acids/glycerol/fats/fat-soluble vitamins;

(c) (i) Most candidates were able to score all 4 marks here.

Answers

function	letter
absorption	Υ
bile storage	Х
egestion	Z
protein digestion	W

(ii) Some candidates know the function of hydrochloric acid in the stomach. In some cases, the function of HCl was confused with that of bile. Marks were lost due to the usage of phrases like, it kills germs instead of bacteria or neutralizing stomach acid.

Answers

maintains an optimum pH of 1-2 / acidic conditions / pH low;

kills bacteria ingested with food;

activates pepsin / pepsinogen;

converts sucrose into fructose and glucose;

3 (a) (i) Most of the candidates could not spell the word stigma and petal correctly. A few candidates confused petals with sepals.

Wrong spellings like pertal, petel, stigima were observed.

Answers

A stigma;

B petal;

(ii) Most candidates stated general features of insect pollinated flowers rather than the observable features. Answers like scented flowers, brightly coloured petals and nectaries were common.

Some candidates referred to anthers and stigma growing inside the flower rather than found or covered inside petals.

Answers

Large / big / visible / conspicuous petals;

Large anthers / anther inside;

Stigmas inside flower;

Guidelines;

(b) (i) Most candidates defined pollination and fertilisation rather than describing the sequence of events that takes place in the flower from pollination leading to fertilisation.

Some candidates could not distinguish between pollen grain and the male nucleus that is carried by the pollen tube.

Some candidates also stated that fertilisation takes place in the tube/stigma.

Answers

- 1. Pollen grain absorbs nutrients/fluids;
- 2. Pollen tube grows through style;
- 3. Pollen tube carries two male nuclei/male nucleus/male gamete;
- 4. Pollen tube enters ovary/ovule/micropyle;
- 5. Male nucleus fuses with the female nucleus (to form a zygote);
- (ii) Adaptations and functions were answered interchangeably.

Candidates wrote adaptations at the place for functions, for example.

For adaptations misspellings like 'feathers', 'further', 'sticks', 'leathery' caused candidates to lose marks.

Function: receives/catches/collects/filters the pollen grains;

Adaptation: feathery/sticky/hangs outside the flower;

(iii) Only very few candidates know the importance of seed dispersal.

Some candidates just wrote the definition of seed dispersal.

Candidates could not score all marks because they fail to mention the fact that the plants of the same species compete for the same resources.

The use of words like avoid or prevent in the place of "reduce" should be discouraged. e.g., dispersal of seeds reduces spread of diseases but does not prevent it.

Answers

avoid / reduce overcrowding;

avoid / reduce competition for light/water/nutrients/ avoid competing with one another for the same resources:

allows plants to spread out to a wide / new area / colonising;

reducing soil depletion;

reduce spread of disease;

allow surviving in case of natural disaster / to prevent extinction;

promote outbreeding;

4 (a) (i) Few candidates attempted the question.

Answers

A – IGNORE (if error is corrected, then this arrow should point towards the heart)

B – arrow pointing towards the liver:

C – arrow pointing towards the heart;

(ii) All candidates could score at least one mark. It seems the hepatic portal vein is still a challenge to identify. Those who tried it could not spell it correctly.

Answers

A – IGNORE (but if the error is corrected then this blood vessel will be pulmonary vein)

B - hepatic portal vein

C - vena cava

(b) Candidates could not score all marks because they could not link the capillary to transport of blood.

Answers

characteristic	blood vessel				
	pulmonary artery	vena cava	capillary		
thick, elastic wall	✓	×	*		
valves present	✓	✓	*		
transports deoxygenated blood	✓	✓	✓		
tissue fluid passes through wall	×	×	✓		

(c) Candidates did not understand the question very well.

They just provided the likely causes of heart attack, as answers (stress, smoking, alcohol etc.)

Those who attempted the question correctly could not score all marks because they did not refer to coronary arteries or heart muscles when describing how coronary heart disease may lead to a heart attack.

Answers

build up cholesterol

Clot/blockage forms in coronary artery;

(coronary) artery becomes narrow;

Reduction in/less/no blood flow to the heart/cardiac muscles;

(Heart) muscles not receiving enough/no/lack of oxygen/oxygen-rich blood/glucose;

Lack of energy for (heart) muscles;

Heart stops working / contracting / pumping blood;

5 (a) Most candidates scored at least three marks here.

They could not identify process D as feeding and wrote nutrition.

Answers

A -Combustion

B -Photosynthesis

C -Respiration

D -Feeding

(b) Word equation for aerobic respiration is known to most candidates. The equation was greatly confused with that of photosynthesis. There were still those candidates who wrote the chemical equation in place of a word equation.

Answers

glucose + oxygen — carbon dioxide + water + (energy/ATP);

(c) The effects of burning fossil fuels on the environment is known to most candidates but very few could successfully link it to the carbon cycle. Some candidates could explain that burning fossil fuels add a lot, too much CO₂ in the atmosphere instead of using the word increase, rise, higher, which shows a change in the CO₂ level when fossil fuels are burned.

Answers

Increases temperature / reduces rate of heat loss / global warming / increases heat trapping/increased greenhouse - effect;

Carbon / carbon dioxide is released into the atmosphere faster than it can be removed/ carbon / carbon dioxide accumulates in the atmosphere;

Increases the concentration of carbon / carbon dioxide in the atmosphere;

Increase of photosynthesis;

6 (a) (i) Calculation was well done. The answer of 291 infants was not correctly written, as candidates rather wrote the number obtained from their calculations, which was not penalised. Candidates need to be trained how to handle fractions when the answer involves humans or animals which has to be whole.

Answers

90.1/100 × 322;

291 infants:

(ii) The answer was correctly obtained from the table

Answer

Genital and urinary infections;

(iii) Candidates know that the mother produces the antibodies in the milk but could not explain how these reach the baby.

They failed to state that breast milk contains antibodies. Those who attempted it used words like antibodies killing pathogens, defend pathogens etc.

Answers

Breast milk contains antibodies;

(antibodies) provides passive immunity;

Antibodies/immune systems are able to fight/protect against the diseases/pathogens;

(b) (i) Syllabus definition correctly provided by most candidates.

Answer

disease causing organism;

(ii) Some candidates attempted this question very well.

Some lost marks by writing ciliated cells and confusing them with mechanical barriers of contraceptives such as IUD, condoms.

Answers

Skin / scab from wound;

mucous membranes / mucus / cilia / respiratory track (system);

tears / conjunctiva;

nose hairs / respiratory track (system);

respiratory track;

(c) Most candidates could not differentiate between artificial and natural immunity.

Many referred to antibodies passed on through breast milk and the placenta.

The formation of memory cells from the plasma cells did not come out.

Only a few candidates could score two or three marks in this question.

Answers

Exposure to pathogen;

(antigen) triggers antibody production;

by lymphocytes;

memory cells (are produced);

rapid response to reinfection / release antibodies very quickly / immediately;

prevention of spread from person to person e.g., no host for pathogen;

7 (a) Candidates fail to differentiate between phenotype and genotype and this led to them losing marks in (i), (ii)and (iii).

Answers

- (i) black (fur);
- (ii) BB;
- (iii) Bb;
- (b) (i) Candidates just gave 3:1 (phenotypic ratio), the genotypic ratio is not familiar to most candidates.

Answer

1:2:1;

(ii) Well answered because they were guided by the picture.

Answer

3:1; / 3 black : 1 white

(c) (i) The differences between DNA and genes are not known by most candidates. However, many of them attempted the question successfully.

Answei

A change in the base sequence of DNA;

(ii) Candidates could not realise that the disorder eliminate the growth of hair which means no hair that results in no insulation.

Answers

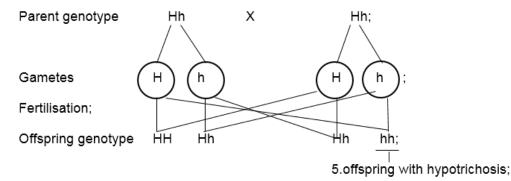
No fur / hair;

no insulation / cannot retain heat / to keep heat within body;

(iii) Most candidates failed to give the correct layout of the genetic diagram and to correctly label it. The majority of the candidates confused parental genotype with phenotype, could not encircle the gametes or wrote the genotypes with characteristics being far away from each other.

Some candidates could not draw fertilisation crosses from the gametes but rather came from the genotype. Some candidates referred to the condition as mutant gene and misspelled terms such as fertiliser instead of fertilisation.

Answers



When a Punnett square is used, labels should still be indicated and gametes encircled.

Suggestions to teachers:

- Emphasise that in the binomial system, an organism is given one scientific name made up of two parts/words.
- Definition of terms should be emphasised even if the term is not defined in the syllabus.
- Use a wide variety of examples when teaching conservation rather than using only wild animals e.g., rhinoceros
- Correct spelling and correct use of scientific terms should be emphasised during teaching and learning. Incorrect
 spelling of scientific terms should strongly be penalised at school level to train the candidates on the importance
 of the correct spelling.
- Teachers are encouraged to ensure that learners master the correct ways of drawing genetic diagrams.
- Teachers should use different strategies to make candidates understand the differences between blood vessels.
- Learners should be provided with the following information from the syllabus (Pages 38 44).
- Glossary of terms
 - Annexe B (guidelines for presentation of data)
 - Annexe C (conventions e.g signs, symbols, terminology and nomenclature)
- In this section there is information on genetics and the format of the genetic diagram.

6116 Paper 3

General comments

Although there were a significant number of candidates who failed to attempt all parts of all questions, this did not appear to be linked to insufficient time to complete the paper, but rather to candidates who seemed inadequately prepared for the demands of the questions. There were candidates who showed very limited knowledge and understanding of some topics from the syllabus and there was virtually no evidence that there were candidates who did not find the paper demanding in at least some of its aspects. Responses to various sections of questions revealed again this year certain misconceptions and misunderstandings. There was evidence in a number of places that candidates had not read the questions carefully or thoroughly enough and, thus, their responses were inadequate or off the point. Candidates should be made aware of the need to read the questions carefully and to take note of the demands of each question.

Comments on specific questions

1 (a) (i) Candidates had to draw the head of the insect.

Candidates are advised to use an HB pencil for drawings and to erase all incorrect lines thoroughly with a good rubber. The standard of the drawing skills was not as high as expected.

Drawing: Many candidates managed to make a reasonably accurate biological drawing of the insect head. The lines were generally good with a minimum of shading. Unfortunately, it was the proportion where many candidates experienced difficulties. Many candidates included features which were absent in the printed diagram such as two small eyes next to the real eyes. Many of the drawings showed the whole animal and some drawings were rotated by 90°.

Labelling: Antennae and compound eyes were the labels given, although the spelling of antenna was a big problem. Many drawings were unlabelled and sometimes the candidates labelled the printed diagram and not their own drawing.

Answer

S - larger and in proportion;

O - clear outline;

D - detail (antennae, eyes, shaded part underneath antennae)

Label – (a pair of) antennae/compound eyes;

(ii) The measuring of the length of the thorax and the length of the abdomen did not seem to be a problem but candidates should be aware that they are expected to indicate the units.

The calculation of the ratio seemed to be a problem. Candidates should remember that it is important that the ratio should be simplified to the smallest whole number possible. Many candidates used units in their ratios.

Answer

(iii) Candidates had to measure the whole of Fig. 1.1 to calculate the magnification of the photograph of the insect in Fig. 1.1. Again units were omitted and the actual length of the insect was not taken into account.

Many found calculating the magnification a challenge. The most frequent error was to turn the division calculation upside-down. The majority of candidates gave too many decimal places in their answers. A reasonable level of accuracy would have been to 1 decimal place. Surprisingly, even those who had performed the calculation correctly, used units in their answer and thus lost the mark. Writing an answer such as 'x3.7cm' caused the Examiners not to award the mark.

```
Correct formula: size of photograph/image/actual size
```

48-60mm ÷ 1.3;

magnification correct with x or times (accept magnifications shown below).;

```
48 ÷ 13 = X 3.69/3.7

49 ÷ 13 = X 3.77/3.8

50 ÷ 13 = X 3.85/3.9

51 ÷ 13 = X 3.92/3.9

52 ÷ 13 = X 4/4.0

53 ÷ 13 = X 4.08/4.1

54 ÷ 13 = X 4.15/4.2

55 ÷ 13 = X 4.23/4.2

56 ÷ 13 = X 4.31/4.3

57 ÷ 13 = X 4.38/4.4

58 ÷ 13 = X 4.46/4.5

59 ÷ 13 = X 4.54/4.5

60 ÷ 13 = X 4.62/4.6
```

(b) This question revealed how little knowledge or understanding candidates had about the external features of groups named in the syllabus, as they were unable to identify a feature of arthropods which help prevent water loss from the insect body. The spelling of 'exoskeleton' was disastrous.

Answer

exoskeleton:

2 (a) (i) The most common mistake made was that candidates gave the definition of diffusion instead of making it relevant to the question.

Answer

there was a movement of (ammonia) particles/gas + from a higher to a lower concentration; diffusion;

(b) The drawing of the line graph was a very challenging question.

The standard of drawing of the graph was, in many cases, poor. Candidates need to be thoroughly prepared in the art of drawing graphs - i.e. using sharp pencils (many used pens or thick pencil, with resulting problems when they tried to erase writing, points or lines), small neat crosses or ringed dots for plots (so that they can be clearly seen), joining of the plots with a neat line drawn with a ruler. The scale and orientation of the axes also proved to be a problem. Candidates should be reminded that the independent variable should go on the x-axis while the dependent variable should be plotted on the y - axis. A suitable scale should be chosen, one that allows easy plotting of the points and uses as much of the graph paper as is practically possible. Candidates should not ignore results simply because they do not fit on to the graph paper. If two lines are being drawn on the same graph, they should be identified using a key. It was pleasing to note that most candidates made at least some attempt to label the axes. Axes should be labelled both with the parameter and the units used. A very common error noted was the extrapolation of the line for the graph beyond the plotted points. A few candidates plotted a histogram or bar graph.

Answer

A – axes correctly labelled + correct units;

S - correct scale;

P – points plotted correctly;

L - lines straight and through points;

K – key:

(c) Most candidates could describe the results shown by the graph but it was worrying that they could not express themselves thoroughly.

Answer

faster/quicker colour change with higher concentration/ORA;

(d) This question was poorly answered by the majority of the candidates. It seems to be a very challenging question. Many candidates knew how to find rate by dividing distance by time but could not manage to find the correct distance as well as time.

The correct distance is 20 cm. (from 4 – 24 cm). The correct time is 17 seconds (20-3)

20 ÷ 17;

= 1.176/ 1.18:

(a) (i) Candidates did not read the question carefully and were confused by the word 'bubbled'. They wrote down reasons why there are bubbles formed in the solution instead of saying why air was let into the solution. It was evident that candidates had no clue of what the investigation was all about.

Answer

oxygen;

energy/respiration;

active uptake:

(ii) The majority of the candidates succeeded in identifying that the black paper prevents light from entering the flask but went on to say to reach the plant instead of the roots and were thus penalized.

Answer

no light/dark;

(roots) no photosynthesis;

To prevent growth of water plants/ algae;

(b) (i) In most cases, the identification of plant B was the only correct answer given by candidates in question 3.

Although the correct plant was identified, many candidates could not give reasons for their choice. Few candidates referred to plant A, although they identified plant B. The use of comparative words were lacking when showing the difference between the two plants.

Answer

plant: B:

reason: stunted growth/poor growth/ less growth/comparison with parts of plant A/AW; (lower) leaves yellow/(upper) leaves pale green/chlorosis;

(ii) Mostly well answered.

Answer

repeat the experiment / use more plants;

(iii) The majority of the candidates succeeded in answering this question.

Answer

temperature;

light;

carbon dioxide;

humidity;

volume of solution and distilled water;

- 4 This question was poorly answered. It appears that the majority of the candidates was not introduced to this investigation and thus could not answer these questions properly.
 - (a) The most frequent error made was that potassium hydroxide absorbs carbon dioxide from the plant instead of from the air in the bell jar.

Answer

to absorb carbon dioxide;

(b) The spelling of the word 'destarch' was a big problem. Many candidates wrote 'discharge'

Answer

to destarch the plants/remove starch from plant;

(c) It was disappointing to see that only a few candidates could explain the need or a control in an experiment.

Answer

minimise the effect of factors other than the one being tested/ it is how we know an experiment is testing what it claims to be testing;

(d) Most candidates misunderstood this question.

perform starch test with leaves + from both plants; using iodine solution;

(e) The normal procedure after an experiment is the results obtained, explanation of results and then the conclusion drawn. The previous question was based on how to test the two leaves for starch and this part of the question was based on this test. Many candidates did not succeed in correctly putting the results and explanation of the results in the correct place. However, the majority of the candidates correctly mentioned that carbon dioxide is needed for photosynthesis.

Answer

Result:

leaves of C will turn blue-black; leaves of D will turn light brown;

Explanation:

- C- carbon dioxide not withdrawn + photosynthesis took place/starch present;
- D- carbon dioxide absorbed by potassium hydroxide + no photosynthesis/ no starch;

Conclusion:

Carbon dioxide is needed (to produce starch and therefore) for photosynthesis

BUILDING STUDIES

6186 Paper 1

GENERAL COMMENTS

Building Studies is one of the more loved vocational subjects in the schools, but due to lack of facilities, only a few schools can offer it. The candidates entered for this subject really tried to improve the standard and quality of work. Teachers and candidates knew what to expect this year because of the reports of previous years and were better prepared for this examination. The syllabus was well developed by the NIED in collaboration with CIA and was accepted by both institutions. All this was done to upgrade the level of Education in Namibia. Therefore, the two institutions with their teams should be applauded for the exceptional work done to improve the living standards of the Namibian Child.

Thanks, should also go to other role players like the entire Ministry of Education, Regional Offices, Schools, Communities and of course the Candidates who wrote this examination.

Very good responses were received from the centres regarding the quality and standard of the question paper. It could be well interpreted regarding the style, language and graphics.

From the responses of the candidates on the questions, there were no problems answering the questions, it was well interpreted. However, good responses were given for most questions and candidates could score good marks.

Evidence also shows that quite a few candidates did not have the knowledge to answer certain questions successfully and some did not attempt certain questions. By the spread of marks for this question paper, it looks acceptable, but there are some areas which need to improve.

Section A consisted of compulsory short questions across the syllabus. In most cases candidates scored good marks, but in some cases improvement is needed. This can only be done with more training to the teachers.

This year we had 67 candidates, an increase of 16 new entries which is an indication that the subject is growing.

COMMENTS ON SPECIFIC QUESTIONS

SECTION A

1 State the three basic pieces of essential protective clothes on a building site.

The candidates did very well in this question. They are aware of safety on a building site.

Possible answers include:

Hard hat, safety boots, masks, gloves, overall, goggles

 $(3 \times 1 = 3)$

2 What is the minimum requirement for a first aid box to contain on a Building site?

Most of the candidates scored good marks. A few candidates misinterpret the question and gave the answer to what to do in the case of an accident.

Possible answers include:

Plasters, bandages, ointment, disinfectant, splints, safety blankets, painkillers ,qloves, safety pin; scissors (Any other correct answers)

 $(4 \times 1 = 4)$

3 Identify the tools in Fig. 1 and state one use for each.





Most of the candidates scored full marks in this question.

The answer:

A Trowel – to apply mortar to lay bricks (1 + 1 = 2)

B Bolster - to crack/break into surfaces of bricks, blocks etc.

(1 + 1 = 2)

4 Fig. 2 shows a certain construction labelled with X.

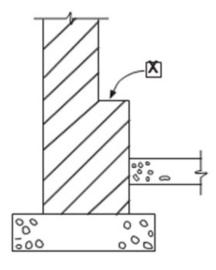


Fig. 2

Name the construction at X and its purpose.

Only one or two candidates could give the correct answer, which means they are not conversant with this type of construction.

The correct answer:

X: Offset - to support floor joists and roof timbers

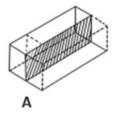
(1 + 1 = 2)

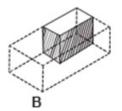
5. First class plastering is done in three layers on walls. Name them and the thickness of each.

Render coat, 10mm to 20 mm (cloud also exceed 20 mm) (1) Floating coat, 6mm (1)

Setting coat/finishing coat (1)

6. Fig. 3 shows bricks closers.





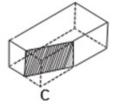


Fig. 3

Some of the candidates could not give the correct terms for these bricks, therefore scored low marks.

The correct answer:

A- Queen closer half(1)B- Queen closer quarter(1)C- King closer(1)

7. Define the following terms which have a general application to brickwork.

(brick sizes not a requirement)

Most of the candidates scored good marks, but the term 'Arris' was unknown to them.

The correct answer:

- a: Arris An edge of a brick (corner where 2 flat edges meet)
 b: Bed The lower surface of a brick when placed in position.
 (1)
- c: Header The end surface of a brick. (1)
- d: Stretcher The side (usually referred to as the 'edge') surface of a brick. (1)

8. (a) What is understood by the term 'jambs'

Only one candidate could give a fair answer to this question, while the rest could not score any marks.

The correct answer is:

Jambs - Are the vertical sides of openings which are formed in walls to receive doors, windows, fireplaces etc. (1)

(b) Name the three forms of jambs.

Only one or two candidates could score some marks here. Candidates are not conversant with this term.

The correct answer:

Square or plain jambs

Rebated or recessed jambs

Rebated and splayed jambs $(3 \times 1 = 3)$

Accept also: molded jambs

9. What is the main function of a foundation?

Most of the candidates scored good marks here.

The correct answer:

To distribute the weight to be carried over a sufficient area of bearing surface so as to prevent the subsoil from spreading and to avoid unequal settlement of the structure.

(max. 2)

10. Fig. 4 shows an arch.

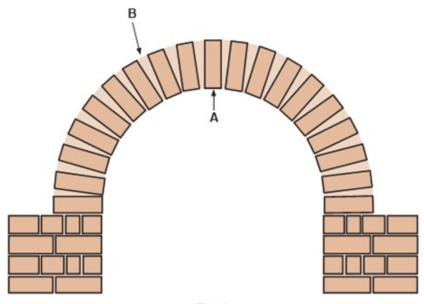


Fig. 4

Identify the parts A and B.

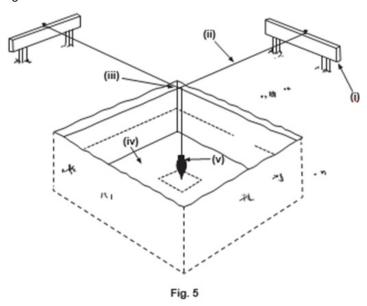
Only a few candidates scored maximum mark for this question. The answer:

A – Key
B – Extrados/ Outer segments (1)

[30]

SECTION B

11. Fig. 5 shows a sketch to set out a column.



(a) Label the parts marked (i) to (v)

Most of the candidates scored maximum marks here. The correct answer:

(i)	Profile	(1)
(ii)	Building line	(1)
(iii)	Lines cross at the centre of the foundation and column	(1)
(iv)	Concrete base	(1)
(v)	Plumb bob to locate centre	(1)

(b) Explain in steps how to set out the column

Answers of candidates vary from good to fair.

Possible answer:

L	L General explanation of the steps with some knowledge shown	
M Fair knowledge of steps to be applied in the explanation with some accuracy		4 – 6
Н	Excellent and accurate explanation to apply steps in the correct order	7 – 10

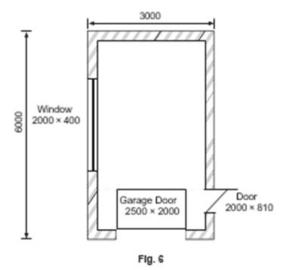
Marking criteria

- Locate the positions of the columns or piers on the working drawings.
- Measure the positions on the ground and place profiles to mark the centre of the columns or piers.
- Check that the lines are at right angles to the proposed wall positions.
- Run lines from the centre of the profiles in both directions to the opposite wall position or profile.
- Remove the profiles as the building work progresses.

12. Fig. 6 shows a ground plan of a single garage with one brick walls and a height of 2.7 m.

Calculate the number of brick required to build the garage.

- The size of a brick is 200 × 100 × 100
- · Show all your workings.



Only one candidate could score maximum marks here, while some scored a few marks and the rest could not score any or did not even attempt the question. Evidently it is the low level of candidate's mathematical skills. The correct answer:

Area of walls Perimeter x Height 18m x 2.7m 48.6m²	(1) (1) (1)	
Area of window opening Width x Height 2m x 0.4m 0.8m ²	(1) (1)	
Area of door opening Width x Height 2m x 0.81m 1.62m ²	(1) (1)	
Area of garage door opening Width x Height 2.5m x 2m 5m²	(1) (1)	
Brick area Area of walls - Area of openings 48.6m2 - 7,42m ² 41.18m ²	(1) (1) (1)	
Number of bricks required Brick area x Number of bricks p/m² 41.18m² x 100 bricks 4118 bricks required	(1) (1) (1) [1 !	5]

13. Draw to a scale 1:5 a part section through a concrete floor, showing the following:

screed 10 mm concrete slab 100 mm Backfill strip foundation one brick wall

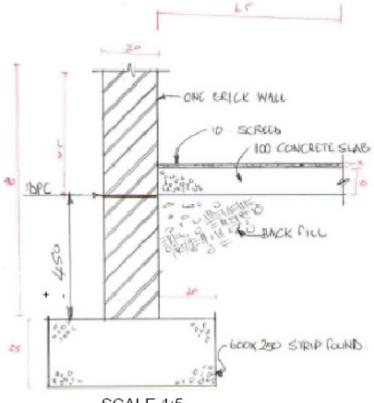
DPC

- Neatly label all the parts on your drawing in print write.
- · Do the necessary enhancement on your drawing.
- Indicate the height from the foundation to the concrete slab.
- Print write the scale 1:5 in the centre beneath your drawing.

Most of the candidates scored good to fair marks. The most common problem why they could not score maximum marks are

- They could not draw to the required scale
- · They did not apply the SANS could to their drawing
- · Accuracy is very poor
- Most of them do not know where the DPC should be placed.

The correct answer:



SCALE 1:5

-	Correct drawing shown	(1)
-	One brick wall (200mm) shown	(2)
-	Strip foundation (600x450) correctly shown	(2)
-	Concrete slab (100) correctly shown	(1)
-	Screed (10mm) Correctly shown	(1)
-	DPC correctly shown	(1)
-	Backfill shown	(1)
-	Hatching (1)	
-	Distance between foundation and slab shown	(1)
-	Labelling in print write	(2)
-	Correct scale used and shown	(2)

14 Draw to a scale 1:5 the end part of a pitch roof at 30° with an overhang of mm. Close the eave with 80 × 20 tongue and groove board.

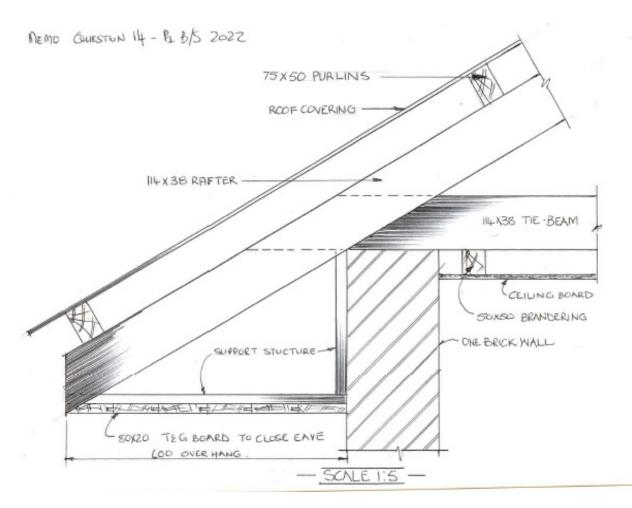
Show the following in your drawing:

- Roof covering
- Purlins 75 × 50
- Rafter 114 × 38
- Tie beam 114 × 38
- · One brick wall
- · Close eave
- Brandering 50 × 50
- · Ceiling board

Label the parts on your drawing in print write.

This question was poorly answered by all candidates. Evidently this part of the syllabus was not covered by most of the centres.

- · They draw a entire roof structure which was not required
- · The scale was not applied
- The SANS code was not applied
- They did not know what an overhang is
- They did not know what an 'eave' was
- Most of them did not know the terms: brandering, purlins and its positions in the construction.



 - Correct overhang shown
 (1)

 - Purlins (75x50) shown
 (1)

 - Rafter (114x38) shown
 (1)

 - Tie-beam (114x38) shown
 (1)

 - One brick wall (200) shown
 (1)

 - Brandering (50x50) shown
 (1)

-	Ceiling board shown	(1)	
-	Correct overhang at 600mm shown	(1)	
-	Support structure for eave shown	(1)	
-	T and G boards to close the eave shown	(1)	
-	Haching (1)		
-	Labelling of drawing in print write	(2)	
-	Correct scale used and shown	(2)	[15]

15. Fig. 7 shows an overview of the discharge of waste from a house to a public sewer.

Study Fig. 7 and label the parts \boldsymbol{A} to \boldsymbol{J}

This question was answered fairly well by most of the candidates and scored good marks.

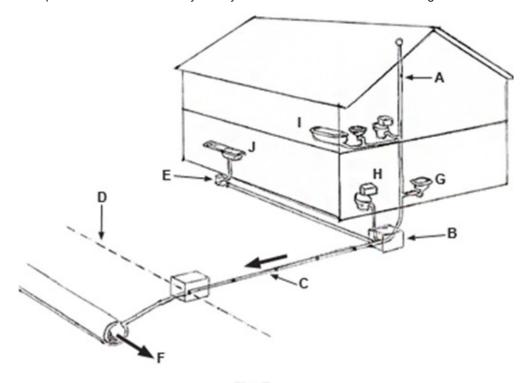


Fig. 7

A – Soil vent pipe	(1)	
B – Inspection chamber	(1)	
C – Soil pipe/ Sewer (main sewer)	(1)	
D – Boundary to property	(1)	
E – Waste discharge to gully	(1)	
F – Municipal sewer	(1)	
G – Basin	(1)	
H – WC	(1)	
l – Bath	(1)	
J – Sink	(1)	
	[10]	ĺ

NSSCO Examiners Report 2022

6186 Paper 2

General Comments:

2022 was a great year, especially for the candidates who wrote this practical examination. Evidence have shown that the Namibian Child is growing fast, because of the work submitted and the outcome. Very applaudable, thank you.

Thanks, should also go to other role players like the entire Ministry of Education, Regional Offices, Schools, Communities and of course the Candidates who wrote this examination.

According to the work assessed, one could see that the candidates tried their best to be successful in this examination with the support of their teachers and their parents.

Very good responses were received from the centres regarding the quality and standard of the question paper. It could be well interpreted regarding the style, language and graphics.

From the responses of the candidates on the questions, there were no problems answering the questions. However, good responses were given for certain questions and candidates could score good marks.

Evidence also show that quite a few candidates did not show the skills to answer the practical part as expected. Finishing skills is very important.

It is our expectation that in 2023 there will be a further increase in the number of candidates entering to do this subject. For 2021 there were 50 candidates, in 2022 there were 67 candidates.

Evidently the candidates performed well overall. One can even be of the opinion that candidates love practical (hand-on) assignments.

Part A

You are required to build a project of a wall to the given specification.

Fig. 1 shows a plan view of the wall to be built in Flemish Bond.

This question was answered well as expected and the candidates scored good marks.

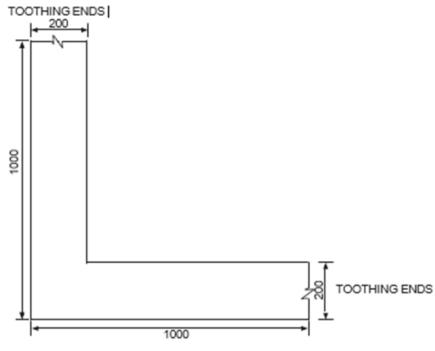


Fig. 1

- Building pegs
- Builders square/try square/steel square
- Builders line/string
- Gauge rod
- Spirit level
- Tape measure
- Markers/chalk
- Straight edge

[5]

Part B. (Practical Production)

Build the following project using the materials provided and the correct tools needed. Finishes required on this project are as follows: --

- weather struck joints
- 15 mm bed joints
- five courses high
- toothing ends on both sides, one brick (200mm) thick and 1000 mm long to both sides.
- size of a super brick, 200x100x100

Fig. 2 shows an isometric view of the wall in Flemish Bond to be build.

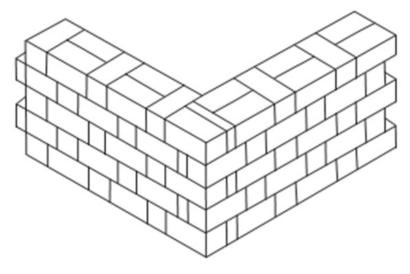


Fig. 2

In this examination the candidates did very well and overall scored good marks.

Comments per topic

1 Preparation of work pieces

Most of the candidates scored maximum marks.

2 Interpretation of drawings/specifications

Only a few candidates found it difficult, because they were not used to Flemish bond which was required.

3 Safe handling of tool and equipment

Most of the candidates scored good marks in this criteria.

4 Proper use of tools and equipment

According to photographic evidence, most of the candidates used these items correctly and therefore scored good marks.

5 Safety precautions

Most of the candidates scored good marks, because photographic evidence shows that safety rules were strictly applied.

6 Accuracy and quality of work/product

According to photographic evidence, most of the candidates scored good marks and some less marks. This was due to the following:

- Finishing
- Accuracy
- · Poor workmanship
- Time given
- Insufficient tools
- Heat (at some centres especially in the north of the country the heat had a negative effect on candidates, because the practical was not done under roof, but outside in the sun).

[40]

Practical Assessment Criteria for Part B

Assessment objectives	Level of Response	Mark Range	Max. Marks
1. Planning	For each tool needed 1 mark		5
2. interpretation of data	Limited understanding and inaccurate result of the item made	0-1	
	Partial understanding of the specifications given but not producing an accurate item.	2-3	5
	Excellent understanding of the specifications given and producing an accurate item	4-5	
practical skills Marking out	Poor marking out skills, not using the correct tools.	0-1	
	Moderate marking out skills, using the right tools incorrectly.	2-3	5
	Excellent marking out skills, using tools correctly	4-5	
Practical skills Safe working	Not applying the safety measures using tools, resulting in an injuries or possible injury	0-1	
NB: Poor and unsafe practice displayed by the candidate should result in the	Satisfactory application of some safety rules, but still may be at risk of injury.	2-3	5
assessment being stopped	Applying all safety rules and works without risk	4-5	
Practical skills correct used of tools	Total lack or poor use of tools	0-1	
OI tools	Satisfactory use of tools	2-3	5
	Excellent use of tools	4-5	
6. Practical skills	Bond is not according to the specification given	0-3	
	Bonding is correct according to plan Bond well maintained0	4-6	10
		7-10	
7. practical skills correctness	Project not plumb, align and level	0-1	
	Project is correct according to plan and few tolerance	2-3	5
	Project well-built and everything proportional	4-5	
8. Practical skills neatness	The length and height is incorrect, surface are neat and project has an overall poor appearance	0-1	
	Project might be incorrect/ have wrong dimensions but the appearance and surface are fair	2-3	5
	The project is well built, joints well finishes and plaster	4-5	

Write short evaluation of the project that you have built.

[5]

In this part most of the candidates scored good marks, only a few scored in the lower band

Evaluation	Only a general appraisal is done for e.g. single words such as strong, neat, even, looking nice, works well, wall is standing.	0 - 1
	Specific evaluation done referring to some different elements for e.g. words and at least one statement such as, mortar gaps are the same width in order to look neat. Some justification on neatness. A description of a candidate's performance (max 2 marks)	2 - 3
	Evaluation refers to most work done as well as general reflections. For e.g. statements highlighting the positive and negative points with reasoning. Justifications on improvements to be done.	4 - 5

[50]

6186 Paper 3

GENERAL COMMENTS

Building studies is one of the technical subjects implemented in 2019. This year it was the third year it was examined against the syllabus.

The subject was implemented to compliment and ease the economy of the country, but not only that, but to develop the learners in critical thinking and problem solving.

If so, decided the doors are open for such learners to proceed their studies on tertiary level, or specialise at a Vocational Training Centre for a specific trade wished to do.

This envisage the platform for entrepreneurship, self-sustainability and job creation, which will be a landmark of expertise, technicians and artisans, we can even talk about technologist.

This curriculum was developed to train and enhance the knowledge and skills of the learners to achieve the highest level of TVET in the country.

Saying this, there are not only the learners or the MOE to path the way for our future leaders, but the most important stakeholders are the parents, then the line ministries, the private sector and the International Organisations (NGO's).

In this curriculum the National Training Authority (NTA) plays a leading role to the success of this curriculum.

Come to the grass root level, are our principals, HOD's and the teachers at school, resort directly under the SEO at their respective Regional Offices. The DNEA is the examining body and see to it that assessment is done as required.

At this stage it is imperative to thank all centres for the work submitted. It was not an easy task, but since the regulations regarding Covid19 was entirely eased in the country, the schools could do their work face-to-face and have more control and greater success could now be achieved. It is therefore applaudable that all work was submitted on the due date given by the DNEA.

Since this is the third year of assessment of this curriculum, everything (logistics) went better than the previous year, but there is still space for improvement, especially the handling of USB',.

From the work submitted, it is evident that training is still needed by teachers, teaching this subject. It is very important to understand and implement the syllabus as well as the assessment rubric by teachers and candidates. It is also equally important that the candidates are guided to understand, interpret, and implement what was taught by the teacher.

In this examination (coursework), it is evident that candidates and teachers tried their best to improve the standard of work, because of the simple reason, more time was available this year to complete a decent folder and a product. It is evident that the standard of work improved in comparison with the previous year, but there is still a great space for improvement. Congratulations to all the centres.

COMMENTS ON SPECIFIC HEADINGS-ASSESSMENT CRITERIA

1. GENERATION AND EXPLORATION OF IDEAS.

Some centres still do an analysis, brief, research and specifications, which is not necessary, because all this was given in the scenario. The candidates could start right with the EXPLORATION of IDEAS. The ideas should be done taking the specifications that was given into account, but it is equally important that candidates could browse through the internet to give them a picture of what a is on the market. In this way candidates could have an open mind to develop their own ideas.

Some centres took items from the internet and stated it as their own ideas which is very wrong, that is plagiarism. Candidates from this centre then only have one idea which is stated to be the chosen solution. This resulted into a narrow-minded idea on a single concept of the product.

In most cases the ideas were not evaluated, notated or enhanced with no finer detail to realize a product from the information given. In other words, it was not on standards as was required. Most of the candidates failed to score maximum.

Therefore, it is imperative that more training is still needed in the regions for teachers to understand what is required in this topic.

2. DEVELOPMENT OF PROPOSED SOLUTION

It is to be understood what a DEVELOPMENT of a product means. The development is an accurate, precise and detailed plan of the product to be made. Included are detailed sketches, formal drawings where each part is shown with the joining method and how it will be assembled. Descriptions, explanations, notations, dimensioning and enhancing is very important. Most of the candidates did not comply with this requirement. Therefore, maximum marks could not be awarded. A product could not be realised if the development is not correctly done, and of course in very fine detail. It is also very important that candidates apply the SANS (South African National Standards) code throughout their work.

A development does not consist of one sketch, but multiple sketches, notated, evaluated, detailed and enhanced. This is important if the candidates want to score maximum marks.

3. PLANNING FOR PRODUCTION.

In this section the candidates scored good marks. It was a relief to realise that the syllabus is correct and measurable, it is as realised, that interpretation is the problem. This means that knowledge lacked, but with the training mentioned, maximum marks can be achieved.

4. PRODUCT REALISATION

This area needs a little of attention. Overall candidates did very well in this section, evidence has shown that applying the skills and knowledge was not a problem. This is very important, otherwise a good and an appealing product cannot be realised.

Most of the products were on standard and completed according to photographic evidence, but lacked finishing skills. Therefore, it is important that candidates know, what is expected of them.

In most cases evidence was forwarded of processes, while building the project, which is very important to see, because this can influence a candidate's mark.

It must be mentioned, that in the previous year (2021) candidates of one centre build their product as real-life project at their residences and all the evidence were submitted. Still very applaudable.

5. TESTING AND EVALUATION

Testing and evaluation are done against the specifications. Most of this can only be shown by photographic evidence, with notes and explanations for suggesting improvements to the product.

Evaluation is not a general appraisal, but a concise and systematic approach to the functionality, ergonomics, and aesthetics of the product, which most of the candidates did not take into account.

CONCLUSION

With this report it is important that all stakeholder do play its part to make this curriculum a successful one to uplift and enhance our learners and communities in all areas which can boost the economy and make Namibia proud.

BUSINESS STUDIES

6144 Paper 1

1. General comments

There was an improvement in learners' work from 2021 examination. The learners' knowledge answers have improved in (a) (i) and (ii) and (b). Many learners scored marks here.

The paper was to moderate but some learners did not cope wit the D-assessment questions. Teachers, please pay more attention to the explanation on how to answer these D-assessment questions. Use the grid with the explanation, 2K + 2 An + 2 Ap + 2 Ev. Give learners extra questions to practise the answering.

In an answer there must be knowledge: no knowledge no marks.

Analysis and application must form part of the knowledge part of the answer.

With evaluation the learner must make a choice and then follow by the evaluation. No choice no evaluation marks. Choice = 1 mark for evaluation.

Application in the guestions is a big problem. Learners do not apply and can loose up to 20 marks in a paper.

Teachers do not teach specific topics in the syllabus either because information on the topic is not available in the textbook or teacher did not finish off the syllabus in time.

Learners answered government related topics very poorly, not linking the government intervention to the situation in the question paper.

Big improvement in the calculating of the learners.

2. COMMENTS ON SPECIFIC QUESTIONS

1 (a) (i) Fairly well answered by the learners. Some learners refer to the type of business form, while the case study supplies a hint for learners. "It services", "itself".

Answer

Knowledge (2 x 1)

Clear understanding. (2)

Tertiary sector/service business (k) provides a service (k) to consumers and other businesses. (k)

Some understanding (1)

(ii) Well answered by the learners. Many learners scored full marks.

Answer

Knowledge (2 x 1)

Clear understanding. (2)

Owners

Workers

Managers

Customers

Government

Community/society

Suppliers

Any two

Some understanding (1)

(b) Fairly well answered. Learners identified Private Limited Company; again the clue was in the paper - (Pty) Ltd. The second mark is for any characteristics of a private limited company identified.

Answer

Knowledge (2 x 1)

Clear understanding. (2)

Private limited company (k)

Form of ownership started by 1 - 50 private individuals. (k)

Name end with (Pty) Ltd. (k)

Shares only sold to family and friends (k)

Some understanding (1)

(c) Well answered by the learners. Analyse two ways, the two indicated that the examiner needs two knowledge answers and from there the analysis and application must follow.

Answer

Knowledge (2 x 1)

Award up two marks for how business respond to needs of community.

Application (2 x 1)

Award one mark for each relevant reference made in context.

Analyses (2 x 1)

Award one mark for each explanation of how a business responds.

Possible answer

Provide goods and services (k) to satisfy the basic needs of a community. (an)

Businesses often invest in research and technology. (k) BC Services upgraded its services to keep track with changes in economy (an) and enable them to adapt to the needs of the changing consumer demand. (an)

Through their operations businesses create and provide employment opportunities for community members, (k) someone to do copy making, (ap) thereby, helping to increase the income of the community. (an) Businesses in the community also help with the economic development of the area in which they operate. (k) They may attract further investment to the community (an) which results in more job opportunities. (an) Businesses pay tax to government. (k) This enables the government to provide the community with goods and services (an) such as water, electricity and education. (an)

Plough back into the **community by providing sponsorships**, **bursaries** (k) - good reputation for **business**. (an)

Application

Copy making, deliveries of copies, print, fax, e-mail, bookbinding, files, glue.

(d) Poorly answered by learners. A very few learners scored 4 and more marks. Most learners scored no marks for evaluation. The learners show a lack of knowledge of this specific topic.

Answer

Knowledge (2 x 1)

Award one mark for each relevant way of how government protects capital providers.

Application (2 x 1)

Award one mark for each reference to BC Services (Pty) Ltd.

Analysis (2 x 1)

Award one mark for each explanation of how government protects capital providers.

Evaluation (2 x 1)

Award two marks for relevant evaluation on how government protects owners.

Possible answers

Government sets laws and rules (k) which requires the owners of BC Services (ap) to provide enough security (an) which is retained if the borrower defaults on repaying a loan, (an) thus, the lender (the bank) has first call on money raised from the secured assets of BC Services (an) like copy machines used. (ap) Banks/financial institutions that lend money expect businesses that borrow money to pay it back (k) with interest. (an)

The Companies Act requires incorporated businesses such as BC Services (Pty) Ltd to be registered at the Registrar of Companies. (k) This act further requires incorporated businesses to make their annual financial statements available to all interested parties (an).

Evaluation

Government must protect the capital providers (ev) to ensure that they will get their money back. Banks will participate actively in the financing of the business if they know their capital is protected. (ev)

Application

Shareholders/owners of BC Services, copy machines, fax machines...

2 (a) (i) Poorly answered. Learners did not read the question with understanding. "Public sector" most answered funds available for "Private sector."

Answer

Knowledge (2 x 1) Clear understanding. (2)

Bank of Namibia World Bank Development Bank of Namibia International Monetary Fund

Any two

Some understanding (1)

(ii) Fairly well answered but some learners did not know the term "internal" funds and wrote any type of funds.

Answer

Knowledge (2 x 1) Clear understanding. (2)

Retained profits. Selling of existing assets. Sale of stock. Owner's savings.

Any two

Some understanding (1)

(b) Fairly well answered, but learners did not know their definition and ended up with the wrong answer. Remembering definitions is knowledge.

Answer

Knowledge (2 x 1) Clear understanding. (2)

Cash is the money readily available (k) **OR** kept in the business for a short period (k) while **profit** is the difference between income and expenses (k) **OR** when income exceeds expenses. (k)

Some understanding (1)

(c) Poorly answered. Learners confused the question with the factors managers will consider before borrowing money, amount needed, size and status of business. These factors for managers are not in the specific objectives of the syllabus, only in one textbook.

Answer

Knowledge (2 x 1)

Award one mark for each factor identified.

Application (2 x 1)

Award one mark for reference to SF.

Analyses (2 x 1)

Award one mark for an explanation of each factor.

Possible answer

Consider the aspect of risk (k) not take unnecessary risks will refuse to give finance to SF's owners. (an) If the business meets requirement to pay back loan. (an)

Experience of the people/credibility in charge of the business (k) how convincing they are, (an) their track record as manager, (an) how well they run the business. (an)

Evaluate the financial statements of the business/consider future prospects (k) whether it reflects a positive image of not. (an)

Consider the general worthiness of the business/profitable. (k)

Consider the gearing ratio, (k) to high business not able to pay back new loan with interest. (an)

Will the loan be secured, (k) to ensure they receive their money back. (an)

Why is the loan needed, (k) to ensure they provide the business with correct type of finance (short, medium long-term). (an)

Application

Equipment, owners of SF, cash flow forecast.

(d) Answer

Knowledge (2 x 1)

Award one mark each for way of how government protect employees.

Application (2 x 1)

Award one mark for each relevant reference to context.

Analysis (2 x 1)

Award one mark for each relevant explanation.

Evaluation (2 x 1)

Award one mark for each relevant evaluation of how employees are protected by government.

Possible answers

Unfair labour practices

If an employee fails to do something which the managers of SF (ap) may not require the employee to do (k) thus taking steps against such employees. (an)

If an employee as a member of a trade union participates in activities of such trade union (k) and faces negative consequences of such activities (an) like subtraction of wages. (ap)

If an employee is pregnant (k) and is fired/suspended as a result. (an)

If no warnings are received about misconduct (k) and workers are dismissed (an) losing income. (ev)

If the employer refuses to bargain collectively (k) to benefit employees. (an)

If the employer refuses to provide a contract of employment (k) for employees to know what working conditions will be (an) and what they let themselves into before signing any document/contract (an) like wages received (ap) other extra benefits e.g. medical aid, (ap) working hours.

Evaluation

Good to protect employees (ev) business cannot exploit its workforce, (ev) but it can be expensive for business if it does not adhere to contracts. (ev)

Application

Managers of SF, wages, extra benefits e.g. medical aid, reference to working hours, working conditions, workforce of SF

3 (a) (i) Poorly answered. Was difficult for learners to define product. Learners may not use the word product in the definition to explain the term. One mark for the definition and the second for "to satisfy consumers' wants."

Answer

Knowledge (2 x 1)

Clear understanding. (2)

Product can be defined as anything that a business can offer/good/service to consumers (k) in order to satisfy their needs and wants. (k)

Some understanding (1)

(ii) Poorly answered.

Answer

Knowledge (2 x 1)

Clear understanding. (2)

Consumer goods. (k)

Producer goods/industrial goods. (k)

Some understanding (1)

(b) Learners described the production channels as in the case study but did not refer to the distribution channels. "A small portion of its output is sold directly to hotels."→ Producer to consumer. "Rest of output is sold through its own chain of bakeries." → Producer to retailer to consumer. Learner cannot just repeat from the case study and expect a mark.

Answer

Knowledge (2 x 1)

Clear understanding. (2)

Producer \rightarrow retailer \rightarrow consumer. (k)

Producer → consumer/direct channel. (k)

Some understanding (1)

(c) Fairly well answered. Learners came up with different methods of calculation and were still rewarded marks. Many learners only calculated cost price N\$14 or only mark-up of N\$7. The learners should have added them together N\$14 + N\$7 = N\$21 to obtained full marks. A huge improvement in calculations.

Answer

Knowledge (2 x 1)

Award one mark for each formula.

Application (2 x 1)

Calculation of cost plus pricing.

Analyses (2 x 1)

Answer to calculations.

Possible answers

Total cost

Output (k)

If formula is missing then award (k) on next step.

= 2 800

200 (ap)

= N\$14,00 cost price (an)

Mark-up

14 x 50

1 100 (ap)

= 7

OR

2 800 x 50

100

= N\$1 400

N\$1 400 ÷ 200

= N\$7

Cost price + % mark-up = selling price (k) If formula is missing then award (k) on next step.

= 7 + 14

= N\$21 for each pie (an)

(d) Well answered. Most learners could identify on the job and off the job training. Inducting training was not awarded marks. Most learners could obtain 4 or more marks. The only option considered was on the job training useful for semi and unskilled workers.

Answer

Knowledge (2 x 1)

Award one mark for each type of training.

Application (2 x 1)

Award two marks reference to Barney Buns.

Analysis (2 x 1)

Award one mark for each relevant explanation of training.

Evaluation (2 x 1)

Two marks for justified decision made about the appropriateness of training.

Possible answers

On the job training (k)

Where workers are trained by watching a more experienced worker doing the job (an)/preparing the muffins, (ap) mixing the dough for the muffins. (ap)

Individual tuition - better quality. (an)

May teach bad habits to new baker which can have negative influence on the outcome. (an)

Off the job training (k)

Workers attend a training workshop after hours (an) at a centre (ap) to gain a specific qualification. (ap) Employees learn a variety of skills/new ideas - make them more versatile. (an)

Not effective - as employee trained in artificial classroom not familiar with work environment. (an)

Evaluation

Production manager should use on the job training. (ev) An experienced worker can show them how it should be done. (ev) This is unskilled type of labour. (ev) No qualification is required (ev) for baking muffins. (ap)

Application

Workers of Barney Buns, dough, muffins, baking workers, production manager.

(a) (i) Poor to fairly answered. Many learners are not familiar with the characteristics of a co-operative. Maybe the business form "co-operative" is not well known by the learners. Teachers choose only sole trader, partnership, private limited company and public company for their tests and examination papers. Use different options in the school. In the syllabus topic 2.1 Analyse the appropriateness of each of these forms then learner must answer both forms. In the syllabus "evaluate the implications resulting from changing" the learner only supplies the change, not both.

Answer

Knowledge (2 x 1)

Award one mark for each relevant characteristic.

Membership is voluntary. (k)

Each member has one vote. (k)

Profits are shared equally amongst the members. (k)

All members help in the running of the business. (k)

Limited liability. (k)

Some understanding (1)

(ii) Few learners knew the barriers to international trade, therefore, poorly answered.

Answer

Knowledge (2 x 1)

Award one mark for each relevant objective.

Quotas (k)

Tariffs (k)

Exchange rate (k)

Anti-dumping laws (k)

(b) Fairly well answered. Some learners wrote negotiation and collective bargaining the way to avoid conflict, but the question was resolving conflict.

Answer

Knowledge (2 x 1)

Award one mark for each relevant way.

Mediation (k)

Conciliation (k)

Arbitration (k)

Some understanding (1)

(c) Two methods of transportation. Fairly well answered, almost all the learners scored marks. Railway and air fright were not accepted.

Answer

Knowledge (2 x 1)

Award one mark for each relevant transportation method.

Application (2 x 1)

Award two marks for each reference in context.

Analyses (2 x 1)

Award one mark for each explanation of transportation method.

Possible answers

Road haulage/truck/car (k)

The members of the co-operative (ap) may use trucks or vans (ap) through existing border post to distribute its vegetables and fruit in Angola. (ap) This is a very cheap way of transportation (an) and goods can reach Kalai fast. (an) On their doorstep. (an) Goods delivered at any time. (an)

River transport/boat (k)

It may use boats or canoes to transport the fruit and vegetables (ap) across the river. It can be a cheaper way of distributing its goods over the Kavango river. (an) Availability of the river. Slow way to transport goods. (an)

Application

Trucks, vans, vegetables, fruit, boats, canoes.

(d) Poorly answered. Learners did not link their knowledge to the situation in the case study. Learners showed a huge lack of knowledge in this question. It seems this specific objective in the syllabus was not covered with the learners.

Answer

Knowledge (2 x 1)

Award one mark for each strategy identified.

Application (2 x 1)

Award one mark for each relevant reference discussed in context.

Analysis (2 x 1)

Award one mark for each reference explanation.

Evaluation (2 x 1)

Award up to two marks for good judgment of each of the strategies to be used by the government.

Possible answers

Passing laws and regulation (k)

Make sure that this vegetable garden (ap) is not located in a sensitive area. (an)

Environmental policies by government/pollution/environment (k)

Prohibit the co-operative from dumping waste products from the garden (ap) into the river. (an)

Financial penalties/deforestation (k)

Government sells permits to businesses to prohibit deforestation, so more deforestation more fines. (an)

Evaluation

With these laws and policies, it will make the co-operative more environmentally friendly. (ev) The pollution permit will encourage businesses like Kaisois

Co-operative to produces its vegetable and fruit in less polluting ways. (ev) Prevent deforestation. (ev)

Application

Community of Kaisosi, garden, workers of the co-operative, gardening, vegetables, fruit, gardeners, spinach, sugarcane, maize, vegetable garden

(a) (i) Fairly well answered. Some learners referred to liquidity ratios, meaning they are not sure which ones are profitability and which ones liquidity ratios. Some mentioned stock turnover and solvency ratios. Indicate to your learners which ones are profitability/performance. Tell learners you want to perform/profitable 100% therefore formula x 100/1 a way for them to remember the difference.

Answer

Knowledge (2 x 1)

One mark for each performance ratio identified.

Return on capital employed (k) Gross profit margin (k) Net profit margin (k)

Some understanding (1)

(ii) Poorly answered. The learners are not familiar with the definition of unit cost. Many learners who made an attempt to answer the question referred to marginal cost. They received 1 mark for the definition and 1 mark for the formula total cost of production ÷ by total output.

Answer

Knowledge (2 x 1) Clear understanding

Unit cost refers to the amount of money charged/cost to produce one product e.g. dress, (k) this can be a total cost of production divided by total products. (k)

Some understanding (1)

(b) Well answered. Most learners referred to the elements of effective communication: sender, receiver and feedback to obtain full marks. "People talk to each other with understanding" is a type of answers that is not rewarded a mark.

Answer

Knowledge (2 x 1)

Clear understanding. (2)

Effective communication is when the information or message being sent by the sender is received by the receiver, (k) understood and acted upon as feedback is given. (k)

Some understanding (1)

(c) All the learners answered this question, but not all obtained good marks. If the learners use the definitions for internal/external communication they were rewarded. For analysis they referred who talks to whom and in context with Jose Designs. Some learners did not use definitions, but wrote internal communication inside the business and external communication outside the business, just a repetition of internal/external. No marks were awarded if they did not refer who communicate with whom.

Answer

Knowledge (2 x 1)

Award one mark for explaining external communication and one mark for explaining internal communication definitions.

Application (2 x 1)

Award one mark for each method discussed in context.

Analyses (2 x 1)

Award one mark for each relevant explanation for external and internal communication.

Possible answers

Internal communication

Is when the messages are sent between people working in the same organisation (k) for example when a manager for Jose Designs (ap) having a meeting to discuss issues with the designer or report sent from one manager to another. (an)

External communication

Is when messages are sent between one organisation and another organisation or outside individual (k) for example Jose Designer purchasing manager ordering material, buttons, thread (ap) from its suppliers (an) sending information to women. (an)

Application

Manager of Jose Designs, dress designer, dresses, purchasing manager, material, buttons, thread, zips, women.

(d) Fairly well answered. Learners could calculate the ratios by using the correct formula, (k) information (ap) and correct answer. (an) Most learners obtained 3 to 6 marks for calculations. Some learners did not x 100/1 and did not obtain these marks. Answer must be in % to be rewarded. Learners failed to obtain evaluation marks as they could not come up with reasons for 50% gross profit ratio and 23% net profit ration. No marks were awarded for only referencing higher/lower: they must refer to the answers. No mark if learner did not calculate the ratios.

Answer

Knowledge (2 x 1)

Award one mark for each correct ratio formula.

Application (2 x 1)

Award one mark for each ratio or data applied from the table.

Analysis (2 x 1)

Award one mark for each calculated correct answer.

Evaluation (2 x 1)

Award up to two marks for good judgement weighting up two of its performance ratios.

Possible answers

Gross profit margin percentage

Gross profit x 100

Sales revenue 1 (k)

= 150 000 x 100

300 000 1 (ap)

= 50% (an)

Net profit margin percentage

Net profit x 100

Sales revenue 1 (k)

= 70 000 x 100

300 000 1 (ap)

= 23.33% (an)

Evaluation

Jose Designs made a good gross profit of 50%. This might be possible due to a decrease of prices in the market or by finding cheaper suppliers but bear in mind this is before deducting other expenses. (ev) The value of net profit at 23,33%, which represents 26,77% difference of the gross profit. This may be due to more expenses incurred during the financial year. The manager was not very successful with the low net profit. (ev)

Assessment objective grid

All Questions	Topic	Syllabus	Total	Marks			
		reference	marks	Skills	Skills		
				Α	В	С	D
1 (a) (i)			2	2			
(ii)			2	2			
(b)			2	2			
(c)			6	2	2	2	
(d)			8	2	2	2	2
			20	10	4	4	2

3. POSITIVE SUGGESTIONS TO TEACHERS

D assessment objective questions: Use the grid to explain to learners how to answer it. $2 \times K$, $2 \times An$ (one each), $2 \times Ap$ and $2 \times Ev$. Give them extra questions to practise. D assessment objective questions, (d) in each question, is 40% of Paper 1.

Teach according to the syllabus NOT the textbook(s).

Use different forms of business organisations, not only the ones that the learners are familiar with.

1. GENERAL COMMENTS

In comparison with 2021 there was an improvement in answers of learners especially the following: learners' subject knowledge, calculation of different ratios and application used by some learners.

There are still some topics not covered by some centres which is a result of only teaching from the textbook and not according to the syllabus. Government related questions were not well answered.

Learners still misunderstood certain questions as they gave wrong answers.

2. COMMENTS ON INDIVIDUAL QUESTIONS

1 (a) Well answered. Most learners could identify two types of trade unions that may represent BTFs workers, but a few learners failed to explain it. Few learners confused craft union and industrial union. Instead of industrial union they wrote craft union. Some learners did not know the difference between the types of trade unions. Learners' answers should refer to general union and industrial union and what type of workers belong to these unions.

Answer

Knowledge (2 x 1)

Award one mark for each type of trade union identified.

Application (2 x 1)

Award one mark for each type relevant to BTF.

Analysis (2 x 2)

Award up to two marks for explanation of the type of trade union.

Possible answers (knowledge)

Industrial union

General union

Indicative response

Workers (ap) may be represented by general unions (k) which represents unskilled an semi-skilled workers (an) from a wide variety of trades and industries. (an)

Industrial union (k) represents all types of workers in a particular industry (an) regardless of their skill or type of work (an) e.g. representing seafood tin workers (ap) only.

Application

Factory workers, skilled/semi-skilled workers, sea food tins, fish factories.

(b) Poorly answered. Most learners did not understand the question to evaluate the implications for Billy of his decision to sell his business idea as a franchise. They compared the advantages and disadvantages of a sole trader with a franchisor. Most learners did not know that Billy is the franchisor and referred to him as a franchisee. They did not know the difference between a franchisee and franchisor. The majority of learners concluded (evaluation) without stating the positive and negative implication. Learners should only refer to the advantages and disadvantages of a franchisor and then make a decision.

Answer

Knowledge (2 x 2)

Award one mark for an advantage and one mark for a disadvantage to a franchisor.

Application (2 x 1)

Award one mark for each reference to BTF.

Analysis (2 x 1)

Award one mark for analysis of an advantage and one mark for analysis of a disadvantage.

Evaluation (4 x 1)

Award up to four marks for evaluative reasoning/judgement as to whether a franchise business is good to the franchisor or not.

Indicative Response

Advantages

The franchisee buys a licence from the franchisor to use the brand name (k) and earn income from it. (an)

Expansion of tin business is faster (k) no need to finance new outlets. (an)

The management of the outlets is responsibility of the outlets (k) which reduces responsibility of owner. (an) All products sold must be obtained from franchisor (k) and assure a set standard. (an)

Disadvantages

Poor management of one franchised outlet (k) could lead to a bad reputation of whole business. (an) The franchisee keeps profits of the outlet, (k) reduce the franchisor's profit.

Evaluation

Recommendation will depend on the analysis of the learner's choice which justifies whether a franchise business is good to the franchisor or not.

It is good for Billy to sell his business idea (ev) to expand his business (ev) and use less finance (ev) so it is not necessary to obtain a loan from a bank. (ev)

Application marks

BTF, franchisor, franchisee, layout of the factory, seafood, trading methods brand name, promotional logos.

2 (a) Most learners could identify the impact of technological change on BTFs workers, but could not explain the impact on the workers but more on the business. Many learners' answers were one-sided (positive/negative). It was expected from learners to concentrate on both sides and show impact on workers.

Answer

Knowledge (2 x 1)

Award one mark for an advantage and one mark for a disadvantage of technology change.

Application (2 x 1)

Award one mark for relevant reference to BTF.

Analysis (2 x 2)

Award up to two marks for each relevant explanation of an advantage and up to two marks for an explanation of a disadvantage of technological change on the workers.

Possible answers (knowledge)

Advantages

Workers receive training Increase in workers' productivity Greater job satisfaction

Disadvantages

Redundancy of workers Workers need training Fear of using new technology

Indicative response

Advantages

Workers receive training (k) on how to use factory machines, (ap) which increase skills (an) and also opens up career opportunities. (an)

Increase in workers' productivity, (k) producing seafood tins (ap) thus getting higher wages. (an)

Greater job satisfaction (k) for factory workers (ap) as routine and boring tasks are done by machines. (an)

Disadvantages

Fewer factory workers (ap) are often needed (k) as technology replaces workers (an) which may lead to job loss. (an)

Workers will need training. (k) Workers might be reluctant to learn new skills (an) to cope with new machinery. (ap)

Fear of using new technology (k) on how to operate tin factory machines (ap) could lead to a decrease in motivation. (an)

Application

Seafood tin machines, producing/more seafood tins, new machinery, factory workers.

(b) This question was poorly answered. Learners could not advise Billy whether he should use job production method or batch production method. The production method seems not to be well known. The majority of the learners could not give both sides of the method of production (advantages/disadvantages). Some learners could only define the two methods of production and could not make a decision which was batch production. Some learners confused batch production with flow production.

Answer

Knowledge (2 x 2)

Award one mark for each advantage and disadvantage of job production and one mark for each advantage and disadvantage of batch production.

Application (2 x 1)

Award up to two marks for relevant reference to BTF.

Analysis (2 x 1)

Award one mark for analysis of an advantage/disadvantage of job production and one mark for analysis of an advantage/disadvantage of batch production.

Evaluation (4 x 1)

Award up to four marks for a justified decision and recommendation as to whether it will be appropriate to change the production method.

Possible answers

Advantages of job production

Product meets the exact requirements of the customer.

Worker has more varied jobs.

More varied job increases employee motivation.

Disadvantages of job production

Skilled labour is often used.

Labour intensive.

Advantages of batch production

Flexible way of working.

Gives some variety to workers' jobs.

Production may not be affected by machinery breakdown.

Disadvantages of batch production

It can be expensive.

Warehouse space will be needed.

Machines must be reset between different batches.

Indicative response

Advantages of job production

Product meets the exact requirements of the customer (k) leading to customer satisfaction (an) and thus buying more seafood tins. (ap)

Workers have more varied jobs (k) increasing factory workers' (ap) motivation. (an)

Disadvantages of job production

Skilled labour is often used (k) they might demand to be paid more, increasing labour cost. (an)

It is often labour intensive, (k) therefore, more expensive. (an)

Advantages of batch production

Flexible way of working (k) as production can easily be changed from one type of fish (ap) to another. (an) Gives some variety to workers' jobs (k) leading to job satisfaction (an) as they produce a variety of seafood tins. (ap)

Breakdown of one machine (k) may not affect the production of seafood tins (ap) to a great extent. (an)

Disadvantages of batch production

Warehouse space will be needed (k) to store ingredients (an) used for producing tins. (ap)

Machines must be reset between different batches (k) which delays production (an) of tins. (ap)

Evaluation

Batch production will be the best for Billy to use.

Application

More seafood tins, factory workers, production of seafood tins, metal, labels for tins, glue.

3. (a) Fairly well answered. Many learners could only state the uses of a business plan but could not explain why it might be useful to BTF. Learners' answers should have referred to the following reasons: serves as a guiding tool to achieve objectives, helps Billy to get a loan. Many learners' answers failed to explain each reason/usefulness to BTF.

Answer

Knowledge (2 x 1)

Award one mark for each correct reason on why a business plan is useful.

Application (2 x 1)

Award one mark for each reason relevant to BTF.

Analysis (2 x 2)

Award up to two marks for explanation of each reason.

Relevant points may include: (knowledge)

Serves as a guiding tool/goals/objectives.

Help the owner to get a loan.

Convince investors to invest funds.

Help owner to review firm's progress.

Business idea is feasible.

Indicative response

Serves as a guiding tool (k) for the owner of BTF (ap) it helps the owner to plan ahead (an) to determine whether his creative idea is going to be profitable. (an)

Helps the owner to get a loan (k) it helps the owner to get financial assistance (an) when he needs funds to buy (an) equipment for his factory (ap) or to expand, as it convinces financiers that money is secured and can be repaid with interests. (an)

Help owner to review factory's progress, (k) helps Billy to evaluate the progress (an) of his factory (ap) and to see possible weak areas. (an)

Application

Owner of BTF, factory equipment/machinery, expand the factory, BTF, investors.

(b) Poorly answered. Most learners could not make a justified decision on which BTF must be used. The learners just identified and explained segments in the market which is not suitable for BTF. The recommended segments are: by income/price, by lifestyle and by usage of product/purpose. Learners have chosen wrong segments for the product and could not evaluate. Learners should identify and explain why a specific segment is most suitable to BTF.

Answer

Knowledge (2 x 2)

Award one mark for naming a method/or piece of knowledge about a method (candidate can get all 4 marks for writing about 2 methods which would be appropriate.)

Application (2 x 1)

Award up to two marks for reference to BTF.

Analysis (2 x 1)

Award up to two marks for a relevant explanation of each segmentation method.

Evaluation (4 x 1)

Award up to 4 marks for justified decision and reasoning on the most suitable segmentation method for BTF.

Possible answers

By income/price

By lifestyle

By use of product/purpose.

Indicative response

By income/price (k)

BTF factory owner may come up with a variety of seafood tins suitable for those who can afford (an) expensive and cheaper seafood tins. (ap) Seafood tins must be priced differently to target certain income groups. (an)

By lifestyle (k)

Seafood tins may appeal to all people but different seafood tins (ap) are to be introduced to cater for different needs (an) e.g. spice-free fish for high blood pressure customers, fish that will cater for people who want to lose weight, etc.

By usage of product (k)/Purpose

The fish factories will use the tins (ap) for different products (an) e.g. tuna in small tins and makriel in bigger tins. (an)

Evaluation

The learner's own choice of method must be weighed against opposing methods to show why one of the discussed methods is more or less important. Four marks are awarded for the choice and supporting it.

Application

Factory workers, fish/prawns, cheaper/expensive seafood tins, factory owner, tins factory, seafood tins.

4. (a) Fairly well answered. Most learners could identify two causes of conflict in BTF but failed to explain the impact on the business. Some learners gave poor wage and working conditions as separate points of which was one point. The majority of learners could not get application marks because they did not refer to BTF.

Answer

Knowledge (2 x 1)

Award one mark for each cause of conflict identified.

Application (2 x 1)

Award one mark for each reference to BTF.

Analysis (2 x 2)

Award two marks for an explanation of each cause of conflict.

Possible answers (knowledge)

Poor wage rate/poor working conditions.

Authoritarian management/autocratic leadership.

Lack of involvement in decision making.

Decline in business market share.

Rapid change/poorly planned change BTF.

Indicative response

Poor wage rate/poor working conditions (k) if the factory environment (ap) is not conducive (an) workers might get frustrated (an) and/or if factory workers feel the wage rate is not good enough, they might frustrate and disagree (an) with the owner of BTF. (ap)

Authoritarian management (k) where instructions are issued by the owner of BTF (ap) but factory workers tend to not know what is happening (an) can cause problems to build up. (an)

Lack of involvement in decision making (k) if factory workers (ap) do not feel their contribution to the factory is important: (an) they can feel bored and feel alienated. (an)

Decline in business market share as sales decrease (k) leading to a decline in profits (an) so factory workers might worry about losing their jobs. (an)

Application

Owner of BTF, factory workers, factory environment.

(b) Well answered. Most learners could calculate the liquidity ratios but could not evaluate the results. Few learners confused liquidity ratios with performance and solvency ratios. The evaluation part should refer to the acceptable norm for the current ratio (2:1) and the quick ratio (1:1). According the acceptable norm BTF liquidity ratios are low and they could not pay their short-term debts.

Answer

Knowledge (2 x 2)

Award one mark for identifying each ratio and one mark for each formula.

Application (2 x 1)

Award up to two marks for data from the case.

Analysis (2 x 1)

Award up to two marks for correct answers.

Evaluation (4 x 1)

Award up to 4 marks for supporting

2021

Current ratio (k)

= Current assets

Current liabilities (k)

= <u>125 000</u>

100 000 (ap)

= 1,25 (an)

Acid test ratio (k)

 $\frac{\text{Current assets - stock}}{\text{Current liabilities}}$ (k) $= \frac{125\ 000 - 50\ 000}{100\ 000}$ (ap) = 0,75 (an)

Evaluation

The liquidity results from current ratio are rather low (ev). BTF can just pay off its short-term debts. (an) Safe ratio/nor is 2:1.

Result of Acid test ratio is less one, meaning that BTF cannot pay their short-term debts. (ev) Safe ratio/ norm is 1 : 1.

The business will have cash flow problems. (ev)

Low current ratio might lead to corrective management action to increase cash held by the business. (ev)

5. (a) Poorly answered. Few learners could identify two reasons why the government might intervene in BTF's activity, but failed to analyse (explain) it and to give appropriate application from the case study. Most learners only know the government intervention as per workers but not for customers, the environment or the community.

Answer

Knowledge (2 x 1)

Award one mark for each reason identified.

Application (2 x 1)

Award one mark for reference of each reason to BTF.

Analysis (2 x 2)

Award up to two marks for a correct explanation of each reason.

Possible answers

For businesses to remember their social responsibilities.

For businesses not to produce dangerous products/low quality products.

For multinationals not to exploit consumers.

For businesses not to mislead and exploit consumers.

To make sure national objectives are achieved.

Not exploit workers.

Responsibility towards natural environment.

Indicative response

For businesses to remember their social responsibilities (k) for the owner of the tin factory (ap) not to do what is good for the business only, (an) but to also do good for the community (an) e.g. giving sponsorships. (ap)

For businesses not to produce low quality, for BTF factory not to sell (an) as they operate on principle of profit maximisation. (an)

For multinationals not to exploit consumers, (k) when they form monopolies (an) controlling the market in terms of tins for seafood (ap) and limiting consumer choices. (an)

For business not to mislead and exploit consumers (k) where they give wrong information about tins (ap) to other factories. (an)

To make sure national objectives are achieved (k) to ensure that BTF is contributing to economic growth (an) or employing more (an) factory workers. (ap)

Application

Tin prices, fish, factory workers, owner of BTF.

(b) Most learners only identified and explained the positive for BTF of Namibia being a member of SADC, but completely failed to identify negative implications. Therefore, they could not come to evaluation. Learners misunderstood the production of BTF which is tins and not seafood. Some learners evaluated first and then discussed the advantages and disadvantages. Learners should firstly discuss the advantages and disadvantages and then reach a conclusion.

Answer

Knowledge (2 x 2)

Award up to two marks for advantages and up to two marks for disadvantages to Namibia being a member of SADC.

Application (2 x 1)

Award up one mark for a reference to BTF.

Analysis (2 x 1)

Award one mark for an explanation advantage and one mark for any explanation of a disadvantage. Evaluation (4 x 1)

Award up to 4 marks for evaluative reason as to whether it is good for BTF to be a member of SADC or not.

Advantages

Promote free trade (k) – BTF will benefit if they import raw material, no need to pay tariffs, (an) cheaper production cost. (an)

Export tins – not pay tariffs – price of tins cheaper (an) more competitive in market. (an)

Free movement of people between SADC countries, (k) no need for a passport for the truck drivers (ap) who transport the tins to other SADC countries

Promote transport facilities, (k) improving travel links between SADC members – easy to transport BTFs products. (an)

Reduce poverty among member countries, (k) create employment in tin factory, (an) workers receive income. (an)

Disadvantages

Water vulnerability (k) no less due to climate variability which worsens food insecurity. (an)

Internal political insecurity (k) serves as a driving force and threat for cooperation and integration in sub regions. (an)

Natural disasters (k) such as droughts and floods which reduce food security. (an)

Poverty and underdevelopment of some regions. (k)

Evaluation

This will depend on the learner's choice.

Example: BTF benefits from being a member of SADC (ev) as trade barriers are removed between countries. (ev) Linking industries across countries helps to use regional resources efficiently. (ev) Cooperation between countries makes it easier to invest across borders. (ev)

Application

Prices in Namibia, tins exported, BTF, seafood tins.

3. POSITIVE SUGGESTIONS TO TEACHERS

Teachers should teach their learners the knowledge according to the syllabus and NOT textbook. Then they are sure all topics are covered.

Teachers must prepare learners thoroughly by giving extensive subject knowledge.

Teachers should indicate to learners to always refer to a specific case study (application) in answering questions to be able to give relevant points and to know how to put their answers in context.

Teachers should prepare case studies with different products and teach learners how to answer/evaluate different questions in context. If questions are about impact/effect on a business or somebody and the answer must be justified, a learner should concentrate on both sides (advantages/disadvantages) and then he/she can make a choice and also explain the choice.

In teaching results of performance, liquidity and solvency ratios, the ratios must be identified and formulas must be given.

Teachers should pay attention to the four assessment objectives.

Assessment objective grid

All Questions	Topics	Syllabus	Total	Marks			
		reference marks		Sk	ills		
				Α	В	С	D
1 (a)			8	2	2	4	
(b)			12	4	2	2	4

A = Knowledge, B = Application, C = Analysis and D = Evaluation

This will help learners in answering questions with reference to the case. Remember no knowledge, no further marks.

CHEMISTRY

6117 Paper 1

1	С	11	В	21	D	31	D
2	D	12	D	22	В	32	С
3	В	13	А	23	С	33	В
4	С	14	А	24	В	34	С
5	D	15	D	25	В	35	С
6	D	16	D	26	D	36	В
7	А	17	В	27	D	37	С
8	В	18	В	28	А	38	D
9	С	19	А	29	С	39	В
10	D	20	С	30	В	40	С

GENERAL COMMENTS

Unlike the previous year, fewer questions were left unanswered.

It is important that candidates read questions carefully in order to understand what exactly is being asked. Some candidates need more practice in revising definitions and in answering questions.

Many candidates showed their working out in calculations, this is good examination practice as often the working out is more important than the final answer. Candidates must use the correct terminology when answering questions.

The practical aspect of this subject cannot be overemphasised. A candidate who has had an opportunity to do experiments will always have an advantage over one who hasn't had.

Some candidates were able to extract information from tables, balance chemical equations and undertake simple chemical calculations. Others need more practice in these skills.

Comments on specific questions

Question 1

This question should have been more accessible to the majority of candidates since its content is taught even in junior grades. Many candidates failed to correctly spell names of elements which were provided for them in a list. In addition, the majority could not calculate the number of electrons of an ion. A good number were able to explain why molten lithium oxide conducts electricity even though some still wrongly gave the particles present in molten lithium oxide as electrons instead of ions.

- (a) (i) (v) Fairly well answered. Question (iv) and (v) were better answered than (i) (iii)
- **(b)** Poorly answered. As indicated, candidates did not seem to realise that an ion is a particle that has either lost or gained electrons. In this case, a charge of 3- indicates a gain of three electrons, meaning there were 7+ 3 = 10 electrons in total
- (c) Fairly answered. This question was on ionic bonding, many recognised that two lithium atoms are involved in the donation of electrons but could not explicitly say that each donates one electron. The majority managed to correctly state that oxygen receives two electrons
- (d) Fairly answered. Many were able to state that in molten state, the ions are free to move and carry charge. However, some still need to learn that an ionic compound contains ions and not electrons.
- (e) Well answered. Many managed to give the correct formula of beryllium chloride

1(a)(i)	Beryllium /Be ✓	1
(a) (ii)	Lithium / Li ✓	1
(a) (iii)	Fluorine /F ₂ /F✓	1
(a) (iv)	Carbon / C ✓	1
(a) (v)	Oxygen / O₂ /O✓	1
(b) (i)	10 🗸	1
(b) (ii)	7 ✓	1
(c)	Two Lithium atoms, each loses one electron ✓	
	Oxygen atom gain two electrons ✓	
	OR	2
	Oxygen atom gains two electrons from two Lithium atoms ✓ ✓	_
(d)	Has free moving ions ✓	1
	Carry charges ✓	1
(e)	BeCl₂ ✓	1
		[12]

Question 2

A very poorly answered question – showing how more effort needs to be put into teaching and learning Electrochemistry. From the meaning of terminologies used, to the general basic principles of how electrode products are formed and predicting the electrode products.

- (a) Poorly answered. Majority of candidates failed to describe the meaning of the term electrolyte
- **(b)** Poorly answered. The question is about aqueous copper (II) sulfate using inert electrodes. In this solution, there are four ions, Cu^{2+,}SO₄^{2-,}OH^{-,}H⁺. The negative species, SO₄^{2-,}OH⁻, are attracted to the positive anode even though only one is discharged.
 - At the negative cathode electrode, Cu²⁺ ions are readily discharged rather than H⁺ ions. And at the anode, OH- ions are more readily discharged
- (c) Poorly answered. This question was only available to the good performing candidates. Those few managed to write a properly balanced half ionic equation. The rest need more practice on this topic.
- (d) Fairly well answered. While many correctly gave copper as the product, most failed to explain why it was formed. The question seemed to have been misunderstood.
- (e) Very poorly answered. I think the learners did not understand what this question was demanding. The electrolysis of aqueous sodium chloride using inert electrodes gives hydrogen gas at the cathode instead of sodium. Two positive ions are present in solution, Na⁺ and H⁺, and hydrogen is discharged because its lower in the reactivity series. In molten form, the only positive species is Na⁺, as a result sodium is produced.
- (f) Very well answered. Many gave the correct use of copper especially for electrical wires

2 (a)	Solution or molten substance that contains ions that conducts electricity. ✓		1
(b)	OH⁻ / SO₄²⁻ / Hydroxide / Sulfate ✓		1
(c)	40H ⁻ → 2H ₂ O + O ₂ + 4e- ✓✓		2
(d)	Copper ✓ Is less reactive than hydrogen or vice versa ✓	Accept: Hydrogen is above copper in the reactivity series	1
(e)	(Heat sodium chloride until) molten ✓		1
(f)	Electrical wiring/ kitchen utensils / alloys /coins / etc ✓	Any correct other use of copper	1
			[8]

Question 3

The candidates who were exposed to several practical experiments had an advantage in this question. But evidently, many mixed up the steps involved in the preparation of an insoluble salt as well as the test for carbon dioxide

- (a) Poorly answered. Many learners failed to correctly determine the name of compound X.
- (b) Fairly well answered
- (c) (i) (ii) Poorly answered. Because they did not recognise that an insoluble salt was formed, some still mentioned heating, evaporation, crystallisation and so on all of which are not part of the steps
- (d) Fairly well answered
 - (i) Majority of candidates managed to give water as a product, while a good number also correctly gave hydrochloric acid as a reactant. A significant number although just called it as 'hydrochloric' which should not be encouraged.
 - (ii) The test for carbon dioxide is taught even in the junior grades. It is surprising and disappointing to still find a good number of candidates who could not describe this test correctly.

Question 4

This question was mostly about stoichiometric calculations. Most of the candidates were at least able to score a mark or so because they showed their working. Many also wrote the formulas although a good number are still careless about using the correct case of the letters in the symbols. More revision and practice is required for learners to master this Stoichiometry.

- (a) Fairly well answered. Although many mixed up terms in their definition. It's important to note that it is the acid that dissociates completely in water and not the ions dissociating.
- (b) Well answered. The Contact process is a well-known process by the learners

- (c) Fairly well answered. A good number of candidates managed to balance this equation
- (d) (i) Fairly well answered. Many had an idea of the formula to use but some failed to convert the volume ,600cm³ to cubic decimetres
 - (ii) Fairly well answered
 - (iii) Fairly well answered
 - (iv) Many candidates were able to use the correct formula to get the answer.

Very poorly answered. It appears many candidates have no clue about what this question was demanding. Many seem not to have been taught the calculations involving the Avogadro's constant. One mole of a substance contains the Avogadro's number of particles (6.022 × 10^{23}). Particles here can mean molecules, atoms, etc. If the number of moles is known, the number of particles can be calculated. The mole ratio between H_2SO_4 and H_2O was 1:2, if the number of moles of H_2SO_4 was 0.9, then the number of moles of H_2O was 1.8. This is then multiplied by the Avogadro's constant to get the answer

- (e) Fairly well answered
 - (i) Many candidates seem to be familiar with how to calculate empirical formula. So most of them were able to go up to step two, to divide by the smallest answer. From there the majority could not scale up by a factor of 3 to obtain the empirical formula
 - (ii) Only very good candidates managed to get this question. This is mostly because they could not correctly determine the empirical formula

4 (=)	A sid that disconicted the disconicted the disconicted the disconicted the disconicted the disconic di		
4 (a)	Acid that dissociates / ionises completely in solution ✓		1
(b)	Contact (process) ✓		1
(c)	2 on H ₂ O ✓		1
(d)(i)	C x V (✓)		
	0.6 × 1.5 (✓)	Accept 0.6 seen(✓)	2
	0.9 ✓ ✓		
(ii)	120 ✓		1
(iii)	Mole × Mr (✓)		
	= 0.9 × 120 (✓)	ecf from (i) & (ii)	2
	= 108(g) ✓ ✓		
(iv)	$n \times 6.02 \times 10^{23} (\checkmark)$		
	$= 1.8 \times 6.02 \times 10^{23} (\checkmark)$	ecf (c) and (d) (i)	2
	= 1.0836 × 10 ²⁴ ✓✓		
(e) (i)	C : H : O	M1 : Divide by Ar ✓	
	40.92/12 : 4.58/1 : 54.50/ 16 (✓) 3.41 /3.41 : 4.58/3.41 : 3.41/ 3.41	M2 ; Divide by 3.41 ✓	_
	1 : 1.34 : 1(\sqrt{\sq}}}}}}}}}}}}}}}}}}}}}}}}}}}}}}}}}}}}		3
	C ₃ H ₄ O ₃	M3: Scale up by factor	
	0311403	of 3 ✓	
(ii)	176/ 88 = 2 (√)		
	$2(C_3H_4O_3)(\checkmark)$		2
	C ₆ H ₈ O ₆ ✓✓		
			[15]

Question 5

This question was quite challenging because it involved some knowledge of practical work, which some learners may not have been exposed to. The question also has sections which required a slightly higher cognitive ability.

- (a) Fairly well answered. Many recognised that there was a gas produced. The most likely observations here are bubbles but also fizzing, etc. Some however just looked at the equation and stated that hydrogen gas was produced, which is more of a conclusion
- (b) Fairly well answered. Some confused the rate of reaction with time. They thought the 24 was the longest time there, so wrongly wrote lumps to correspond with it. The one with the highest rate was the fastest, i.e. zinc powder

- (c) Fairly well answered. The majority were able to recognise that higher temperatures increase the rate of a reaction. However, even though many are familiar with the collision theory, some could not clearly explain the effect of higher temperature in terms of the theory. A good number did not clearly give the comparison in their explanation. A higher temperature causes particles to have more kinetic energy leading to more frequent collisions.
- (d) Very poorly answered. It seems almost all the candidate only know redox in terms of oxygen, maybe electrons but it seems not ionic charge which is related to oxidation number. In the equation, in the stem, Zinc (the element) has an oxidation state of zero, 0. The hydrogen in nitric acid, has the oxidation state of +1. The zinc in zinc nitrate has the oxidation state of +2, while that of hydrogen, H₂ is zero, 0. The oxidation state of zinc has increased from 0 to +1, meaning it was oxidised while that of hydrogen in nitric acid changed from +1 to 0, meaning it was reduced. Note that the nitrate in the nitric acid and in the zinc nitrate were spectator ions, meaning they were not participating in the reaction
- (e) Fairly well answered
 - (i) While many recognised that the diagram was showing an exothermic reaction, some failed to explain in terms of the energy of reactants and products, they rather wrongly said the 'the reactants are more than the products'
 - (ii) Fairly well answered Some candidates misunderstood the question. They rather stated the role of a catalyst in a reaction
- (f) Fairly well answered. The spelling of 'blende' was a challenge for many candidates

5 (a)	Bubbles of gas or Bubbles√ (of Hydrogen)		1
(b)	(i) granules (ii) zinc powder (iii) lumps ✓ ✓	Accept letters	2
(c)	Rate of reaction increases ✓ Particles have more kinetic energy causing more collisions ✓	Accept other alternative answers i.e when explained in terms of increased proportion of particles with energy greater than activation energy	2
(d)	Ionic charge of H⁺ changes from +1 to 0 ✓	Accept: 2H ⁺ becomes H ₂ Or 2H ⁺ gains 2e ⁻ to become H ₂	1
(e)(i)	Exothermic ✓ energy level of products is less than energy level of reactants or vice versa ✓		2
(ii)	Activation energy reduces / the peak falls ✓	OWTTE	1
(f)	Zinc blende✓	Accept Zinc sulfide / ZnS	1
			[10]

Question 6

This question was mostly about the reactivity of metals. Some learners did slightly well while others did not simply understand what the question was all about.

- (a) Fairly well answered. This question was about displacement reactions of metals -the more reactive metal displacing the less reactive one from its compound. A good number managed to determine the correct products while others struggled to do so. Instead of writing Iron, some wrongly wrote Iron (III) which is referring to an ion, Fe³⁺, and not the metal.
- (b) Poorly answered. The candidates could have used the table given to deduce the order of reactivity. Many only managed to at least get a mark. Very few had the correct order for all the elements. Learners are encouraged to learn the reactivity series
- (c) Fairly well answered. A good number of candidates managed to state that iron is more reactive than copper however, they failed to conclude that is why it displaces copper
- (d) Poorly answered. It appears many candidates are familiar with the apparent unreactivity of aluminium. They seem to know about the layer that is formed but could not explain that it is an oxide layer nor mention that it is protective or non- porous. Also several were able to state that this layer prevents further reactions.

(e) (i) – (ii) Fairly well answered. A good number however could not spell "permanent".

Many rightly gave washing soda while a few wrote boiling, which is used for temporary hard water.

6 (a)	Zinc oxide and ✓		
	iron ✓		2
(b)	Calcium, Zinc, Iron, Copper ✓✓	Accept symbols	2
(c)	Iron is more reactive than copper ✓		
	Iron can displace copper from the compound / vice versa ✓		2
(d)	Aluminium has a protective oxide layer, ✓		
	that stops further reaction on a metal. ✓		2
(e) (i)	Permanent ✓		1
(ii)	Ion exchange/adding washing soda ✓	Reject boiling	1
			[10]

Question 7

This question was on Organic chemistry. More practice on drawing structures of Organic compounds is recommended.

- (a) Well answered. Candidates seemed to know the three constituents of food
- (b) (i) Well answered
 - (ii) Poorly answered. Many failed to draw the structural formula of ethanoic acid correctly especially the carboxyl group (COOH). They seemed to have an idea but just couldn't get it right.
 - (ii) Fairly well answered. While a good number, managed to get it right, a few had no idea what the ester linkage was.
 - (iii) Well answered. Many seemed to recall the correct use of esters.
- (b) Fairly well answered
 - (i) Many rightly gave condensation
 - (ii) While a good number recognised that an alcohol and carboxylic acid were involved, some failed to indicate that it was a dialcohol and a dicarboxylic acid

7 (a)	Protein ✓ and carbohydrates ✓		2
(b)(i)	Ethanol ✓		1
(b)(ii)	H O H	Correct functional group ✓ Rest of the diagram correctly	
	H 0-н 	drawn ✓	2
(b)(iii)	Circle around the ester linkage ✓		1
(b)(iv)	Fragrances/ Flavours / perfumes ✓	Any correct use	1
(c)(i)	Condensation ✓		1
(c)(ii)	Dicarboxylic acid ✓		
	Diol ✓		2
			[10]

Question 8

The question was mostly on purification of water and environmental chemistry.

- (a) Very well answered. Percentage composition of air is a very familiar topic to learners
- **(b)** Poorly answered. It seems the aeration aspect of purification of water is a not familiar concept with the majority of the learners. Many of them either left it blank while those who wrote failed to give sensible explanations
- (c) Well answered. Many recalled filtration process
- (d) Well answered. Many learners know the role of chlorine in the purification
- (e) Well answered.

A good number recalled that methane is a greenhouse gas that leads to global warming

8 (a)	78 ✓		1
(b)	Aeration contains special bacteria growing on sludge ✓		
	Bacteria feed on harmful substances in the water, making them harmless. ✓		2
(c)	Filtration ✓		1
(d)	Kill harmful bacteria ✓	OWTTE	1
(e)	Causes greenhouse effect / Is a greenhouse gas✓		
	Leads to the climate change/ global warming / flooding ✓		2
			[7]

6117 Paper 3

GENERAL COMMENTS

While the general standard of the Chemistry paper 3 was similar to that of the 2020 and 2021 series, the overall performance of the candidates was generally better when compared to the 2021, but poorer when compared to the 2020 cohorts, respectively.

The majority of candidates successfully completed all questions and there was no evidence that candidates were short of time. All questions proved to be correspondingly demanding and discriminated equally well. The complete range of marks was seen, with some centres performing very well.

Candidates in most centres are becoming more familiar with the planning task set in question 4. The performance of candidates in question 4 can still be improved if candidates are advised that when answering **question 4**, they should plan out their answers in line with the specifications of the question, before writing them, as this will avoid steps being out of sequence.

1 COMMENTS ON INDIVIDUAL QUESTIONS

Comments on question 1

- (a) Fairly answered. A small proportion of candidates gave the correct answer with the correct spelling. Weaker responses often referred to far-fetched spellings such as 'peptide / puppet' and were not credited. Popular incorrect answers include burette and dropper.
- (b) Poorly answered. Many candidates gave random colours in their responses. There was a general impression that candidates were rather referring to colours of either litmus papers or universal indicator. It appears that the majority of candidates are unfamiliar with phenolphthalein indicator, possibly because they had a limited experience of titration altogether.
- (c) Very poorly answered. A significant number of candidates gave vague responses such as "universal indicator cannot be used because phenolphthalein is already used in this experiment". It seems that a vast number of candidates are unfamiliar with suitable indicators for use in titration.
- (d) (i) Poorly answered. Candidates lost marks for a variety of reasons such as not taking the reading at the bottom of the meniscus, giving answers as either whole numbers or a mixed number of decimal places (i.e. mixing 1 dp and 2 dp), or including units in the table. Readings should be recorded in a consistent manner in terms of decimal places. Candidates should know that the final burette reading will always be higher than the initial burette reading.
 - (ii) Poorly answered. Some candidates added the two burette readings instead of subtracting, others subtracted the final burette reading from the initial burette reading (initial burette reading final burette reading) instead of vice versa, obtaining a negative answer, this was not credited. Again, this showed that many candidates are unfamiliar with titration altogether.
- (e) This question was poorly answered. Candidates were expected to realise from the stem of the question that the dilute nitric acid was of known-concentration. They were then expected to realise that the volume of the aqueous barium hydroxide was determined in step 1 using the pipette as shown in Fig. 1.1. Furthermore, they were supposed to realise that the volume of the nitric acid is determined in step 3 as shown in Fig. 1.2. From there, they were then expected to explain how to determine the unknown concentration of aqueous barium hydroxide using stoichiometric relationships as per the additional guidance given in the question by being given the balanced chemical equation.
- (f) Fairly answered. A good proportion of candidates were able to score 1 out of 2 marks by stating that the experiment needed to be repeated. However, many could not get the second mark, possibly because they did not realise from the stem of the question that this was a single titration, therefore they needed to acknowledge that when they repeat the experiment, they needed to check for concordant results. A popular incorrect answer was 'find average' without acknowledging that in titration we ought to find the average of consistent / concordant titres.

Mark scheme

Question	Answer	Mark
1 (a)	pipette ✓	1
(b)	pink ✓ to colourless ✓	2
(c)	no sharp colour change / no (clear) end point ✓	1
(d)(i)	23.20 and 2.50, both correct ✓	1
(ii)	20.70 ✓	1
(e)	calculate moles of acid using volume and concentration (of acid) ✓ calculate concentration of (aqueous barium) hydroxide/alkali using moles (from mole ratio) and volume (of aqueous barium hydroxide) ✓	2
(f)	repeat the experiment ✓ compare / to check for anomalous results / until concordant or consistent results ✓	2

Comments on question 2

- (a) This was possibly the best answered question on the paper, with the vast majority recording the two readings consistently to the expected degree of precision.
- (b) This question was moderately answered. A fair share of candidates was able to score at least 1 or 2 marks out of 3. Most candidates plotted 8 to 11 points correctly; however, some candidates struggled to plot the points at 2, 6 and 8 minutes respectively. Some candidates plotted blobs (large plots which are more than 1mm in size) and lost 1 or 2 marks. Candidates are encouraged to use sharp pencils for graph work. It was also observed that candidates who plotted using crosses () were less likely to plot blobs and were more likely to score marks, compared to those who used dots. A lion's share of candidates could not obtain the mark for the drawing of the smooth curve. This is because they either drew wobbly / wavy / hairy / feather / kinky curves, did not balance the points or they joined the points dot to dot with a ruler. These were not accepted.
- (c) It was rarely deduced that when the initial mass of the reaction changed by 1g, it changed from 4.00g to 3.00g. A few candidates were able to read an appropriate mass from their graph. However, despite the instruction in the question that candidates should show clearly on the grid how they worked out their answer, many did not do this and just wrote a numerical value with no working shown. These candidates could only get the mark for the value.
- (d) Better responses predicted the mass after 16 minutes to be 2.48 g. A common incorrect prediction was 2.40 g which is the value on the y-axis of the grid at the false origin. A considerable number of candidates gave an explanation that either the hydrochloric acid is used up or both the hydrochloric acid and calcium carbonate are used up. It was expected that the candidates realise from the stem of the question that the reaction is between calcium carbonate and excess dilute hydrochloric acid, and that the calcium carbonate is therefore the limiting reagent in this reaction.
- (e) (i) Vague answers involved the addition of all the masses from 1 minute to 9 minutes, instead of subtracting the mass at 9 minutes from the mass at 1 minute. As such, candidates hardly scored the mark at this part.
 - (ii) A reasonable number of candidates were able to score 1 out of 1 marks at this part. Some candidates lost the 1 mark due to incorrect rounding of, or due to incorrect units.
- (d) This part was fairly answered. A satisfactory number of candidates were able to score at least one mark.

Mark scheme

Question	Answer	Mark
2 (a) (i)	4.00 ✓	1
2 (a) (ii)	2.70 ✓	1
2 (b)	8 to 14 points correctly plotted within ±½ a small square (± 1mm) (✓) all 15 points correctly plotted within ±½ a small square (± 1mm) ✓✓ smooth curve with a thickness of ± 1mm ✓	3
2 (c)	(initial mass of mixture minus 1 g, 3.00 g) value from graph ✓ matching horizontal indication ✓ matching vertical indication ✓	3
2 (d)	2.48 ✓ matching explanation e.g calcium carbonate is used up/ reaction has reached an end / no more gas is produced ✓	2
2 (e) (i)	(3.52 2.58 =) 0.94 ✓	1
2 (e) (ii)	(=) 0.1175 ✓ g/min ✓	2
2 (f)	Any two from: (Same) initial mass of (calcium) carbonate ✓ (Same) concentration of (aqueous hydrochloric) acid ✓ (Same) temperature of the (aqueous hydrochloric) acid ✓	2

Comments on question 3

- (a) It was rarely mentioned that the appearance of copper (II) carbonate is a green (solid / powder / substance). Most candidates gave blue as the colour, possibly referring to the colour of copper(II) sulfate.
- (b) This part was satisfactorily answered. Many candidates were able to specify bubbles / fizz / effervescence as the observation.
- (c) The first part of this question appeared to have been randomly answered. Although a few candidates were able to select that the copper (II) carbonate was the one in excess, their reason was often contradictory to their choice. In a similar manner to 2 (d), it was expected that the candidates realised from the observation in Fig. 3.3 that the copper (II) carbonate was in excess since it remained as the unreacted solid by comparing this to Fig. 3.2.
- (d) Vague answers in this part referred to incorrect separation techniques such as simple or fractional distillation. Some candidates were able to score 1 or 2 marks for filtration and evaporation / heating, but many lost the mark about the crystallisation / saturation point.
- (e) Many responses included the dipping of a wire in solid sample / soaking of splint in (concentrated) solution. These candidates were able to score 1 mark. Only a small proportion of the candidates went on to mention the blue/ roaring/ hot flame.

Mark scheme

Question	Answer			
3 (a)	Green (solid / powder / substance) ✓	1		
(b)	Bubbles / fizz/ effervescence ✓	1		
(c)	dilute hydrochloric acid copper(II) carbonate ✓	2		
(al)	reason: copper(II) carbonate is left behind. ✓			
(d)	filter ✓ heat / evaporate ✓ to crystalisation point / until saturation point/ until crystals begin to form/ glass rod test ✓	3		
(e)	Any two from: use of (concentrated) hydrochloric acid (to clean) the wire / loop/ splint ✓ use of clean wire with solid sample / fresh splint / cotton / loop soaked in (concentrated) solution ✓ blue / roaring / hot flame ✓	2		

Comments on question 4

The complete range of marks was seen in this planning question. The quality of responses was often centre-dependent.

At some centres, candidates are getting more and more familiar with this type of question and their performance continues to improve. Better performing candidates at such centres were able to give well sequenced and logical descriptions of the investigation, in some instances, they were able to draw clear, well labelled diagrams, and were able to score up to full marks. Most candidates could make some progress and score in the range of 4 to 6 marks.

At other centres, a significant number of candidates demonstrated that they did not have an idea of what a mortar and pestle is because they often went off-course by stating that they would put the mortar and pestle in a beaker and crush it. Other candidates demonstrated limited exposure to chromatography as an experimental technique altogether by going astray and describing biological tests such as iodine test/ benedict's test, tests for reducing sugars etc.

In general, other candidates used the wrong method such as fractional distillation or crystallisation. These methods showed a lack of knowledge and understanding of experimental techniques.

Overall, the most common mark awarded was that of the crushing of the flower petals and the filtration of the mixture.

Mark scheme

Question	Answer	Mark					
4	description on how to extract the colours present in purple flowers	6					
	M1 crush the flower petals in a mortar with a pestle√						
	M2 place (the crushed flower petals) in ethanol (and stir the mixture) ✓						
	M3 filter (to separate the solution from the rest of the mixture) ✓						
	description on how to investigate the colours present in purple flowers						
	• M4 draw a pencil line on a (rectangular) filter/chromatography paper / mark the centre of a (circular) filter/chromatography paper with a pencil ✓						
	M5 add pigment or sample spot on the line /						
	add pigment or sample spot in the centre ✓						
	M6 insert paper into solvent such that the line is above solvent /						
	add solvent to the spot using a dropper ✓						
	• M7 allow for solvent to (dissolve pigment and) separate it into different colours ✓						

2 POSITIVE SUGGESTIONS TO TEACHERS

To a large magnitude, the fashion in which learners responded to the questions in this paper, demonstrated that candidates have a limited conceptual understanding and exposure to practical experiences. Teachers are encouraged to use easily accessible and locally available / familiar materials to conduct practical activities in their classrooms.

Annexe A on Page 44 of the syllabus outlines the experimental contexts that guide the assessment objective C skills. At the end of each topic in the syllabus, there are also suggested practical activities. These should serve as a guide regarding the expectations of Paper 3.

Lastly, it is important to reiterate that in terms of assessment objectives, there is a significant difference in the NSSCO Chemistry Paper 3 compared to the old curriculum NSSCO Physical Science Paper 3. On page 40 of the NSSCO Chemistry syllabus, the specification grid outlines that Paper 3 is only comprised of <u>Assessment Objective C questions</u>, the entire 40 marks, whilst the old curriculum NSSCO Physical Science Paper 3 used to be comprised of a combination of Assessment Objective A, B and C questions. This means that teachers need to put a great emphasis on assessment objective C and also make practical work an integral part of teaching and learning.

COMPUTER STUDIES

6134 Paper 1

General comments

The work quality was poor for a sizeable number of centres compared to last year. Many candidates struggled to explain and describe concepts the syllabus stipulates. There was a drastic increase in the number of candidates who left unanswered questions. The importance of helping candidates to master how to answer questions only after carefully reading to understand the questions cannot be overemphasised fully. The majority of the candidates' work was well-presented and legible. There was evidence that only teachers from a few centres prepared their students well. There is a dire need for improvement in terms of preparing candidates for all sections of the syllabus. Practical sessions in topics like spreadsheet, databases and programming remain key in preparing candidates for the examination and beyond.

- 1 Candidates needed to be better prepared for this question. Very few candidates could score more than five marks for this question. The majority who made attempts struggled to give meaningful examples. In the build-up to various syllabus concepts, teachers are encouraged to define, explain or describe key concepts as stipulated in the syllabus.
 - (a) 1 mark for the correct explanation and 1 mark for the correct example to max 2 Integrated software
 - A collection of related software designed to carry out similar tasks.

Example:

- Microsoft Office

//accept any other correct example

(b) 1 mark for each correct point to max 2

5G

- It is a communications standard that ...
- ...delivers internet access at a higher speed than 4G.
- (c) 1 mark for the correct explanation and 1 mark for the correct example to max 2

Handshaking

- It is a term used to describe a process of one computer establishing a connection with another computer or device to exchange data.

Example

- Bluetooth devices pairing //accept any other correct example

(d) 1 mark for the correct explanation and 1 mark for the correct example to max 2

Runtime errors

- Errors that occurs when a program is being executed.

Example: any one from

- Datatype mismatch,
- null value not accepted for a certain variable or field
- division by zero error
- insufficient memory error
- (e) 1 mark for each correct point to max 2

Lossless compression

Any two from:

- Every bit of data is preserved when compressed and restored when decompressed.
- No data is lost
- File retains the same quality

2 Most candidates gave other computer crime security measures, such as using passwords and encryption. Candidates needed to describe the use of security tokens precisely. Having carefully read and understood the question could have saved a lot of candidates valuable marks on this question.

1 mark for each correct point to max 3

Any three from:

- Each authorized user is given a security token (hardware or software token)
- Validate/authenticate a user's identity
- Multi-factor authentication (used in combination with other security measures such as password)
- When the authorized user tries to access a computer system, their security token generates a time-limited one-time PIN (OTP)
- User enters the OTP to be granted access
- If user fails to enter the OTP/enters a wrong OTP, then access is denied
- 3 Most candidates answered this question well, although a few struggled to identify a suitable input device. Teachers are encouraged to train candidates to describe steps and procedures. This coupled with carefully planned practical sessions will help candidates master this skill. For part (c), candidates are expected to give more detail when presenting advantages and disadvantages as these are highly subjective and opinion-based. Answers like more efficient or time consuming on their own are too vague and therefore not mark-worthy. It is always good practice to justify the advantage or disadvantage.
 - (a) 1 mark for the correct input device

Any one from:

- a pointing device (mouse/touchpad/trackball)
- touchscreen
- keyboard
- (b) The description should match the device in (a)

//1 mark for each point to max 2

Any one from:

- Pointing device
- ✓ move the pointer to an element
- ✓ Click to select the element
- Touch screen
- ✓ touch the required element on the screen with your finger
- ✓ to select it
- keyboard
- ✓ Use arrow keys on the keyboard to move to the required element
- ✓ press the ENTER key
- (c) 1 mark for a valid advantage and 1 mark for a valid disadvantage to max 2

Advantages

any one from:

- much faster/easier to access the information
- more convenient than carrying around many text books
- can access the information from anywhere any time
- many people can access the same table at the same time

Disadvantages

any one from:

- health and safety risks from prolonged use of computer
- internet access is required
- power source required
- some learners may not afford a computer

//accept any other valid advantages and disadvantages

4 It was evident that only some of the centres taught the concept of networking. Most candidates referred to the client-server network as offering online services to the company's customers.

While other candidates gave a general answer at (a) that "a client-server network is a network whereby clients receive service from the server". It should be noted that candidates should avoid repeating the keywords already mentioned in the question when giving descriptions or definitions of terms. This is a form of recycling given terms and is not mark-worthy.

(a) 1 mark for each correct description to max 2

Any two from:

- Consists of a host computer called a server and the other computers (clients) on the network get services from the server.
- A server controls access to the hardware, software and other resources on the network
- Server provides a centralized storage area for data for the clients
- The clients depend on the server for its resources.
- (b) 1 mark for each valid advantage and 1 mark for each valid disadvantage to max 4

Advantages

Any two from

- All the data is stored in a central place; easy for backing up
- Security is more advanced than a peer-to-peer network, you can have passwords to own individual profiles so that nobody can access anything when they want.
- Server can control the access and resources better to guarantee that only those clients with the appropriate permissions may access and change the data.
- If any client fails, it will not affect the network.
- It can accommodate many computers and other devices.

Disadvantages

Any two from

- More expensive than a peer-to-peer network you have to pay for the start-up cost.
- When the server goes down/crashes all computers connected to it become unavailable to use.
- When everyone tries to do the same task at the same time, it may slow down the performance a little.
- This question was well answered by most of the candidates. The common pitfall was for candidates to portray nanotechnology as this magical solution that solves all problems but yet failed to describe a way in which nanotechnology could be used in the area of medicine as required by the question.

1 mark for the correct application given (drug delivery or diagnostic techniques) and 1 mark for the description to max 2

Any one from

Drúa Delivery

- To deliver nanoparticles in drugs to specific infected cells
- The nanoparticles in drugs are engineered so that they are attracted directly to the diseased cells, which allow direct treatment of those cells.

Diagnostic Techniques

- Nanoparticles attached to a suitable antibody are used to detect unhealthy / infected cells in the person's body.
- Part (a) was well answered by most of the candidates. Some candidates decided to describe what evaluation is. This is another typical example where it is important to only answer the question after reading and understanding what the question requires. On the other hand, for part (b) majority of the candidates failed to bring out the different types/tasks of maintenance (corrective, adaptive, perfective and preventive maintenance)
 - (a) 1 mark for each correct point to max 2

Any two from:

- to assess the system meets the needs of the business
- to check if the system is working well
- to check if the users are able to use the system easily and effectively
- to check if the system is efficient (does using it save time and resources?)

// accept any other valid point

(b) 1 mark for each correct point to max 3

Any three from:

- Correcting the design, coding and implementation errors (corrective maintenance)
- Changing the system to adapt to the changing needs of the business
- Changing the system in order to improve its performance
- Periodic inspection of the system to discover potential problems that can be corrected before they occur. //accept any other valid point

- 7 A fair number of candidates answered this question well. Some candidates used the wrong ISBN for part (a), and some made simple mistakes, such as incorrectly totalling the number. Candidates must be encouraged to read questions with an understanding, pay attention to all the details in the scenario, and verify or proofread their answers.
 - (a) Marks should be awarded for multiplication [1 mark], addition [1 mark], division [1 mark] and subtraction [1 mark] shown.

```
9\times1 + 7\times3 + 8\times1 + 1\times3 + 3\times1 + 5\times3 + 2\times1 + 5\times3 + 4\times1 + 3\times3 + 4\times1 + 5\times3

9+21+8+3+3+15+2+15+4+9+4+15 = 108

108/10 is 10 remainder 8

10-8=2
```

2 is not equals to 1, therefore the ISBN number is **invalid**

[1 mark] [Max: 5 marks]

(b) Marks should be awarded for multiplication and addition [1 mark], division and subtraction [1 mark] shown.

```
9\times1+7\times3+8\times1+9\times3+9\times1+9\times3+1\times1+6\times3+9\times1+8\times3+2\times1+8\times3
9+21+8+27+9+27+1+18+9+24+2+24 = 179
179/10 is 17 remainder 9
10 - 9 = 1
```

Check digit = 1

[1 mark]

[Max: 3 marks]

8 The storage topic needed proper attention during teaching and learning. Very few candidates could score more than two marks for this question. Candidates should take note that not all primary storage is volatile.

Common mistakes made by most of the candidates:

- They referred to primary memory as internal and secondary memory as external memory. Candidates should take note that both primary and secondary memory is internal.
- Give a "USB" as one of the storage device examples. Teachers should emphasise to the learners that a USB is not a storage device, but the correct term that can be used is USB flash drive/ stick / USB flash memory, etc.
- HDD and SSD given as examples under off-line storage should be indicated that they are external HDD and external SSD
- In this context, offline storage, has nothing to do with the internet.

For each type of storage, award 1 mark for the correct explanation and 1 mark for the correct example to max 6. Primary storage

- Computer's main memory
- directly accessible by the CPU

Example: (any one from): RAM / ROM

Secondary storage

non-volatile memory

- not directly accessed by the CPU **Example:** (any one from): HDD / SSD

Off-line storage

- non-volatile memory that can be removed from a computer system
- 9 Example: (any one from): DVD / CD / Blu-ray disc / USB flash memory / External HDD / External SSD The majority of candidates needed to answer this question better. Candidates struggled to correctly describe an expert system in car faults diagnosing systems, with most of them describing the use of sensors for control and monitoring in car systems only. Some candidates opted to describe how an expert system can be created, another typical case where having carefully read and understood the question could have saved many candidates valuable marks.

1 mark for each correct point to max 5

Any **five** from:

- the user interacts with the system through a user interface
- the user answers a series of questions about problems experienced with the car
- an inference engine uses
- the car fault rule base
- to search car fault knowledge base
- to diagnose the fault
- and provide suggestions on how the fault can be fixed

10 This question was fairly answered by some centres only. Teachers should emphasise the use of sensors for data logging in weather forecasting.

1 mark for each correct point to max 5

Any **five** from:

- use of appropriate sensors to collect data in analogue form
- many sensors are required for logging weather...
- ... such as temperature/wind speed/wind direction/humidity/rainfall/light sensors
- Analogue data from the sensors are converted into digital format using an analogue-to-digital convertor
- this process is done at set intervals
- over a long period of time
- all the digital is stored for later analysis
- tables and graphs for weather prediction are produced from this data
- This question was answered well by a few centres where hands-on practicals are carried out.

 Most candidates lost marks for not starting formulas with an = sign. Otherwise, part (b) of the question was well answered except for some candidates that were sorting the items and listing instead of giving the steps as required by the question.
 - (a) 1 mark for the correct formula //Accept any other working formula

=AVERAGE(B4:B9) **or** =(B4+B5+B6+B7+B8+B9)/6

- (b) 1 mark for each correct point to max 4
 - Select the table
 - Go to sort and filter
 - Sort by Quantity / Column C
 - Order, select largest to smallest
- (c) 1 mark for each correct formula to max 2
 //Do not award a mark for the first × instead of *
 D5 = B5*C5
 D7 = B7*C7
- **12** Again, candidates of the centres where hands-on practicals on this topic are carried out scored good marks under this question.

There are, however, centres that still need to do more on this topic for improvement. Candidates at specific centres could not differentiate between a record and a field in a database table. Many candidates have a misconception that a primary key is the first field in a table which is wrong.

Queries must be practised more.

(a) 3 records
(b) View 1
(c) (i) A field that uniquely identifies each record in a database table [1 Mark]

(ii) ID
(1 Mark]

(d) ExamMark = 60
[1 Mark]

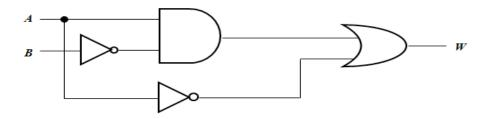
- (e) 1 mark for two correct outputs St001 and St003
- 13 It was well answered by most of the candidates. However, candidates at specific centres could not gain full marks for this question. Teachers are encouraged to give learners more assessment work for practice under logic gates.

1 mark for each correct entry in column R to max 4

Р	Q	P OR Q	P AND Q	NOT(P AND Q)	R
0	0	0	0	1	1
0	1	1	0	1	0
1	0	1	0	1	0
1	1	1	1	0	1

14 Very few candidates managed to score full marks for this question. Teachers are again encouraged to ensure that learners receive enough assessment activities for this topic.

1 mark per correct logic gate symbol with correct inputs to max 4



- 15 The majority of the candidates could have answered this question better. Teachers are encouraged to ensure that all parts of the syllabus are covered. The marking stance on part (b) ensured that no candidate was disadvantaged by the fact that the benefits for NFC are not exclusively mentioned in the syllabus.
 - (a) 1 mark for each correct point to max 2

Any two from:

- The washing machine sends out (interrogation waves) radio signal to read the data from the RFID
- They act as a passive transponder

Or

- The clothing has a battery (attached to the RFID)
- The radio signal is given out by the chip read by the receiver...
- Using its antenna
- (b) 1 mark for each correct point to max 3

Any two from:

- It stops material being incorrectly washed
- It stops colored items of clothing being in the wrong wash
- It stops clothing of different material being washed with others
- It allows the wash cycle to be set automatically
- It will know the amount of water to use so won't waste water
- (c) 1 mark for each correct difference to max 3

Any three from:

- NFC operates on a shorter transmission range than Bluetooth
- NFC works on passive RFID tags whereas Bluetooth does not (Bluetooth is not compatible with RFID).
- NFC connects only two devices at a time while Bluetooth can connect more devices simultaneously
- NFC does not require pairing of devices whereas Bluetooth requires the devices to be paired for tran
 mission to take place.
- NFC consumes less power than Bluetooth

//accept any other correct point

- 16 The majority of the candidates could have answered this question better. Teachers are encouraged to ensure that all parts of the syllabus are covered and that learners are given enough assessment activities.
 - (a) 1 mark per correct trace table entry to max 4

Step	PC	MAR	MDR	IR
	0010			
MAR ← PC		0010		
PC ← PC + 1	0011			
MDR ← [MAR]			0101 0001	
$IR \leftarrow MDR$				0101 0001

- (b) 1 mark for each correct point to max 2
 - instruction contained in the data is decoded
 - then the instruction is executed

- 17 This question was fairly answered by most of the candidates. However, it was evident that some centres needed to better cover identifying and correcting algorithm errors. Candidates at specific centres could not differentiate between selection and repetition in algorithms.
 - (a) 1 mark for the correct answer

Repetition

(b) 1 mark per error and 1 mark per correction to max 4

```
Error 1: <= 3 in line 3
Correction: change <= 3 to <= 4 or < 5
//accept any suggested correction that would work

Error 2: the - sign in line 5
Correction: change the - sign to a + sign</pre>
```

18 Algorithms remain a challenging topic in Computer Studies. Teachers are encouraged to pay more attention to the topic and give enough activities for practice.

```
Total ← 0
FOR Count ← 0 TO 50 DO
  IF Count mod 2 = 1 THEN
   Total ← Total + Count
 END IF
END FOR
PRINT Total
OR
Total ← 0
Count \leftarrow 0
WHILE Count <= 50 DO
    IF Count mod 2 = 1 THEN
     Total ← Total + Count
    END IF
    Count ← Count + 1
END WHILE
PRINT Total
OR
Total ← 0
Count ← 0
REPEAT
    IF Count mod 2 = 1 THEN
     Total ← Total + Count
    END IF
    Count ← Count + 1
UNTIL Count > 50
PRINT Total
Total ← 0
FOR Index ← 1 TO 49 STEP 2
Total \leftarrow Total + Index
NEXT Index
PRINT Total
```

//accept any other working solution

1 mark for each correct point to max 6

- initialization of variables as needed
- use of loop with correct start and end conditions
- correct update of the control variable
- checking if number is odd // updating control variable by 2
- totaling of odd numbers
- output the total, outside the loop

6134 Paper 2

Introduction

The quality of work was of a similar standard to previous years. The number of inappropriate projects that provided limited development opportunities and did not qualify for one of the higher grades was fewer than in previous years. However, the number of cases of plagiarism and malpractice was higher.

General comments:

a) Awarding of marks:

Marks can only be awarded where there is written proof in the documentation. In some instances, marks were awarded by the internal moderator where there is no documented evidence in the documentation. Centres should note that assessment of the project can only be by reference to the criteria in the syllabus and that Centres must not devise mark schemes of their own.

b) Attempts to create functional systems:

It is essential to realise that the project should enable the candidate to use a computer to solve a significant problem. The project should be fully documented and contain substantial sample output or screenshots from their proposed system. Some projects did not demonstrate that they have been run on a computer. Software advances and the use of 'cut and paste' can give the impression that the results have been word-processed only. It is recommended that candidates make use of appropriate screenshots and include these in their documentation to show the use of a computer. This is achievable if functional systems are developed and documented adequately as stipulated by the syllabus rubric.

c) Formatting documentation:

The standard of presentation and the documentation structure continue to improve. Many candidates structure their documentation around the assessment scheme's broad headings, which is to be commended. It would appear that many Centres provide their candidates with a framework for documentation. This can be considered part of the normal teaching process, but the candidates must complete each section in their own words. Each project must be the original work of the candidate.

Candidates must be discouraged from using dark colours or complicated backgrounds when designing their forms. A black text colour on a dark-coloured background is not readable when printing is done in black & white.

At some Centres, images and screenshots were blurred and difficult or impossible to read. Candidates must be encouraged to use good-quality photos and screenshots to avoid losing marks.

d) Submission of coursework:

It was pleasing to note that the vast majority of the coursework was received by the due date. It causes considerable problems in the Moderation process where Centres fail to meet this deadline. It was also pleasing to see how most Centres managed to submit the hard copy and soft copy versions of the projects, together with the systems and supporting documents as requested by DNEA. Well done.

e) Consistency when marking:

The standard of marking is generally consistent and of an acceptable standard. However, there are a few Centres where there was a significant variation from the prescribed norm, mainly for the reasons previously outlined. There are also centres where strictness or lenience varied from candidate to candidate. Internal moderators are encouraged to mark consistently.

f) Malpractice and dishonesty cases:

There was evidence that some candidates appeared to be using a textbook, or the Teacher's notes, to describe certain aspects of the documentation. Some candidates did not attempt to write this documentation section specific to their problem. It is important to note that candidates write their documentation to reflect the individuality of their situation and that group projects are not allowed. Where the work of many candidates from the same Centre is identical in one or more sections, the Malpractice and dishonesty procedure was applied diligently.

Some teachers are also playing roles in promoting and covering up plagiarism. Coursework is strictly the candidates' responsibility, and by no chance should teachers do coursework for their students. Serious charges will be laid against such unethical candidates and teachers.

Encourage candidates to submit sections at set dates and discourage a sudden or complete change of topics towards the end, as this typically means gross plagiarism or 'resurrecting' past projects. Also, keep copies of candidates' sectional submissions so that you have proof and can check against this.

Centres are reminded that they should supervise the candidate's work and that the candidate verifies that the project is their work. Warn learners about plagiarism and copying from the internet and one another. Teachers should be more vigilant and rigorous in checking candidates' work's originality.

g) Completion of Continuous Assessment Projects:

It was also clear that candidates from some centres could not complete the Continuous Assessment project and, therefore, would not attempt some stages at all, or the attempts were incomplete. Candidates who start early and dedicate more time to the projects mainly produce high-end products. Candidates who start late or do not dedicate adequate time to the projects have poor end products. Teachers are strongly advised to ensure that learners start with their projects in Grade 10 for 6134, as Computer Studies is a two-year syllabus.

h) Assessment rubric interpretation:

Assessment rubric interpretation remains crucial. When a teacher does not interpret the assessment rubric to the expected standards, the teacher will not award candidates the marks they deserve. This is either through over-awarding or under-awarding sports to unacceptable levels. Therefore, teachers should get ongoing mentorship from educational officers or colleagues who are well-skilled and experienced in Continuous Assessment for Computer Studies. Additionally, in case your subject advisor or educational officer does not specialise in Computer Studies, which is a common occurrence, the teacher should try soliciting help using alternative routes such as online collaborative platforms, among others.

i) Rigorous guide to candidates:

Teachers should be more vigilant with candidates' CA projects from day one to the last day of submission. This should be through rigorous revision and pre-assessment of the project work of candidates. It was clear that many candidates had no idea what to do in specific sections, and they left out many sections. Teachers MUST guide learners through the entire project and give suggestions for improvement as much as possible. This approach does not parallel the project for the candidates.

Teachers are advised to guide learners on all the topics (sections) that should be included in the project. Each issue (section) should be discussed and handled thoroughly with learners. Give target dates and then check on the learner's progress on the set dates. This will ensure that the teacher can see where learners are struggling and where they require assistance and guidance before it is too late. Let the learners' parents or guardians be aware of the project, as it helps you (the teacher) with home monitoring or follow-ups.

j) Continuous Assessment Project Topics:

Teachers must also guide the learners in developing appropriate project topics or ideas. Some learners chose projects that had nothing to do with solving problems that solicit them to showcase skills or approaches they learned in Computer Studies. Attempting such projects defies the main objectives of the Computer Studies syllabus and is therefore unacceptable. Furthermore, teachers are also recommended to discourage learners from the same centre from working on the same project topics or ideas. Creative and unique project topics or ideas will stimulate learners to develop innovative project end products while promoting independence.

Specific sections

a. Description of the problem:

The mark a candidate can achieve is often linked to the problem definition. The candidates need to describe the problem in detail and, where this is done correctly, enables them to score highly on many other sections. This is an area for improvement by many candidates.

b. Objectives:

The Objectives section is a vital pinnacle of the entire project. The Business and Computer related Objectives should be SMART (Specific, Measurable, Achievable, Realistic and Timeous). It benefits the learners in significant ways if the teacher guides them intensively in setting up SMART objectives, as these determine the quality of the entire project. Remember, the learners are most likely doing this for the first time, and it may take time and effort to grasp the concept well enough. In most cases, poorly outlined objectives mean that even if the project takes off, the end product will also be of poor quality. The converse is also true.

c. Description of existing System:

Candidates need to provide details of how to input, process, output and store data in the existing solution. When describing the existing solution, the candidates must maintain the context of the problems identified in section 1.

d. Description of other possible solutions:

Most Centres were not sufficiently describing the possible solutions. Many only listed, defined and evaluated (giving advantages and disadvantages) other possible solutions. It is required for candidates under this section to provide a description of possible solutions and how they can be used to address the problems stated in section 1. An in-depth description of a minimum of 2 solutions, including the proposed solution, is expected.

e. Action Plan:

The action plan should, in all instances, be related to the objectives, and the Gantt chart should reflect what is set out in the action plan. A detailed description of each stage should also be included. Like in yester years, it was a common pitfall that the Gantt chart presented did not correctly depict the time spent on the various stages as shown in the detailed action plan. It was also expected that some candidates did not provide a detailed description of what each stage represented in the action plan covers and, therefore, could not score full marks even if the correct Gantt chart was provided. Furthermore, this year plagiarism was rife in this section. Teachers should be notably more vigilant.

f. Hardware and software requirements:

The hardware and software requirements sections often lacked sufficient detail. At least two reasons, why such a hardware or software, were selected in the context of the proposed solution are expected. Suppose the reasons provided under these sections easily fit into another project, in that case, they are likely not in the context of the proposed solution and therefore do not deserve full marks.

It is also essential for teachers to be extra vigilant with these sections, as plagiarism is rife. Teachers are encouraged to ensure candidates provide specific hardware and software requirements rather than general hardware or software requirements. This way, plagiarism will be easy to identify and discouraged.

g. Design of method of solution:

The Design Method of Solution section requires learners to clearly show how the learner designed each module of the system. A link from the Separate Modules section should be used to simplify the candidates' work. There should be clear evidence of all modules, tables, forms, relationships, design view of queries, reports of the proposed solution etc. The entire system should be covered, including the Main Menu. Most candidates did not have the algorithms and relationships between database tables.

h. Programming code:

Where programme code/macros are used, the candidates should annotate these to score two or more marks. Programme code/macros must relate to the candidate's solution. If a candidate uses a spreadsheet to solve

their problem, then full details of the formulae, links and any macros should be included. Centres may wish to know that using modules in a database package should consist of using linked tables or relationships. Similarly, when using spreadsheet modules can be achieved by exporting data from one worksheet to importing it into another spreadsheet, i.e. the spreadsheets are linked together. Centres might wish to encourage the candidates to use validation checks, lookup tables and what-if analysis.

Provide programming codes for a complete solution (each module with all its tasks as in section 7). Codes must be in any programming language for candidates to earn full marks. It was clear that programming is not practically being covered by most of the centres. Teachers must ensure that candidates get hands-on experience in programming as this will help them in paper 2 of AS level.

i. Testing:

Testing should include a complete test strategy with expected results, which can then be compared with the actual results, and we would also expect to see labelled printouts which match the test strategy.

Many candidates did not produce a test strategy by which the success or failure of their project could be evaluated. This will make it easy to evaluate the success or failure of the project in achieving its objectives.

j. User documentation

User documentation should be CLEAR. There are several guides on what should be included in the user documentation. It should have a separate front page, index, introduction, problem description, etc. User documentation should guide the user STEP BY STEP on how to use EVERY FEATURE AND BUTTON, etc., of the proposed solution.

Candidates at some centres are providing instructions on how to create creating a database instead of using the system as required by the users. Such work is not creditworthy.

As we advance:

Both seasoned and new teachers are advised to familiarise themselves with the proper assessment criteria interpretation and assessment methods used for the project work before marking the projects.

Try to reach out to your experienced peers and constantly challenge yourself to learn and improve. Good teachers avoid professional isolation and should seek help from more experienced teachers or subject advisors.

Collaboration among peers is still encouraged as it curbs the challenges of space and time. Face-to-face workshops and online collaborative methods should be used more often.

Conclusion:

Areas of relative weakness in the candidate's documentation include setting objectives, hardware requirements, software requirements, programming code, testing and evaluation. The overall standard of the project work and internal project moderation was acceptable. However, some areas still need to be addressed as soon as possible to improve the quality of projects and assessments. Both teachers and students should be more vigilant towards plagiarism. There is still room for improvement in both coursework and assessment quality.

DESIGN AND TECHNOLOGY

6187 Paper 1

General Comments

This year, 2022 was the third Examination on this syllabus. The syllabus was well developed by the NIED in collaboration with CIA and was approved by both institutions. All this was done to upgrade the level of Education in Namibia. Therefore, the two institutions with their teams should be applauded for the exceptional work done to improve the living standards of the Namibian Child.

Thanks, should also go to other role players like the entire Ministry of Education, Regional Offices, Schools, Communities and of course the Candidates who wrote this examination for the first time.

Very good responses were received from the centres regarding the quality and standard of the question paper. It could be well interpreted regarding the style, language and graphics.

From the responses of the candidates on the questions, there were no problems answering the questions, although in a few cases a follow-up question was misinterpreted. However, good responses were given for certain questions and candidates could score good marks.

Evidence also showed that quite a few candidates did not have the knowledge to answer certain questions successfully and some did not attempt certain questions. This situation can only be solved when more training is given to teachers on how to teach the syllabus successfully. It can illuminate this situation. By the spread of marks for this question paper, it looks acceptable, but there are a lot of areas which needs to improve. It should also be mentioned that this year one could really see the abilities of the candidates.

Section A consisted of compulsory short questions across the syllabus. In some cases candidates scored good marks, but in most cases improvement is needed. This can only be done with more training to the teachers.

This year we had 284 candidates in comparison to the previous year's 362, a decrease of 78 candidates. But we believe the number of entries will increase in 2023

Comments on specific questions

Part A

Answer the questions from Part A in the spaces provided.

1 (a) Name two types of safety equipment that must be used when operating the soldering iron.

Overall this question was answered well and most candidates scored maximum marks.

Possible answers:

- 1 Goggles
- 2 Leather gloves
- 3 Safety mask
- 4 Leather
- 5 Apron/overall
- 6 Safety boots

 $[Any 2 \times 1 = 2]$

(b) Use the possible answer given in brackets, the material that can be joined using soldering method. [acrylic, brass, teak, hardboard]

Most of the candidates scored maximum here.

Answer:

brass [1]

(c) State what is meant by each safety symbol shown below.

This question was answered very well and candidates scored good marks.

Possible answers:



High voltage / electric shock hazard / danger electricity/Lightning



Flammable / fire hazard/fire

 $[Any 1 \times 1 = 1]$

2 Complete Table 2. by naming each tool.

Most of the candidates could not identify all three tools.

Possible answers:

Marking gauge [1]
Micrometer/ measuring guage [1]
Odd legs / odd leg calipers / Jenny[s] calipers. [1]

3 Suggest three ergonomic features in the design of the remote control and safety.

This question was answered very well by most candidates and scored maximum marks.

Possible answers:

Award 1 mark for each ergonomic feature up to a maximum of 3:

buttons easy to see [1] comfortable or rounded shape in hand [1] appropriate size to fit hand [1] colour-coded buttons for ease of operation [1] rubber buttons for better selection [1] each button labelled [1] very light plastic used [1]

[Any $3 \times 1 = 3$]

4 State what is meant by the arrow lines around the number 2

Most of the candidates scored maximum marks.

Answer:

recycled [1]

5 (a) Evaluate the rugby ball holder in terms of stability

Only a few candidates could score good marks here.

Possible answers:

- Rugby ball holder with a hollow for the ball to fit firmly.
- The wider the base of the holder, the more stable
- The holder has a low centre of gravity
- Gravity prevents the holder to topple over when a force acts upon it [Any 1 x 2 = 2]

(b) Use sketches and notes to show how the rugby ball holder could be made. State **one** suitable process.

Most of the candidates scored good marks, although some of the sketches lacks application of drawing skills. Possible answers:

(Award 0–3 marks depending on accuracy of sketch and notes). Suitable processes – injection moulding/vacuum forming/press forming

[3]

6 Fig. 5 shows the end of a piece of wood. Two holes will be drilled at

The centres shown.

Add to Fig. 5 to show a drilling jig/templet that could be used to make sure that the holes are drilled accurately.

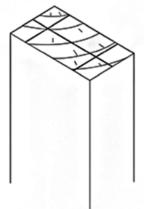


Fig. 5

(Accept genuine, pre-manufactured drilling jigs/templates).

Template with 2 holes drilled

(2)

(1)

Located against 1 end OR edge (1)

[4]

7 Give two benefits of using the die casting process to make products.

Any two benefits of die casting:

Located against 1 end AND 1 edge

intricate designs possible / reusable moulds /

little or no machining necessary / fast process / identical multiple

parts / mass production possible / not a difficult process /

require less energy / inexpensive method

[Any $2 \times 1 = 2$]

8 (a) Name the process by which the curved parts of the chair are shaped.

Only a few candidates could score full marks here.

Answer:

Steam bending / laminating

[1]

(b) Give one benefit of this type of process when making the chair.

A fair number of candidates scored good marks here.

Possible answer:

Fewer joints to construct / sturdier construction / attractive curved appearance / less waste / more reliable in stability [1]

9 (a) Give two advantages of using carbon fibre reinforced plastic (CFRP) rather than steel for the car shell.

Most of the candidates scored maximum marks.

Possible answer:

Lightweight / greater fuel economy or speed (as lighter weight)/ environmentally more friendly / does not corrode / more suitable for small production runs / less dense / higher strength—weight ratio / reflect heat instead of absorbing heat / much cheaper than metal [Any 2 x 1 = 2]

Do not accept 'more impact resistant', 'easier to mould/ shape', 'stronger'

(b) Give two reasons why aluminium would be used to make the car shell.

Most of the candidates scored maximum marks for this question.

Possible answers:

Light weight and durable /strong / easier to shape /corrosion free /attract customers

[Any 2 x 1 = 2]

10 (a) Name a suitable plastic that could be used to make the container.

Only a few candidates could give the suitable answer:

PossibleAnswer:

Polystyrene/polypropylene / (styro-foam)

[1]

(b) (i) Give **one** advantage of using a plastic for this type of container.

Most of the candidates scored full marks here.

Possible answers:

Keeps food hot / can be moulded quickly / one-piece production / hygienic/ lightweight / produced in large quantities / water proof [1]

(ii) Give one disadvantage of using a plastic for this type of container.

Most of the candidates scored maximum marks.

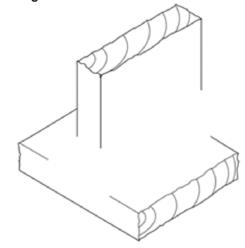
Possible answers

Can produce litter / cannot be recycled / does not decompose / breaks easily

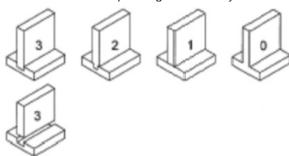
[1]

11 Complete Fig. 10 to show a through housing joint.

A fair number of candidates scored good marks, but lacked Drawing skills. Possible answers:



Award 0-3 marks depending on accuracy of sketch.



[3]

12 Fig. 11 shows two simple circuit diagrams, A and B, for lighting a light emitting diode(LED)

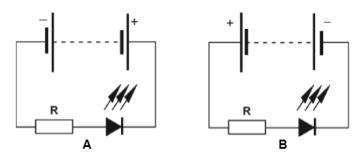


Fig. 11

(i) State which one of the circuits, A or B, has been connected incorrectly. An average number of candidates scored full marks.

Answer:

В

[1]

13 Fig. 12 shows a dog house.



Fig. 12

Write four specification points for the house shown in Fig. 12

Most of the candidates scored maximum marks here.

Possible answers:

- big enough to fit dog size
- door enter and come out easily
- it must be neat and attractive
- it must be made from suitable material (wood / plastic)
- must be cost effective
- must give shelter and protection
- weather resistant
- entrance should not have a door

[Any 4 x 1 = 4] **[40]**

14 Design Communication

Fig. 13 shows a isometric drawing of a wooden frame for a fire screen. Material dimensions: 50 mm × 20 mm.

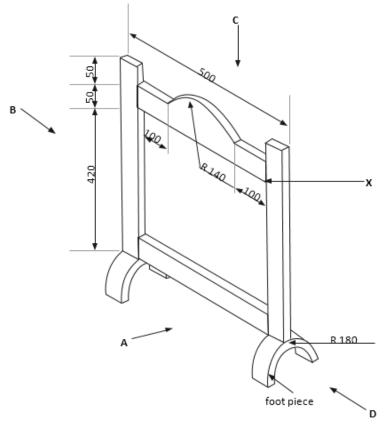


Fig. 13

(a) Draw and construct to a scale 1:2 showing all hidden detail:

	(i) The front view indicated by A	[12]	
	(ii) End view indicated by D	[10]	
	(iii) Top view indicated by C	[8]	
(b)	Insert four dimensions, applying the SANS code, to the drawing	[8]	
(c)	 The semi-circular foot pieces of the fire screen are produced from plywood (5ply). Produce a sketch of one-foot piece, as seen from the direction of arrow D, and render it to look like plywood. 	[7]	
(d)	Draw an exploded freehand sketch of a joint that could be used to join corner X. Add rendering to the sketch.	[8]	
(e)	Use sketches and notes to show a design for a logo for the company, FURN FOR NAM, which manufactures the fire screens.	[10]	
	Quite a number of candidates attempted this question. A few of them scored good marks, while		

the others did not show any drawing skills therefore scored very low marks. The answer to this question follows:

(a)(i)		(a) (i) Front View Front view shown Front view drawn correct to overlay Suitable Join Shown Joints shown in hidden detail Line work correct according to SAN S Curve drawn correct (ii) End Elevation End Elevation drawn End Elevation drawn correct to Overlay Joints shown in hidden detail Foot piece drawn correct Line work according to SANS (iii) Top view Top view drawn Top view drawn correct to overlay	(2) (2) (2) (2) (2) (12] (2) (2) (2) (2) (2) (2) (2) (2) (2) (2)
(b)	Four dimension according to SANS	Joints shown in hidden detail Line work shown correct according t SANS Dimension	(2)
(5)	1 our dimension according to OANO	Four dimension shown Correct according to SANS	(4) (1) [5]
(c) 5-ply		Foot Piece Five layer shown Five layers rendered correct	(2) (5) [7]
(d)		Joints Suitable joint shown Shown in exploded view Tenon Shown mortise shown Rendering shown on both pieces Suitable joints include: • mortise and tenon • dowel joints • Lamelo joints	(2) (2) (2) (2) [8]
(e)	Logos The design should include the following: Shape of the design Style of the design Size of the letters Colour Trade mark Overall dimensions of logo Lettering accurately done Quality of design	L Convey information using elementary design skills M Convey information using appropriate design skills H Convey information using 7 - 1 Appropriate, precisely and concisely	6

15 Resistant Materials

- (a) Give two benefits of flat-pack furniture for:
 - (i) the consumer

Most of the candidates could not answer part of the question, because They do not know the term 'flat- pack', therefore scored low marks.

The answer:

Any two benefits: Lower costs than ready assembled furniture / available for immediate collection / satisfaction of

Assembling at home / easier to transport/ easy to repair /easy to access/competitor costs

 $[Any 2 \times 1 = 2]$

(ii) the manufacturer.

In this part of this question most of the candidates scored maximum Marks, unbelievable.

Possible answers:

Any two benefits: Less storage space required / fewer manufacturing processes means quicker production / competitive costs.

 $[2 \times 1=2]$

(b) Use sketches and notes to show how the knock-down (KD) corner blocks could be used to join the top to one side of the computer desk.

Only a few candidates could answer this question correctly. The rest did not know what a corner block is.

Answer:

Recognised KD fitting
corner block
At least 2 corner blocks
[1]
Positioned
Added notes
[1]

Award 1 mark for corner block that would work but is inappropriate size. Notes to include, e.g. relevant sizes, types and lengths of screws, spacing of corner blocks.

(c) Use sketches and notes to show how the keyboard shelf in Fig. 14 could be made to move in and out. Include details of materials and constructions used.

Most of the candidates who answered this question scored good marks.

Answer:

Accurate sketch of practical idea, e.g. pre-manufactured component runner or use of grooves [cut or applied]. [1–2] Materials [1] Constructions [1]

For 2 marks, sketch of pre-manufactured component runner must be drawn accurately. Award 1 mark for sketch if not accurate or for a housing joint into which complete thickness of shelf inserts. Notes to include, e.g. sizes and types of materials used. Grooves to be cut out or applied include width and depth Dimensions.

Accept: sliding rails/ extension rails/ telescopic rail [4]

(d) Fig. 15 shows a desk tidy made from plastic.



Fig.15

(i) Give three specification points for the desk tidy.

Most of the candidates scored good mark for this question.

Possible answers:

3 specification points: store a variety of items/ be attractive/ allow for easy access of items/ be stable/ fit specific location/ easy to move/ compact/ easy to clean/ low cost [Any 3 x 1 = 3]

(ii) Complete the statement by adding the correct material from the list below:

Thermosetting plastic, manufactured board, carbon steel, composite material

Most of the candidates scored full marks here.

Answer:

Carbon steel'.

(e) Fig. 16 shows details of a table football game.

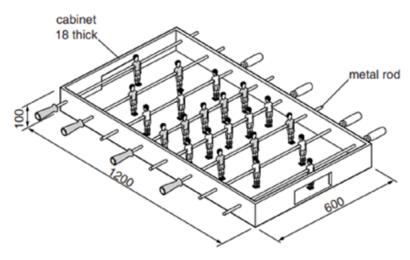


Fig. 16

(i) The metal rods could be made from Ø10 mild steel or aluminium.

Choose either mild steel or aluminium and give a reason for your choice. Chosen material with reason:

Most of the candidates scored full marks in this question.

Answer:

Mild steel: stronger, less likely to bend, cheaper, durable

OR

Aluminium: lighter, does not corrode, needs to finish

[2]

(f) When pulled and pushed, the rods cause the holes in the side of the cabinet to become worn and enlarged.

Use sketches and notes to show how this problem could be overcome. Name any materials used Quite a number of candidates scored full marks here and some of the scored low marks to zero Some form of insert/bush/sleeve/plate 0-2

Materials named. Metal or plastic 'Not rubber.' 0–1

[3]

(g) Fig. 17 shows a metal rod that will be attached to a wooden handle by means of an epoxy resin adhesive.

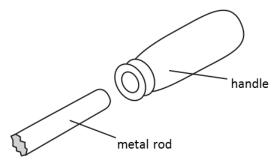


Fig. 17

(i) Describe how an epoxy resin adhesive would be prepared and applied.

Most of the candidates could not answer this question correctly.

Answer:

Epoxy resin mixed in equal quantity with hardener 1 Epoxy resin applied to both parts and held while resin sets [2]

(ii) Describe how polymorph could be used to determine the shape of the handle.

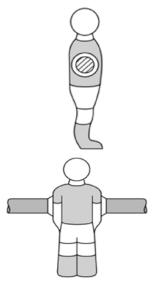
Most of the candidates could not answer this question correctly And scored very low to zero marks, because they did not know what polymorph was.

Answer:

Add hot water to granules of polymorph to soften them 1 Remove from water and wrap it around the metal rod 1 Mould to shape of hand grip. [2]

(h) (i) Fig. 18 shows one of the table football game players and the metal rod to which it is attached. The players are made from injection moulded plastic. Add sketches and notes to Fig. 18 to show how the player could be fixed to the metal rod without the use of adhesive.

Only a few candidates could answer this question correctly, while others tried, but could not score maximum marks.



Answer:

Use of grub screw, pin, rivet 0–1 Technical accuracy of sketch and added notes 0–2

[3]

(ii) Fig. 19 shows a cross-sectional view of an injection moulding machine.

Complete table 2 below to give the stages in the injection moulding process.

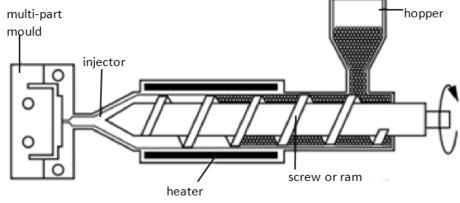


Fig. 19

Accept any valid intermediary stages given by candidates

[4]

(iii) Explain why the injection moulding process is only suitable when manufacturing in large quantities.

Only a few candidates could give suitable answers.

Answer:

Cost of tooling is very expensive to produce 1 Large quantities are needed to recover the costs [2]

(iv) Name a process that could be carried out in a school workshop to produce the players using aluminum.

Most of the candidates answered this question correctly.

Answer:

[Sand] casting. [1]

(v) Use sketches and notes to design a scoring system that could be used during a game of table football. The scoring system must:

Most of the candidates scored good marks in this question, however the drawing skills can improve.

The scoring system must:

- · be fixed to the cabinet;
- · record a maximum of five goals scored at each end. Include details of materials and fittings used.

Scoring system must meet spec points:

Use of rods/sliding counters, flip cards or similar to show score 0-2

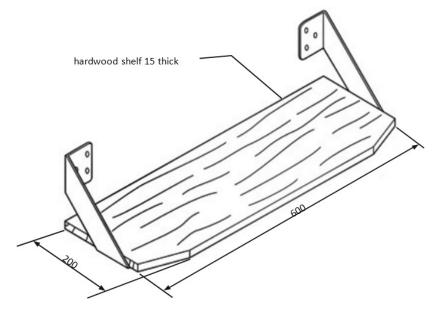
Fixed to cabinet 1

Record maximum 5 goals scored 1

Materials and fittings used 0-2

[6]

(i) Fig. 20 shows a hardwood shelf supported by two end brackets. The brackets could be made from acrylic or aluminium.



(i) Give two benefits of using a template to mark out the shape of a bracket.

This question was answered fairly by most candidates.

Possible Answer:

Accurate guide/ quicker/ more accurate/ easier to mark out on paper/ card and transfer/ can be used as a model/ wastes less material [Any $2 \times 1 = 2$]

(ii) Explain why a template would need to be made from wood or metal rather than card or paper when marking out large quantities of brackets.

Only a few candidates scored full marks here.

Answer:

When large quantities are to be marked out a paper or card template would not last. 1 Therefore a resistant material that would stand up to wear is required. [2]

(iii) Acrylic and aluminium are materials that can be self-finished. Explain what is meant by the term 'self-finished'.

A few candidates scored full marks here, but some of them did not know

What 'self finish' mean regarding metals.

Answer:

Acrylic and aluminium are materials that can be self-finished. Explain what is meant by the term 'self-finished'. Self-finished means no applied finish 1

The material can be cleaned and buffed to a high quality

[2]

(j) Fig. 21 shows the shape of one bracket marked out on sheet material.

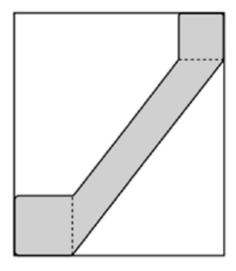


Fig. 21

You may choose to make the bracket in either 4 thick acrylic or 1.5 thick aluminium. Use sketches and notes to show how one bracket could be cut out by hand and the edges made smooth on the material of your choice. Name all the tools and equipment used.

Chosen material

Most of the candidates scored fair marks here, but some could not demonstrate proper drawing skills.

Aluminium Cut out using combination of: Abrasive file saw, tin ships, junior hacksaw 0–2 Edges smooth using files and emery cloth 0–2 Tools and equipment named 0–1

*OR

Acrylic Cut out using coping, Hegner, scroll, band, tenon saw 0–2 Edges smooth using files and wet and dry paper 0–2 Tools and equipment named 0–1 [5]

- (iv) Use sketches and notes to show how one of the bends could be produced when the bracket is made from:
 - 4 thick acrylic;

Only a few candidates scored full marks. The other, evidently, had only a little knowledge of the process.

Answer:

Bending acrylic: strip heater/line bender 1 use of former 1 method of retention 1

[3]

(iii) 1.5 thick aluminium.

Here the candidates did better and scored good marks.

Answer:

Bending aluminium: use of folding bars, vice and scrap wood 1 use of former 1 method of force: mallet or hammer and scrap wood 1 [3]

(k) Explain why round head screws rather than countersink head screws, would be used to screw the brackets to the wall when the brackets are made from 1.5 thick aluminium

Only one or two candidates could give a correct answer. The others could not interpret the question correctly.

Answer

Countersink head screws remove thickness from the material making it too thin. 1 Round head screws make no impact on thickness of material and support the material. [2]

[60]

16 Technology

Fig. 22 shows the rear derailleur gear on a cycle with a close up view of the gear cab.




Fig. 22

(a) (i) Name the force that is applied, when manufacturing the inner gear cable to keep the strands of the cable in position

This question was answered well by most of the candidates.

Answer:

Torque or /torsion/.twisting

[1]

(ii) Give two benefits of using a nylon lining.

Most of the candidates scored good marks for this question.

Answer:

Benefits of the nylon lining could include:

- 1 Reduce friction
- 2 Reduce the amount of lubrication required
- 3 Prevent water getting to inner cable
- 4 Prevent inner cable rubbing on outer
- 5 2 × 1 marks for suitable benefits

[2]

(iii) Explain why small radius bends should be avoided in the gear cable.

Only a few candidates could give a suitable explanation.

Answer:

Small radius bends will restrict the cable and prevent efficient movement of the inner cable. Permanent distortion of the outer cable could result.

Possibility of cable snapping. / break

[2]

(iv) Explain why steel is used for control cables on a cycle.

Most of the candidates could give a correct explanation and scored full marks.

Explanation should mention that steel is durable, ductile, strong in tension, can bend and is able to return to same position. Low cost material that can also be recycled after use.

[2]

(v) State the force being used when a control cable is operated.

Most of the candidates give a correct answer

Tension / pull force [1]

- (b) Hydraulic systems are now used for many applications rather than a control cable.
 - (i) State the force created in a hydraulic system.

Only a few candidates could score full marks here.

compression. / push force [1]

(ii) Fig. 23 shows the speed change lever on a wood turning lathe.

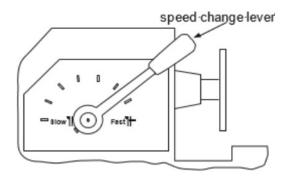


Fig. 23

(iii) On the speed change lever in Fig. 23 show the position of the Load, effort and fulcrum.

It seemed that most of the candidates did not understand the sketch and could not identify the parts correctly.

Answer

Effort – speed change lever

Fulcrum - axel

Load – around the axel [3]

(iv) State the order of lever used

Most of the candidates could score the full mark here.

Answer:

Second order/class lever [1]

(c) (i) Choose from the terms below to complete the table.

Bevel gear/ idler gear / rack and pinion / worm gear

Only a few candidates could score full marks. The rest rest varied from 1 - 2.

Answer:

Requirement	Method
Transfer drive through 90° with no change in speed	bevel gear
Provide a large reduction in speed in a small space	worm gear
Make driver and driven shafts rotate in the same direction	idler gear

[3]

(ii) Fig. 24 shows a piece of rod with a square thread cut into it.

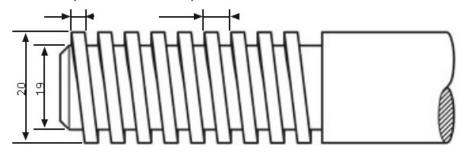


Fig. 24

State the pitch of the thread.

Only a few candidates answered correctly.

Answer:

Thread pitch is 3 mm. [1]

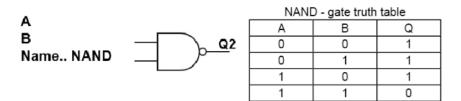
Fig. 25 shows two logic symbols

(iii) Write the name under each symbol.

Only a few candidates attempted this question and could score at least 2 marks



NOR - gate truth table					
Α	В	Q = A + B			
0	0	1			
0	1	0			
1	0	0			
1	1	0			



 $[2 \times 2 = 4]$

[1]

- (d) A catalogue describes two capacitors in the following way:
 - electrolytic capacitor 3300 μF 30 Vdc \pm 20% ceramic capacitor 100 pF 50 Vdc \pm 10%.
 - (i) Explain what is meant by 30 Vdc and 50 Vdc in the description the capacitors.

Most of the candidates could not answer this question correctly.

Answer:

The marking on the capacitors is the voltage (dc) [1] which should not be exceed when connected to a circuit [1] [2]

(ii) State why the electrolytic capacitor value is likely to vary more from its stated value than the ceramic capacitor.

Only one or two candidates could score marks here.

Answer

- It will vary more because the tolerance is greater/ the electrolytic gap is smaller

(iii) Name the discrete component used with a capacitor to produce a delay in a circuit.

Most of the candidates scored the mark here.

Answer:

Resistor, . [1]

(e) Fig. 26 shows the initial design for a scaffold to give safe access while building work is carried out.

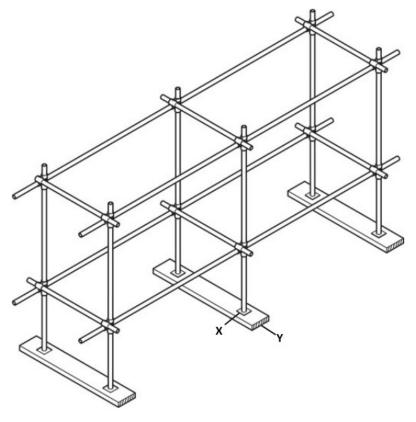


Fig. 26

(i) Name the type of structure used in scaffolding.

Most of the candidates scored the mark here.

Answer

Scaffolding is a frame structure

[1]

(ii) Draw on Fig. 26 three additional scaffolding poles to make the structure rigi and safe from collapse.

Most of the candidates could not add the additional poles correctly.

Answer:

Each face of the structure to be made rigid, minimum of three poles.

1 mark for each pole in the correct position.

[3]

(iii) Explain the purpose of features X and Y at the base of the scaffold.


Most of the candidates could only score 1 mark here.

Answer.

X and Y are to spread the load of the scaffold [1] and prevent it from sinking into soft ground.

They can also be used for levelling on uneven ground.

[1] [1] (f) The guide fence for the saw is held securely in place by a cam levershown in Fig. 27.






Fig. 27

Explain why cams are often used where frequent adjustment is necessary.

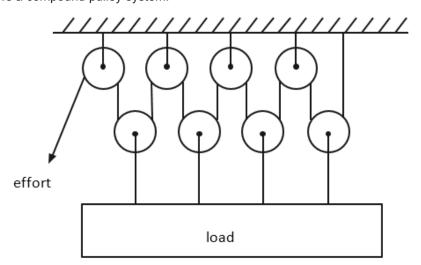
Most of the candidates scored at least 1 mark here. Answer

Factors will include:

- Cams allow for quick adjustment /
- · frequent adjustment
- · Limited movement needed
- · Positive locking action is possible

No tools required

(g) Fig. 28 shows a compound pulley system.



- (j) State the mechanical advantage of the pulley system.
 - Mechanical advantage of the compound pulley is 8/1 = 8

[1]

[2]

- (i) Calculate the pulling force necessary to raise a load of 1.5 Kn
 - None of the candidates could score marks here. Answer $1.5\,\mathrm{kN} = 1500\,\mathrm{N}$ / $8\,[1] = 187.5\,\mathrm{N}$, [1] or $0.1875\,\mathrm{kN}$

[2]

(h) Fig. 29 shows a push switch that could be either PTM switch or a PTB switch, the two types are identical in size and colour.

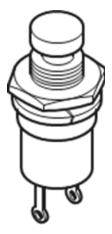


Fig. 29

Use Sketches and notes to explain how the switch action can be identified using a multimeter on a resistance setting.

Only one candidate could score some marks here.

Answer

Leads from multimeter connected to terminals of switch

- With switch not pressed
- Reading of close to zero will indicate a PTB switch
- Reading of '1' will indicate a PTM switch
- With switch pressed
- Reading of close to zero will indicate a PTM switch
Reading of '1' will indicate a PTB switch

[1]

(i) Fig. 30 shows three types of connecting wire that could be used to connect a switch to a circuit board



Fig. 30

(i) State which type of connecting wire is the most suitable

Most of the candidates could answer this question correctly.

Answer:

The most suitable is 7 / 0.2 equipment wire

[1]

(ii) Give one reason for your choice of connecting wire.

Most candidates could a correct reason, and scored the mark for this question.

Answer

This wire is insulated (1) and is flexible enough to allow some movement when the switch is positioned (1).

[1]

(iii) Use sketches and notes to describe the stages in soldering a connecting wire to a switch terminal.

Candidates scored some marks for the description, but not full marks.

Answer:

Stages in soldering could include:

- Wire stripping
- Twisting strands
- · Fitting to terminal
- Cleaning tip / tinning soldering iron
- Tinning the wire / switch terminal
- (i) Positioning soldering iron to touch both terminal and wire
- (ii) Waiting for joint to heat.
- (iii) Feed solder into joint
- (iv) Allow to cool
- (v) Cut off surplus wire

[4]

(j) Fig. 34 shows a method of connecting a number of wires on a ribbon cable to a circuit board.




Fig. 31

Give two advantages of using this method rather than soldering individual wires to the circuit board.

Most of the candidates scored maximum marks here. Answer:

Advantages will include:

- Pins are easier to fit into circuit board than individual wires
- Can be rapidly connected / disconnected
- There is a notch on socket for correct orientation
- No danger of individual wires breaking.
- Saving time [Any 2 × 1= 2]

(k) Fig.32 shows a conveyer belt in a supermarket checkout area. The belt keeps going until an item of shopping blocks the path between the light source and an LDR on the other side of the conveyer belt.

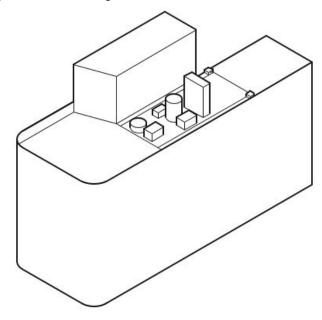
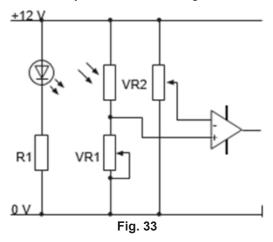


Fig. 32

Part of the operating circuit for the conveyer belt is shown in fig. 33



(i) Calculate the value of R1 that should be used to allow the high intensity LED to draw a current of 40 mA. The forward voltage of the LED is 3.4 V

Only a few of the candidates could do the calculation correctly.

Answer:

Use of forward voltage in calculation 12 – 3.4 = 8.6 V, 1 mark. Correct use of ohms law formula R = V / I = 8.6 / 0.04, 1 mark 215 Ω , 1 mark

[2]

(ii) The operating uses a CA3140 operational amplifier to compare the voltage from the LDR potential divider with a reference voltage provided by VR2 potential divider. Explain what is meant by 'potential divider'.

Candidates did not attempted this question, because it seems that the term 'potential divider was unknown to them.

Answer

Explanation to include:

- Resistors connected in series
- Voltage is divided in proportion to the value of resistors

[2]

(iii) Explain the operation of a voltage comparator.

Candidates did not attempted this question, because it seems that the term 'comparator' was unknown to them.

Answer.

Description of voltage comparator to include the following:

If non-inverting input > inverting input the output will be high (close to supply) (1)

If inverting input > non-inverting input the output will be low (close to 0V) (1) One input is reference voltage and does not change the varying input comes from the LDR potential divider. (1) [3]

(iv) State two ways of changing the sensitivity of the circuit.

Most of the candidates could not score any marks here.

Answer:

Sensitivity of the circuit can be changed by:

- · Changing value of R1
- Altering the reference voltage at inverting input using VR2
- Altering the voltage at the LDR potential divider using VR1. 2

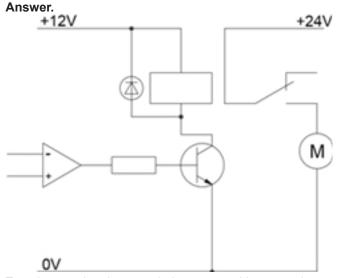
2 × 1 marks

[2]

(v) The high output of the CA3140 operational amplifier is +10 V with a maximum current of 10 mA, which is not enough to operate the motor.

Complete Fig. 38 to show a transistor circuit that will operate the relay to switch the motor on and off.

Most of the candidates did not attempted this question.



Transistor and resistor symbols correct, with connections correct 1 mark Emitter to 0V connection, 1 mark Collector to relay / diode, 1 mark

[3]

(vi) Give one reason for using a relay to switch the motor on and off.

Most of the candidates could not give a valid reason to this question.

Answer:

Reasons for relay use could include:

- Different voltages for control circuit and relay output
- Isolation of the two circuits
- · High current draw from the motor.

[1]

[60]

GENERAL COMMENTS

It could be observed centres used unprepared A3 answer sheets. DNEA always provide sufficient A3 answer sheets to centres and one could not comprehend the reason behind centres of which some are within close proximity of the DNEA would resort to using ordinary A3 paper sheets. This practise should be discouraged by all means because it creates suspicion among markers. (Suspicions in the sense that such A3 sheets could be used to hand in work that was done in advance and hand it in as if it was completed the on the day of the actual examination.) Hence it is important that centres comply with the instructions to candidates wherein the use of provided A3 answer sheets are clearly stated. The candidates did fairly well in 2022 compared to the candidates in 2021. Evidently one could realize that some teachers have put in effort to prepare the candidates for this examination. Few centres did not do well at all and it could be detected that this centres have been underperforming defiantly since the implementation of the current revised curriculum. On the other hand, teachers need more training on how to interpret and present the syllabus.

It is apparent that centres do not study and analyse examiners reports. This is evident in the fact that the same mistakes are repeated by the same centres this reports were directed to. Teachers should study the Examiner's Reports and familiarize themselves with the content of this important document, problem areas are pointed out to which attention should be given to.

This was the third year the syllabus was assessed and yet few centres did not perform as expected. Paper 2 is exactly a repetition of paper 3, but on a specific topic. That is why good marks are expected from all candidates.

Most candidates chose Question 2 (Resistant Materials), as well as Question 1 (Design Communication) which appeared to be much easier for them. Very few candidates opted to do Question 3 (Technology).

It is recommended that centres should make a thorough study of the syllabus and the assessment criteria to prepare the candidates well in advance for the examination, because candidates lost marks for little things like line work, shading, colouring, enhancing, evaluation, testing, dimensioning etc.

Centres should make sure that candidates are fully prepared and informed about the options available and make them aware of the syllabus requirements for each of these options.

Some learners use pencil to answer all the questions instead of using a black or blue pen. Almost 50% of the candidates did not number their questions. In the instructions to candidates, it is pointed out that the answers should be done on the provided A3 drawing sheets, it was not done by some candidates, they wrote in the official answer book.

Comments on specific questions

- (a) Most of the candidates answered this question satisfactorily, but there is still room for improvement in some cases. A few candidates could not list additional specifications but rather gave generic specifications. It was also expected of candidates not to give generic answers, for example, when referring to materials, a specific material should be identified (timber, plastic, metal is not good enough) and the reason why the specific material was suggested should be well documented, referring to its particular properties, uses, availability and environmental impact.
- (b) This part of the question paper was answered fairly well by all centers. Quite a few candidates could not give a correct answer and a range of miss matching of joining methods. candidates do not have the knowledge to distinguish between the correct method of joining parts together.
- (c) Candidates provided sketches of the required three ideas satisfactorily but could not include reasonable information by way of notes, labeling color enhancement, rendering and evaluation. It was expected of the candidates to evaluate each idea against the specifications. Some Candidates demonstrated a wider perspective of the potential problem and could propose unique and innovative solutions while also opening up the possibilities for further development.
- (d) Most candidates scored fairly good marks. Each idea should be evaluated and advantages should be stated to make the best choice for the final solution to be developed. The selection must be clear with a valid reason stated.

- (e) Quite a few candidates did well in this question, but there is still much room for improvement. Candidates should be able to give a final drawing or drawings by using different drawing techniques, pictorial, orthographic or isometric. Candidates were expected to detail their work by rendering and colouring and where there might still be some information lacking. Dimensions were supposed to be done in compliance with SANS requirements. Labeling, and notes should be used to produce a complete and well-illustrated presentation.
- (f) Most candidates listed materials without justifying that these materials were selected based on their properties. Therefore, the only way to select a material is by listing and evaluating these materials based on their properties. Instead of doing so, candidates listed many tools and equipment which is deemed irrelevant, because it was not required as part of the answer.
- (g) This part question needs much attention on how the school workshop can be used as practical class room. Candidates are required to demonstrate skills and knowledge during the presentation of practical's and should also expose candidate's knowledge on the available equipment and tools used as well as the safety aspect at the school. Most centers could not give clear answers to how to go about making the final solution in school workshop.

6187 Paper 3

GENERAL COMMENTS

FINDINGS

The quality of coursework for NSSCO 2022 has improved but more still needs to be done. Few mistakes are picked up from some centres. It is the wish of the DNEA that centres critically improve on the listed concerns encountered this year during external moderation.

- A need to make it clear to candidates what is expected for the analysis and the Design brief.
- Clear sequence for the sub-topics in the design folder needs attention from the teachers which is clearly laid out in the coursework assessment criteria form. It is recommended that Criteria for assessment of project form be given to learners to know the order of contents and how much marks they expect to receive, what they need to do at each stage and the extend they need to go in producing the design folder.
- Despite centres given direction on the previous year's report, mistakes are still persisting on the table of contents for some, centres.
- The teacher should ensure that all candidates submit their folders by the end of the second trimester to be evaluated since coursework covers 50% of the total mark for the assessment.
- It is not acceptable to see centres with ten candidates but where only six could submit their folders and the other two did not and no proof of measures taken to address the situation on time is shared with DNEA e.g.: management should be involved as well as schoolboard and parents of these candidates who did not submit their design folders and course work for the year. Such action must be taken way before coursework is submitted for external moderation.
- Centres have not been putting in the much needed efforts from the beginning of the Senior Secondary phase. The Design folder starts in Grade 10 and should be completed in the first term of Grade 11, yet folders submitted show that very little time was spent on them.
- Regional Office should give Continuous Professional Development (CPD) Programmes for teachers teaching Design and Technology. If possible, networking with DNEA, NIED and other regions with Senior Education Officers as well as relevant stakeholders should be initiated to have teachers capacitated and assisted on a regular basis.
- Marks were awarded slightly lenient which points to the need that teachers has to improve on assessing of coursework.

Once again, Regional Offices, principals and HOD's are pleaded to take the responsibility in ensuring that folders and projects are monitored throughout Grades 10 and 11. Towards the end of term 1 of the Grade 11 year, all folders should be internally moderated before the marks are dispatched to DNEA for external moderation. Once again, Regional Offices are implored to make sure that NSSC schools are provided with the necessary materials and tools on time for candidates to build quality products. DNEA is still concerned about centres' projects that are compromised by the lack of adequate resources. Example, a candidate indicated to make a tool box out of wood. Due to lack of materials, a candidate made the tool box out of card boards.

It is unacceptable to see candidates not submitting any folder or coursework and zero marks are given with explanations why learners do not submit while on the other hand no evidence or proof is shared and efforts done by teacher/HOD/ Principal Schoolboard / Regional Office (SEOs). Since the folder is supposed to be completed over a two-year time span it should not be done in one week's time which is the case at some Centres.

There is an improvement with regard to the submission of photographic evidence from the centres, as only marks are awarded for the quality of products by the centres. There were a few cases where candidates made poor problem selections and outcomes and showed little evidence of imaginative interpretation and creativity. The sample of work presented for moderation was suitable in most cases and centres generally applied the assessment criteria appropriately, although, in some cases, this was not at the correct level.

It is expected that all folders must include clear (colour) photographic evidence. Quality and quantity of photos matters the most as it gives moderators an informed decision when awarding marks.

COMMENTS ON SPECIFIC ASSESSMENT HEADINGS

Identification of a need leading to Design Brief

Most candidates clearly stated the problem to be addressed with the exception of two centres who only talked about the products they intended to make and not all gave a concise Design Brief. The degree to which candidates researched the design problem varied much from centre to centre. Candidates should be taught to complete adequate and relevant research in order to formulate a clear the Brief. The design brief for some candidates were too long covering most of the specifications. Design brief should therefore be kept short and to the point.

Research into brief resulting in Specification.

Often this research consisted simply of information on materials and constructions taken directly from textbooks, magazines, internet and other sources. Most information of this type is totally irrelevant at this stage of a design process and should be considered in the development stage when ideas have been explored.

If a model is made, the model should form the core of the specification. If this is not done properly, meaningful evaluation becomes difficult.

Candidates should do research into similar existing products as mentioned in the Design Brief and evaluate these products regarding cost, material, etc. Only then can the specifications be listed. These specifications must be relatively specific. Many candidates stated generic specifications like "it must be safe, must not be expensive, etc."

This research does not refer to materials and its properties. Most candidates included points of specification but of a generic nature which could be applied to any product. This section should give clear and specific requirements for the design outcome and for the awarding of marks.

Generation and exploration of ideas.

For this stage most centres lost a lot of marks. It is observed that some centres seem to be restricting candidates to specific projects. This came about when one centre has only candidates who made book shelves, study tables and shoe racks. It should be noted that it is left to the candidates to identify the problem and solve it in the way they see fit. Guidance from the teacher is however needed in this regard. Candidates are expected to show evidence of genuine design creativity and not copies from books and other sources. Candidates should include a wide range of different ideas enhanced by clearly annotated sketches. Too often candidates presented a few formal drawings that showed too little design capabilities and tended to follow a single concept. These ideas can be presented most successfully through sketches and candidates should be encouraged to include everything that comes to mind. Annotations should include comments as to how an idea might link to the specification.

Development of proposed solution

In this section of the folder the candidates most candidates did exceptionally well. Some centres mixed u the Development with the planning for production. The ideal situation is for candidates to take the chosen idea and make further detailed decisions on shape, materials and construction methods to be used in the final product. Most of the candidates showed different levels of presentation skills regarding layout, diagrams, labeling notes and the use of color/rendering of their work with some folders showing outstanding qualities. These candidates should be congratulated and centers are encouraged to continue producing such quality work. There were, however, some instances where it was not possible to follow the design work produced. There is lack of drawing skills as most of drawings at this stage are unfortunately of a quality that need improvement.

Planning for Production

Candidates should be encouraged to use a wide range of appropriate communication and presentation techniques in support of the different stages of the design process.

The working drawings still prove to be a major concern for most candidates. The teachers are therefore encouraged to teach learners to clearly draw a detailed planning showing an effective order for the sequence of operation. Sadly, some centres could not provide sufficient photographic evidence to substantiate the credibility of the folders. Some photographic evidence is just a mere posing activity and no real action is seen. This practice should be discouraged as candidates could end up losing marks as safety is never put into consideration when one is only posing for a photo at a machine

Product realization

Candidates should be congratulated on the wide range of materials used for their products. Photographic evidence showed

that some candidates were able to work on their own and able to work at an acceptable standard of construction and finish to the extent that the end product could be used. It could also be noted from the photographic evidence provided that some centres used materials not fit for producing quality products.

Testing and Evaluation

The candidates included photographic evidence to show the testing of the product, which is commendable. They are, however, encouraged to link the outcome of the original specifications and make objective judgements on the success of their products.

This section should also include suggestions for further modifications or possible future improvements. Therefore, centres are urged to ensure that specifications are fully evaluated and tested in this section, which will guarantee maximum marks for the candidates. For some centres, a questionnaire is used to gather views of others about the products without themselves stating the method used to find out if their products are working.

There are serious concerns regarding the marking of the design folders from some centres. Marks are allocated to leaners under some topics without justifications.

It is worth noting that there are centres who are doing exceptional well with the design folders. It is therefore advisable for centres who are experiencing difficulties with the folders to consult other centres for guidance.

DEVELOPMENT STUDIES

6136 Paper 1

General comments

The overall performance of the learners was lower compared to the previous year. However, there was a slight improvement for part-time learners. Most learners found it difficult to interpret diagrams, extract answers from the sources provided and right terminologies used in Development Studies. In addition, most learners found it difficult to master the content that is prescribed by the basic competencies of the syllabus, e.g. baby dumping. The use of sources should be emphasised during the teaching and learning process. Focus should also be given to the mastering of the subject content. It was observed that learners do not read instructions, could not start each question on a separate page or number the questions as they appear on the question paper.

1. (a) (i) Poorly answered.

Most learners could not link the dimensions indicated to the appropriate indicators.

Answer

A - Health

C – Standard of living [2]

(ii) Poorly answered.

Majority of the learners could define the term Multi- Dimensional Poverty Index.

Answer

A composite measure of the percentages of deprivations that the average person would experience if the deprivations of poor households were shared equally across the population. [1]

(iii) Well answered.

Answer

Examples of indicators used to measure economic development

- GNP
- GDP
- GDP per capita
- HDI
- Energy (use)
- Level of employment
- Increased exports
- GNI
- GNP per capita (Any 2) [2]

(iv) Poorly answered.

Learners confused the question with the benefits of a household when learners are sent to school.

Answer

How children regularly attending school reduce poverty

- Children regularly attending school learn about hygiene which makes them to understand on how not to get sick
- People are able to work regularly and earn an income
- They learn how to keep the environment clean and this will increase productivity because the environment is cleaner
- They can get good grades and go to university/acquire new skills to get well paid jobs/skilled workforce/they can also start their own businesses
- Increasing agricultural activities
- They will learn about balanced diet and this will help them to stay healthier
- They will learn about family planning which will lead to more money for each member of the family
- They will learn about gender equality
- They are able to participate in politics/decision making
- It enables women to be partners in development
- Will learn about proper sanitation to improve their health
- Will learn about the use of technology to enhance productivity

NB: they must be linked (Any 5) [5]

(b) (i) Fairly answered.

Some learners failed to interpret the graph. They only referred to the country with the longest bar.

Answer

Tunisia [1]

(ii) Poorly answered.

Most learners misinterpreted the term 'overall trend', hence they only referred to individual countries.

Answer

Increase [1]

(iii) Well answered.

Answer

Three key dimensions combined to calculate the HDI of a country

- Health/life expectancy
- Level of education/expected years of schooling/average years of schooling
- GNI per capita

Per capita income [3]

(iv) Poorly answered.

Most learners gave the general uses of clean water instead of focusing on workers and industrial production.

Answer

How increased access to a supply of clean water can increase the level of industrial development Makes it easier for women to work

Increase productivity

Used to clean the machine/to keep the working environment clean

Reduces the risk of workers not to get sick/not to contract water- borne diseases

(v) Fairly answered.

Some learners could refer to revenue collected and increased competition, for which they could score marks.

Answer

Advantages of privatising state owned enterprises

- More revenue from sales/more income
- It gives more choices to the consumers/variety of products
- Responds quickly to the change in demand
- Encourages competition which keeps prices low
- Improve quality of production/service/improves efficiency
- It leads to new innovations/ideas
- Lack of political interference (Any 3) [3]

[20]

[2]

[3]

2 (a) (i) Well answered.

Answer

- Common types of GBV
- Physical violence
- Sexual violence

(ii) Fairly answered.

Some learners could recall the contributing factors to GBV.

Answer

Factors contributing to GBV

- Sense of power, control and entitlement/low status of women
- Alcohol and drug (abuse)
- Victim blaming ideas/focusing on a person's dress/lifestyle
- Inequality between genders/ gender based stereotypes reinforce the inequality between gender
- Poverty
- Many boys are exposed to violence (Any 3)

(iii) Fairly answered.

Some learners could score marks by referring to basic actions that one can take once faced with gender-based violence.

Answers

Solutions to GBV

- Empowering girls and women
- Awareness campaigns/ educate people/workshop and training on sexual orientation
- Changing gender norms and social attitudes
- Transforming of gender equality/human rights/laws/and disability networks
- Report cases to the (police)

Poverty reduction

(Any 5)

[5]

(b) (i) Poorly answered.

Most learners only referred to throwing/abandoning of babies and did not use key words such as without care, danger or death.

Answer

Baby dumping is the abandoning of an infant without care/ exposing the baby to danger or death.

[1]

[3]

(ii) Well answered.

Answer

20 babies [1]

(iii) Well answered.

Answer

Reasons for baby dumping

- Unwanted pregnancy/rape/incest
- Fear of not able to continue with their studies
- Overwhelmed by the idea of parenthood/overwhelmed of being a mother
- Poverty/lack of money/no financial support from fathers
- Prostitution
- Lack of knowledge about family planning/contraceptives/lack of confidential access to means of contraception
- Prevalence of violence against women
- Post-parental depression/difficulty coping with the physical and emotional changes they are experiencing (Any 3)

(iv) Poorly answered.

Most learners failed to interpret the question properly and could only refer to crime or that it is illegal, which could not earn them any mark.

Answer

Why people are against abortion

People regard it as murder/socially not accepted

Religious beliefs/cultural/traditional beliefs

Encourage irresponsible sexual behaviour/ not to use contraceptives/not to take responsibilities for their action. (Any 2) [2]

(v) Poorly answered.

Most learners referred to the general effects such as increased death rate, infant mortality rate instead of referring to the negative effects of baby dumping.

Answer

Negative effects of baby dumping

- High risk of death
- Psychological effects on mental and emotions/stress/depression on women
- No birth registration
- Cause contempt, regarded by society/negative views from society
- Psychological effects on mental and emotions/stress/depression for the survived child
- Impact on the father's emotions
- Government must take care of unwanted babies/more money spend on foster care (Any 3) [3]

[20]

3 (a) (i) Well answered.

Answer

Selling meat/Kapana [1]

(ii) Fairly answered.

Some learners referred to the types instead of the source of energy.

Answer

Wood/charcoal [1]

(iii) Well answered.

Answer

- Services absent
- Electricity
- Access to tap water
- Proper toilets/no sewage disposal
- No waste disposal/dustbins

[3]

(iv) Fairly answered.

Most learners only referred to the informal settlement instead of the informal sector (business).

Answer

Why do people prefer the informal sector?

- They do not pay tax
- They can help each other/provide work
- They do not need qualifications/skills
- They do not have to pay high rent
- Easy to enter/cheaper to work from homes/anywhere/does not require a lot of money
- They do not have to pay workers/family members are doing the jobs
- No fixed working hours (Any 3) [3]

(v) Poorly answered.

Most learners could not give problems experienced in the informal settlement.

Answer

Problems experienced in informal sectors

- No regular salaries/low salaries paid/no fixed income
- They work for long hours
- Cannot do business in the evening because of no electricity/limited in the activities
- High risk of crime/promotion of illegal activities/victims of crime
- Exposed to diseases because of working in dirty environment/unhealthy working conditions
- They do not belong to trade unions/no protection from the law/goods confiscated by the police
- No job security and are vulnerable to extreme levels of poverty (Any 5) [5]

(b) (i) Poorly answered.

Most learners could not outline the effects of land pollution, but only provided generalised answers by stating environmental problems.

Answer

Negative effects of land pollution caused by the informal sector

- Causes a bad smell/ eye sore/untidy environment scaring customers away
- Attract flies that can spread germs/bacteria
- Leads to breathing problems/asthma attack
- Create breeding site for mosquitoes which can cause malaria

[2]

(ii) Fairly answered.

Most learners could recall basic services missing in the informal sector.

Answer

Ways to improve conditions in the informal sector

- Providing electricity/water/sewage disposal/dustbins
- Providing (cheap) loans/grants to set up/improve small businesses
- Proving training centres where people can learn skills
- Allowing people to trade freely on the street/not to disturb/harass them
- Providing government work schemes/self-help programmes/equipment.
- Improving security for traders/allowing them trade unions
- Provide (cheap) land/market area/stalls to set up business.

[5]

[20]

4 (a) (i) Poorly answered.

Learners had no idea of what grassroots development is.

Answer

Grassroots development is the process by which disadvantaged people organise themselves to improve the social, cultural and economic well-being of their families, communities/development which involves local people.

(ii) Poorly answered.

Learners could not identify the activity being done on the picture.

Answer

People are setting up a local fish pond/ construction of pond/for irrigation/pond for fish/earth dam [1]

(iii) Poorly answered.

Learners only stated general problems faced in implementing rural projects instead of marketing problems.

Answer

Difficulties with marketing

- Lack of transport/transport cost
- Lack of markets
- Lack of marketing skills/knowledge
- Lack of storage facilities

(Any 2)

[2]

(iv) Fairly answered.

Most Learners could give at least two advantages of grassroots projects.

Answer

Advantages of grassroots project

- Provide job opportunities/reduce unemployment
- Improve standard of living by providing their basic needs
- Local people can control the project
- Local people take pride of the project/feel its theirs/local support
- Use appropriate/simple technology
- Labour intensive
- It targets the poor/disadvantaged communities
- Does not require large sums of money
- Creates self-reliance/reduce dependency

(Any 4)

[4]

(b) (i) Poorly answered.

Most learners had no idea of what Green Revolution is.

Answer

Green Revolution means using new methods of farming to increase

Crop yields/get higher yields/using fertilizers, pesticides, herbicides and hybrid seeds.

[1]

(ii) Well answered.

Answei

Features of the type of farming illustrated in Fig. 4B

- Large amount of land used/big space
- Flat land
- Monoculture
- Straight rows
- Use of complex technology/tractors
- Use sprayers
- Use pesticides/herbicides

[3]

[1]

(iii) Well answered.

Answer

Reasons for the increasing of unemployment

- Machinery replace the people
- Poor farmers lose their land and become unemployed. (Any 1)

(iv) Fairly answered.

Most learners could score marks for suggesting environmental problems.

Answei

Environmental problems that might result from using the Green Revolution farming method

- Water pollution due to pesticides/fertilisers entering the water/eutrophication.
- Deforestation caused by the clearing the land using modern machinery
- Loss of biodiversity due to monoculture which is caused by the use of pesticides
- Soil erosion/degradation caused by overuse of land
- Air pollution because they use tractors that release harmful gases into the atmosphere
- Noise pollution coming from the use of machinery

[3]

(v) Poorly answered.

Most learners stated the general difficulties instead of focusing on economic difficulties faced by the farmers.

Answer

Economic difficulties farmers may face when using Green Revolution farming method

- The seeds need to be replaced every year which is costly
- The machineries are expensive to buy and maintain
- Farmers do not have enough money to buy fertilizers, pesticides, herbicides because they are expensive
- They need money to fence the land
- They need to use facilities every year
- They might lose their land because they cannot afford it
- Farmers might not be able to borrow money/they might have borrowed a lot of money and this will result into spending less on family (Any 4)

[4] **[20]**

Positive suggestions to the teachers

- Teachers must study the Examiner's reports together with their learners to avoid repetition of errors.
- Teachers must teach learners to write each question on a separate page, leave space between answers and to number questions correctly.
- Learners must be taught on how to interpret graphs, diagrams and tables.
- Teachers should put more emphasis on definitions of terminologies used.
- Teachers should also encourage learners to consider marks allocated to questions and to write their descriptive answers in point form rather than in a paragraph format.
- Teachers should put more emphasis on the command words that are used in the syllabus, i.e. describe, identify, explain, etc.
- Teachers must encourage learners to write clearly and neatly.

General comment:

The question paper was moderate and almost the same level as last year. However, there was a decline in the learners' performance. Learners managed to earn marks on questions which required them to extract answers from the source. Learners struggled to understand what the command words were asking them to do in most of the questions and failed to accurately read and interpret graphs.

Most learners could not cope up with questions on latest social issues or challenges such as Covid 19. However, they could cope with questions on topics that are regularly asked in the past papers e.g. Malaria case. Equal attention should be paid on all topics in the syllabus.

The numbering and spacing of questions is still a serious concern and it needs to be addressed seriously. Learners used figures to number their questions instead of the numbering in the question paper. Some learners instead of starting each question on a new page, they wrote parts of a question on a new page. Learners should practice more by writing topic tests and teachers should pay attention to numbering and spacing.

1 (a) (i) Well answered. Most learners copied the aim of HPP from the source.

Answer.

To eradicate poverty and wealth disparities in Namibia

[1]

(ii) Fairly answered. Some learners scored a mark. However, most learners failed to identify the president who implemented the Harambee Prosperity Plan and to spell his name correctly.

Answer:

- President Hage Geingob/ Hage/Geingob
- 2016
- (iii) Well answered. Most learners could extract the answer from the source.

Answer

The Plan failed to set targets for gender balance/ inadequate attention to gender issues.

[1]

(iv) Well answered. Most learners used the source to state the focus of the Plan on mothers.

Answer:

- To discuss women as their role as mothers/focus as mother
- To discuss women as their role as economic players/economic empowerment of women.
- To discuss how to reduce infant and maternal death
- Young women being key targets of development [2]
- (v) Poorly answered. Most learners misinterpreted the question and listed the pillars of HPP without describing them.

Answer:

- Effective governance and service delivery to sustain economic
 Development/job creation/poverty reduction/accountability and transparency/ strengthen anti corruption/discourage corruption.
- Economic advancement to make sure there is sustainable
 Economic growth/employment opportunities/elimination of corruption
- Social progression elimination of hunger poverty/residential land
 Delivery, housing and sanitation/ reduction in mother and infant's death/to ensure vocational and technical skills
- Infrastructure development proper supply of water, electricity, water, school, clinics, sewage systems, transport and telecommunication.
- International relations and cooperation to put policies in place
 Regional/national/international to ensure problem solving/ solidarity/
 Contribution to peacekeeping operations/support war against poverty/reduce climate change/to conserve the natural environment/foreign policy review (Any 3) [3]
- (b) (i) Poorly answered. Most learners failed to identify the pillars of sustainable development.

Answer:

- Economic Pillar
- Environmental Pillar
- Social Pillar/political

[1]

(ii) Poorly answered. Most learners failed to use their own knowledge to give reasons for ending poverty and hunger.

Answer:

- End hunger to achieve food security
- To promote sustainable agriculture
- To improve the quality of life/improve standard of living/ people to meet basic needs
- Increase production as people will have energy to work
- For people to live longer/high life expectancy

[2]

(iii) Poorly answered. Most learners gave the definition of sustainable development instead of sustainable agriculture.

Answer:

The production of food, fibre or other plants or animal products using farming techniques that protects the environment, public health, human communities and animal welfare/ use farming methods that are environmental friendly. [1]

(iv) Poorly answered. Most learners failed to explain the importance of Goal 13 (Climate Action). Most learners wrote the causes of climate change e.g. global warming.

Answer

- Avoid the impact of climate change/global warming/depletion of ozone layer
- To reduce drought and hunger/poverty
- Avoid flooding/ glacier (Ice) melting
- It calls for concrete steps to be taken by all sectors of society, e.g. government, businesses and industry to take urgent action to tackle climate change and its impacts.
- To reduce the emission of carbon dioxide and other greenhouse gases.

[3]

(c) (i) Poorly answered. Most learners could not extract the correct answer from the source.

Answer:

Economic progression

[1]

(ii) Fairly answered. Most learners scored a mark for a description of what happened to poverty but failed to give correct statistics.

Answer:

Decreased/dropped/declined from 18% in 2016 to 10% in 2022 /decreased by 8%

[2]

- (iii) Fairly answered. Some learners could identify ways in which exports promote economic growth.
 - Country will earn foreign currency/income from exports
 - Create job opportunities that will improve living standards
 - It creates close ties with other countries because they become trading partners
 - Improves infrastructures
 - It will create a favourable/positive balance trade.

[3]

(iv) Poorly answered. Most learners had no clue about challenges that the government faces when trying to achieve economic growth.

Answer:

- Reduce environmental costs pollution and other negative externalities often accompany increased economic growth.
- Rising unemployment levels as human labour is replaced by machinery
- Increasing water demand for industries and the mining sector
- Increasing government expenditure which may increase the country's deficit
- Increased investment in towards human development to increase productivity
- Rising income inequality as a result of economic growth
- Poor planning
- Shortage of skilled workforce/technical skills
- Poor infrastructure e.g. power supply/ roads etc.
- Lack of finance/funds
- High/increase corruption and lack of transparency
- Lack of capital goods/technology

[6]

(d) (i) fairly answered. Most learners could not read the graph well. They wrote Australia and New Zealand with the highest bars.

Answer:

Latin America and the Caribbean

[1]

(ii) Poorly answered. Most learners failed to calculate the % as they could not even identify the figures accurately from the graph to use in their calculation. Answer: 24.3 - 11.5 = 12.8%Accept from 24.2 to 24.4 minus 11.5 = 12.7/8/9 Fairly answered. Some learners failed to compare and used the word "increase" instead of "high/more or lesser. Learners struggled to extract statistics from the graph. Answer: Australia and New Zealand shows more seats held by women in the National Parliament 2020 which is 35% while Oceania shows lesser seats held by women in National Parliament which 6.2% or 28.28%. Fairly answered. Some learners managed to score a mark or 2. However, most of them gave the characteristics of democracy and also repeated the same answer e.g. gender equality, gender discrimination. Answer: To stand up for their rights/be part of the decision making/vote on issues concerning women and To fight for equal rights/gender equality/stop gender discrimination To stop woman and child abuse/GBV To ensure that women get equal opportunities such as jobs, salaries To allow more women to occupy top positions

- So that women can be fairly represented
- To set a good example to the rest of the world

[3] [35]

[1]

[2]

(a) (i) Well answered. Most learners could identify the cause of malaria.

Mosquito/Plasmodium parasite

[1]

(ii) Well answered, although some learners stated the cases of malaria worldwide.

Answer:

3. 2 billion (0= for no billion) [1]

(iii) Fairly answered. Most learners could extract the answer from the source.

They miss out 50% of school days/miss out on education

[1]

(iv) Fairly answered. Some learners wrote pandemic/epidemic.

Answer:

Endemic

[1]

(v) Well answered. Most learners scored full marks.

- Sleeping under mosquito net prevents you from being bitten by mosquitos/use mosquito net (NOT "net" only)
- Wearing long sleeved clothes
- Using mosquito repellent/ insecticides
- Emptying containers/remove stagnant water near houses to prevent breeding of mosquito

One description = 2 marks

(b) (i) Well answered. Learners copied straight from the source.

Answer:

Khomas [1]

(ii) Fairly answered. Some learners could not use correct statistics to calculate the % of confirmed cases.

Answer:

16229 ÷ 109356 × 100% = 14.84% ≈ 15%

[2]

Fairly answered. Some learners could not compare and identify the differences between the two regions. Learners failed to understand the guestion well. Answer: Kavango east reported more death (91) compared to Kavango West (5). In Kavango East more health workers tested positive for Covid-19 than in Kavango West. Kavango West reported the lowest number of confirmed cases 414 than Kavango East which reported 4 812 [2] Candidate must be specific. (iv) Fairly answered. Some learners gave economic effects instead of Social effects. increased poverty/increase unemployment, loss of livelihoods/increase death. Increase number of orphans educational losses/school closed/poor academic results, greater gender vulnerabilities, including higher levels of gender-based violence. [4] (c) (i) Well answered. Learners could extract the answer from the source. Answer: Agriculture and food production Water and sanitation Education **Employment** (Any 2) [2] (ii) Poorly answered. .Most learners failed to focus on the role of education on health and gave the benefits of education in general. Answer: People will know about a balance diet/ nutritional food People will know how to protect themselves against diseases/vaccination People will know that clean water and better sanitation can contribute to good health People will know the importance of regular exercises. People will know how to take care and love sick ones. People know about personal hygiene/hand washing/ PHC [6] (iii) Fairly answered. Some learners gave names of educational institutions e.g. IUM, UNAM instead of Health Institutions. Answer: Hospitals Clinics **WHO** [2] (d) (i) Well answered. Learners interpreted the map well. Answer: Otjozondjupa/Kunene [1] (ii) Well answered. Answer: Kavango [1] Fairly answered. Some learners could identify the problems associated with the shortage of water for farmers. Answer: it will lead to low agricultural production/low yield there will be a shortage of water for their livestock/live stocks & crops will die it will drive the majority of farmers into poverty/ shortage of income it will lead to a drought [3] (Any 3)

(iv) Poorly answered, nearly 90% of learners could not understand the question and could not score a mark. Most learners did not understand/know the meaning of the word "insecure" and referred to reasons why the government spent money in urban area.

Answer

- Khomas Region is predominately urban where food is generally plentiful and available in a variety of forms, fresh to prepared to packed/ a variety of food is available.
- There is a number of retail outlets, from traditional markets to corner shops to high end supermarket/ more informal business
- More economic activities affords urban people an opportunity to get stable employment and income/ more people are employed
- They benefit from draught relief/food bank

[3]

[35]

General comments

The performance was moderate, although most learners could not score half of the total mark. The question paper covers the whole syllabus thoroughly with clear instructions and in simple English. Individual questions were well structured with clear and concise instructions. Learners showed capabilities of getting answers from the source provided. Overall the allocation of marks was fair. The application of knowledge is lacking in most learners e.g. they know the methods of sampling but cannot explain how these methods are used and why. There are still more centres were learners scored less or no marks in Section B and it is evident that some teachers did not guide the learners properly in carrying out the research. Learners' scripts were generally neat and well-spaced but the English language grammar hampers them in expressing themselves fully.

SECTION A

1 (a) (i) Well answered. However, few learners wrote Windhoek as a country.

Answer

Namibia [1]

(ii) Well answered.

Answer

85% [1]

(iii) Poorly answered. Most learners could not draw a conclusion but instead copied directly from the source.

Answer

Most of the people in the informal settlements do not own land, therefore they cannot have access to municipal services [1]

(b) (i) Well answered.

Answer

Sample 0 = for sampling [1]

[2]

[3]

(ii) Fairly answered. Most learners could only score 1 mark for household selected by chance but failed to score the 2nd mark.

Answer

- These are households selected by chance
- each household stand equal chance to be selected

(iii) Poorly answered. Most learners referred to the problems of interview and not to the advantages of a sample.

Answer

- to save time
- to save money/cost implications
- it is impossible to interview all the people (population) in the whole town because of the amount of work
- to reduce the amount of work

(c) (i) Fairly answered. Most learners scored 2 marks, however, some of them explained the meaning of an interview

Answei

- information is first hand/direct/original from the people
- good for those who cannot read and write/illiteracy
- interviewer can explain questions that are not clear
- you are able to probe
- respondents can give detailed information
- responses rate is high
- sometimes it is possible to detect whether the respondent is lying or telling the truth (Any 3) [3]

(ii) Fairly answered. Most learners gave the problems but failed to provide solutions.

Answer

- Not everybody is able to answer because of language barrier take along an interpreter/translator
- People might be suspicious inform them their privacy will be respected
- People may not tell the truth, therefore back up your answers with observation and questionnaire to reveal the truth
- People may not have time/willing to answer make it brief/short and simple
- People may be offended by the nature of the questions being asked, therefore, avoid asking personal questions/offensive questions
- People might not trust the researcher reassurance/gain their confidence/put on the name tag or an identification document
- Cultural beliefs makes interviews difficult networking with local people

1 mark for listing (Any 3 – well explained) [6]

(iii) Poorly answered. Most learners couldn't give the applications to the methods, instead they defined the methods.

Answer

Questionnaire

A written list of questions and those questionnaires will be handed to the respondents to complete about informal settlement in Windhoek.

Observation

Looking carefully to see how people live in the informal settlement, the researcher will use camera, notepad or tally sheet during observation [4]

2 (a) (i) Well answered.

Answer

Rural domestic [1]

(ii) Well answered.

Answer

5% + 3% = 8%

(iii) Fairly answered. Most learners were able to draw a tally chart but failed to provide all the details such as title, plotting accurately, total etc., many didn't add the total

Answer

Level 1 (1 mark)

An attempt of how a tally chart could be used without completion of the numbers

Level 2 (2 - 3 marks)

Correct tallies but with two weaknesses (e.g. total not included or title)

Level 3 (4 marks)

- The correct number of tallies presenting all the sectors with title.
- Title
- Plotting/Tally
- Transferring of data

- Total [4]

(b) (i) Poorly answered. Most learners gave rural domestic instead of tourism which shows the smallest change

Answer

Tourism [1]

(ii) Well answered.

Answer

Irrigation [1]

(iii) Well answered.

Answer

Pie chart [1]

(iv) Well answered.

Answer

- Shows clean information
- Easy to compare water demand for different sectors
- Easy to read/understand/interpret

[2]

(c) Poorly answered. Most learners failed to link water project to mining sector, instead they linked their points to agriculture and domestic water use. Some wrote one word such as borehole, dams without explaining as it required.

Answer

- Government should ensure water security through recharging strategic aguifers
- It can be achieved by constructing more dams and desalination plants through the private public
- Recycling of water used in industrial and mining process
- Water demand through conservation of water reducing unit consumption and wastage

[4]

[10]

SECTION B

Fairly answered. Some learners managed to come up with topic, hypothesis or research 3 question but failed to derive aims from the hypothesis or research question. Some stated the topic without an area.

Answer

- Topic a description of well and relevant development issue with an area
- [1]

[2]

- Full statement of research question or hypothesis related to the topic
- Simple/brief statement of aims (aims must indicate exactly what you want to find out).
- Poorly answered. Most learners failed to identify and explain features to consider when selecting issues to be investigated. Most of them provided data collection methods instead.

Answer

- relevancy
- feasibility
- practicality
- interest
- safety
- sensitivity
- realism
- specific

Listing 1 mark

Fully developed explanation of factors

[1] [2]

(b) Fairly answered. Most learners scored marks for naming the method and an advantage of it, but failed to identify the sample size and the application of the stated method.

Answer

Level marking

Level 1 (1 mark)

Naming a method/listing of different methods

Level 2 (2 marks)

Naming a method

Explaining the application

Giving the number of subjects chosen for the sample

Level 3 (3 – 4 marks)

Naming: A method/systematic sampling

Application/how: Standing in front of the shop and handing the questionnaire to every tenth person that passes by until:

- The required (50 people) is reached.
- The total number of subjects chosen for the sample is met
- An explanation is given why this method of sampling was chosen e.g. faster/cheaper/less biased/more representative [4]

Tip: 0 = definition of sampling method

(c) Poorly answered. Most learners listed the findings without evidences, some findings were not corresponding with the topics/hypothesis or research questions. Learners failed to total up all evidences to 100%. Many failed to give recommendations and implications.

Answer

Level marking

Level 1 (1 – 2 marks)

Simple statement - some findings drawn, but poorly related to aims/not well supported by evidence

Level 2 (2 marks)

Findings based on evidence and well related to aims, though not fully developed

Level 3 (3 – 4 marks)

Full and valid findings, supported by evidence.

Must show reference to implications and improvements/recommendations/solutions

[4]

(d) Poorly answered. Most learners gave advantages instead of disadvantages. Many could not refer to the fact that the researcher is known to the locals/residents.

Answer

- Shortages of libraries, internet
- People are shy/uncomfortable/suspicious to talk to you because you are known to them
- You can be biased/prejudiced

[2]

[15]

Positive suggestions to teachers

- Teachers should study the examiners' report together with their learners to help them understand what is required from them.
- Teachers must put more emphasis on command words to ensure that learners are familiar with them as listed at the back of the syllabus.
- Teachers must emphasise that learners consider the number of marks given for each question.
- Teach the learners to read instructions and questions carefully before they attempt them.
- Learners should be motivated to carry out their own research and avoid all learners doing one topic.
- Brainstorm topics with the learners to ensure a broad range of developmental topics.
- Make a clear distinction between a research question and a hypothesis.
- Focus on teaching the learners on how to formulate aims from the research question or hypothesis using to find out, to investigate and avoid aim in question form.
- Train the learners on how to articulate the findings focusing on: evidences, implications and recommendations.
- Teach all data presentation methods except a line graph.
- Train the learners on how to extract information from the source.
- Give a clear guide on sampling methods e.g. define, the application (how) and the why (advantages and disadvantages)
- Teachers must discourage learners from using "Government" as a solution to the problem, encourage them to use relevant ministry/ies.
- Avoid vague and broad topics such as:
 - Traffic count
 - Clean water
 - Electricity
 - Pollution
 - CBD accidents
 - Education
 - Poverty
 - Migration
 - Global warming
 - Smoking
 - Development in rural areas
 - Literacy
 - Source of energy
 - Building materials
 - Death rate

ECONOMICS

6145 Paper 1

GENERAL COMMENTS

The question paper was more difficult compared to the one for 2021. The standard of learners' work was lower than last year. Some learners could not express themselves well, due to language barriers. They, thus, struggled to answer most of the questions and, therefore, scored very low marks. Most learners struggled to interpret some of the questions.

ANSWERS ON SPECIFIC QUESTIONS

SECTION A

Q	Answer	Marks	Guidance		
1	Well answered by most of the learners.				
	Answer Scarcity/basic economic problem	1			
2	Well answered by most of the learners. A few lear	Vell answered by most of the learners. A few learners gave entrepreneurship as an answer.			
	Answer Labour	1			
3	Well answered.				
	 Answer Private limited company Co-operative/close corporation Any one 	1			
4	Well answered.				
	Answer False	1	MNCs are public limited companies		
5	Fairly well answered. Some learners gave examp	les of tra	de unions as answers.		
	 Answer Craft union General union Industrial unions White collar unions Any two 	2	Accept any correct type of trade union.		
6	Fairly well answered. Most learners could not refe	r to the p	price or value or the currency to score two marks.		
	Answer Exchange rate is the price/value of one currency. (1) In terms of another currency. (1)	2	Do not award a mark for a comparison only e.g. N\$10: US\$ 1. The question asks for a definition.		
7	Poorly answered. Most learners gave store of value	ue as an	answer.		
	Answer Measure of value/unit of account.	1			
8	Well answered.				
	Answer A market is a place where two parties (buyers and sellers), (1) come together to negotiate price of a product. (1) gather to exchange goods and services for money/ barter. (1)	2	Accept any correct definition of a market.		
9	Well answered.				
	Answer C	1	Efficient trucks and lower costs = increase in supply to S1		

10	Fairly well answered. Learners could verify increase in demand but could not comment on supply.				
	Answer Increase in demand/higher income. (1) Decrease in supply/poor harvest. (1)	2	Award full marks if a candidate gives an example to indicate an increase in demand e.g. higher income and an example to indicate a fall in supply e.g. poor harvest.		
11	Fairly well answered. Most learners omitted perce	Fairly well answered. Most learners omitted percentage sign or multiplied with 100.			
	Answer % change in quantity demanded. (1) % change in price. (1)	2	Accept <u>% Δ in QD</u> % Δ in P		
12	Poorly answered. Learners confused it with geogr	aphical r	nobility and occupational immobility.		
	Answer Occupational mobility is the ability of labour to switch/change. (1) between different occupations. (1)	2	Accept any correct definition. Award only 1 mark if only an example is given e.g. teacher to accountant.		
13	Well answered.				
	Answer N\$4 825	1	Calculation not asked. 3.5 X 100 = N\$ 175 100 1 5000 - 175 = N\$4 825		
14	Fairly well answered. Learners gave substitutes of	f a brand	of a product e.g. Colgate and toothpaste.		
	Answer Any relevant examples such as butter and margarine. (1)	1	Accept any one correct example/any other relevant pairs.		
15	Poorly answered. Most learners scored one mark capital goods. Some learners rather described cap				
	 Answer Capital goods are the machinery, equipment, and buildings/Goods that are used to produce other goods. (1) Output/efficiency per machine/tool/ equipment. (1) Per hour. (1) 	3	Award one mark if candidate gives the formula (output ÷ input) only and does not link it to capital goods.		
16	Fairly well answered. Most learners could at least	mention	one disadvantage.		
	 Answer Absenteeism (patient and family members). Low productivity. Increased costs for firm. Reduced supply of labour. Discrimination and stigmatisation. 	2	Accept any correct disadvantage of HIV/AIDS on a business.		
17	Poorly answered. Very few learners could identify	the cost	calculated.		
	Answer Average fixed cost.	1			
18	Fairly well answered. Learners could define variable cost but they failed to explain why fuel is considered a variable cost in terms of more travelling will use more fuel or vice versa.				
	 Answer A variable cost is a cost that changes with output. (1) The more the car is used, the more fuel will be used. (1) 	2			
19	Fairly well answered. Most learners gave same ar		an answer instead of some percentage.		
	Answer A proportional tax is an income tax system that requires the same percentage of income from all taxpayers, regardless of their income. (1) VAT/ Sales tax/Corporation tax. (1)	2			

20	Fairly well answered. Some learners defined a trade deficit. Most learners could not define a budget first.				
	AnswerBudget is the account of all receipts and	2			
	expenses of the government. (1)				
	If expenses of the government exceed				
	revenue, it results in a budget deficit. (1)				
21	Fairly well answered. Most learners gave features				
	Answer	2	Accept any two correct features		
	 Is not paid for, cannot exclude people form benefiting. 				
	Difficult to charge individuals for the usage.				
	 Provided only by the private sector. 				
	Roads, railways, bridges, police force,				
	defence force, lighthouse etc.				
22	Well answered.				
	Answer	2	Accept any correct answer		
	Minimum wages/living wages/unfair wages.				
	 Legislation to prevent discrimination on the grounds of age, sex, religion. 				
	 Unfair dismissal. 				
	Legislation to support or regulate trade				
	unions.				
	Maximum working hours.				
	Legislation on health and safety. Any two				
23	Fairly well answered. Most learners could define 0	GDP but	not GNP.		
	Answer	2	Accept any correct answer.		
	GNP starts with GDP + residents' investment				
	income from overseas investments. (1)				
	and subtracts foreign residents' investment income carned within a country (1)				
	income earned within a country. (1) OR				
	GDP is total output produced by the factors				
	of production within the country.				
	GNP is total value of all final goods and				
	services produced by the factors of				
	production owned by the citizens of a				
	country.				
24	Poorly answered. Most learners wrote social cost		of external cost.		
	Answer	2			
	External cost. (1)Cost borne by third party (society/				
	community) for which government does				
	not pay/negative effects of an economic				
	decisions on society. (1)				

Section B

Q	Answer	Marks	Guidance
25 (a)	25 (a) Fairly well answered. Most learners could give base year as well as basket of goods and servanswers.		
	 Answer Ap and An (4 marks) Select base year. Base year = 100. Basket of goods and services of typical family. Weights added to products in basket. Prices in next year are expressed as changes on base year. 	4	Accept any four correct descriptions of how the RPI is measured.
(b)	Poorly answered. Learners failed to refer to extract and it see	eems the	y did not understand the question.
(c)	 Answer Ap and An (2 marks) Makes up to just under 60% of the total inflation basket Higher weights in basket Necessities/most consumed Poorly answered. Learners could mention the causes of inflation 	2 flation but	t failed to link the factors to how they
	 can reduce inflation. Answer Ev (6 marks) Lower demand-pull inflation – demand for food and no-alcoholic beverages fell. Lower cost-push inflation – production costs decreased e.g. fuel prices, cheaper ingredients etc. Depreciation of Namibian dollar – less imported inflation and also the boost to domestic demand. Falling wages – lower wages decrease a firm's costs and decrease consumers' disposable income to spend more. Any three 	6	Ev L1 (1-3) For an answer that shows some knowledge of why inflation rate might have fallen on these products or listing of answer. Ev L2 (4-6) For an evaluative comment on why inflation rate might have fallen on these products.

(d) Fairly well answered. Learners could evaluate the negative effects of inflation but not the positive effects.

Answer

Ev (up to 8 marks)

The advantages of inflation (Yes, because...)

- When prices are increasing, people are reluctant to spend money because they feel that goods will be cheaper in the future, thus delay purchases. May lead to a fall in demand-pull inflation.
- Workers may demand higher wages due to increased inflation rates. Higher wages may improve living standards.
- Inflation can boost growth. At times of very low inflation, the economy may be stuck in a recession.
- Borrowers benefit, because the money they pay back is less than the money they have borrowed. Real value of debt falls. (4/3)

Disadvantages of inflation (No, because...)

- Usually, inflation is accompanied with higher interest rates and leads to people not being able to borrow money to buy necessities/leads to poor living standards as people will afford fewer goods.
- Inflation increases the real value of debt and reduces the disposable income of individuals who are struggling to pay off their debt.
- · Decrease economic growth.
- Inflation tends to discourage investment and long-term economic growth. This is because of the uncertainty and confusion that is more likely to occur during periods of high inflation.
- Inflation can make an economy uncompetitive. Export prices too high and importers not willing to buy/leads to BoP problems.
- Inflation reduces the value of savings. Inflation leads to a fall in the value of money. This makes savers worse off – if inflation is higher than interest rates.
- Affects people on fixed income, for example pensioners.
- Leads to unequal distribution of income.
- High inflation can lead to a redistribution of income in society.
- Inflation can lead to a fall in real wages. If inflation is higher than nominal wages, then real incomes fall.
- · Acceleration of inflation.
- Social and political costs violence sometimes results from inflation. (4/5)

8

Ev L1 (1-4)

For an answer that shows some knowledge of why a higher inflation rate might be positive and negative.

Mentioning only advantages or disadvantages.

Listing of advantages and/or disadvantages.

Ev L2 (5-8) For an evaluative comment on why an increased inflation rate might have positive and negative effects.

26 (a) Fairly well answered. Most learners could score one mark for when a person works for himself/herself.

Answer

Ap/An (2 marks)

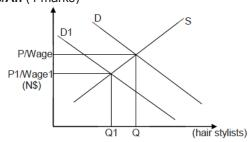
- Self-employed individuals do not work for an employer/work for themselves. (1)
- They may not earn a consistent salary/wage. (1)
- Responsible for paying tax themselves rather than it being collected by an employer. (1)

Accept any correct explanation of selfemployment.

(b) Fairly well answered. Many learners could not correctly label the diagram.

Answer

Ap/An (4 marks)



Do not award any marks for explanation, since it is not asked.

Static diagram/Original equilibrium (PDSQ) = 1 mark

Shift (D to D1) = 1 mark

New equilibrium (P1D1SQ1) = 1 mark

Correct labels = 1 mark

(c) Poorly answered. Most learners gave advantages of the sole trader as answers.

Answer

Ev (up to 6 marks)

- Wanting to be her own boss (control over her life and career).
- Control income potential/generate own income.
- Family obligations and being able to raise children.
- Saving money by working from home (fuel, rent etc.).
- Self-employment has tax advantages (more and different type of allowable deductions).
- Gender discrimination (male perception of women, traditional/
- · custom beliefs).
- Flexibility i.e., work from anywhere, flexible working hours.
- Job security (cannot be fired/retrenched etc.)
- Following passion. Dream of own business and doing what she enjoys and having job satisfaction.
- Social recognition/status. Any three x 2

6 No marks if candidates mention the following from the extract:

- Gender inequality in wage earnings explains some of the women's decision to change from wage employment to self-employment.
- Also, women have not achieved full economic equality with men in wage employment

Ev L1 (1-3)

- For an answer that shows some knowledge of why women might prefer to be self-employed.
- Listing of reasons.

Ev L2 (4-6) For an evaluative consideration of why women might prefer to be self-employed. Developing of reasons for self-employment.

(d) Well answered. Most learners scored marks.

Ev (8 marks)

- Compensating differentials higher pay as a reward for risk-taking, working in poor conditions and having to work unsocial hours/ dangerous and risky jobs.
- Different skill levels the demand for skilled labour grows more quickly than the demand for semi-skilled workers. Highly skilled workers are often in inelastic supply and rising demand forces up income levels.
- Differences in productivity and revenue creation - workers whose efficiency is highest and ability to generate revenue for a firm.
- Performance bonusses such as top sports stars can command high wages because of their potential to generate extra revenue from ticket sales.
- Trade Union protection –some workers in low paid jobs do not have trade unions acting on their behalf to protect them from the power of employers.
- Workers who have advanced education or hold professional certification or licensure may earn more than other workers.
- Geographical location. Some regions or areas have higher wages than others for jobs in an occupation. Local demand for the work and cost of living are among the geographic factors affecting wages.
- · Demand and supply of labour.
- Natural ability
- Access to finance.

Any four x 2

Ev L1 (1-4)

- For an answer that shows some knowledge of why there are differences in earnings in different occupations
- Listing of reasons for differences.

Ev L2 (5-8) For an evaluative justification of why there are differences in earnings in different occupations. Developing of reasons for differences in earnings.

NOT wage differences within an occupation.

- · Piece rate, bonus, overtime
- · Seniority
- · Profit sharing
- · Regional differences
- Women's wages

POSITIVE SUGGESTIONS TO TEACHERS

Teachers are encouraged to utilise additional sources during teaching and learning such as newspapers articles, internet sources, etc. to introduce learners to real life examples.

Teachers should by all means try to complete teaching the syllabus on time so that learners have enough time to prepare for examinations.

Teachers must train learners to answer evaluation questions.

Teachers must also make use of examiners' reports.

6145 Paper 2

GENERAL COMMENTS

Teachers are encouraged to pay more attention to usage of economic concepts and definitions.

There are centres where learners are still listing. Teachers are thus advised to guide learners on how to answer questions on "discuss whether, explain, describe" so learners develop their answers and do not simply list.

Teachers must place more emphasis on the drawing of demand and supply diagrams. Labelling of diagrams should be clearly indicated with the arrows to show that there was a shift.

Teachers should teach the syllabus and NOT the textbook. Teachers must use the syllabus as a guide on what to emphasise during class teaching.

Teachers are encouraged to read more economic newspapers/articles to enrich their knowledge of economics. Teachers must use articles in class during teaching.

Teachers are encouraged to train learners using the Economics national examination cover page to avoid rubric error. If a rubric error occurs when a candidate has answered more than four questions then the first four questions are marked.

COMMENTS ON INDIVIDUAL QUESTIONS

SECTION A

Q	Answer	Marks	Guidance	
1 (a)	Fairly well answered. Learners failed to specify concepts, they described. Instead they just gave a description, thus scored a maximum of 2 marks.			
	 Answer Kn Division of labour refers to the separation of a work process into a number of simple and separate tasks. (1) Specialisation occurs when workers are assigned a specific task within a production process. (1) Harvesting of thatch grass is the task that is divided into a number of tasks e.g. cutting the grass, bundle-making, selling the grass (Division of labour). (1) Specialisation refers to the cutter only cutting grass, the workers only tying bundles, the sales person (Specialisation). (1) 	4	Accept any correct definition of division of labour and specialisation with relevant examples from the extract of each.	

Poorly answered. Most learners could not draw a supply and demand diagram correctly. They could (b) not analyse and label the diagram correctly. Learners could not show the equilibrium point and quantity. Answer Ap (4 marks) Ap (graph) D1 (N\$) (Thatch grass) Original equilibrium = 1 Shift D to D1 = 1Fall in price = P to P1= 1 Correct labels = 1 An (3 marks) No market/demand for grass/demand for grass decrease. (1) Fall in quantity demanded Q to Q1 (1) leading to a fall in price P to P1. (1) (c) Poorly answered. The majority scored 1 mark. **Answer** 4 Ev L1 (1-2) For an answer that shows Ev (4 marks) some knowledge of the need for Vendors **exchange** the grass for money (1) exchange. to buy the tools they need to enable them to Ev L2 (3-4) For an evaluative comment produce. (1) on why exchange is needed and the The buyers must exchange money to buy the application of thatch grass. grass to use as a roof (lodge) to provide a service (tourist). (1) Link to the case - thatch grass Both parties, vendors and buyers, must exchange something they have for something the other one wants. (1) (d) Well answered. However, some learners only gave one-sided answers. The majority scored 3 to 5 marks. **Answer** 5 Ev (Up to 5 marks) Ev L1 (1-2) For an answer that shows **Advantages** some knowledge of benefits and Harvest more grass (increased output/ production). disadvantages of advanced machinery. Harvesting more quickly/faster done (increased Listing of advantages and productivity). disadvantages. More output= more sales= more income/profit. Discussing only one side reduce number of workers and labour costs. (advantages **OR** disadvantages) Better quality and neater bundles of grass maximum three (better price). Ev L2 (3-5) For an evaluative comment Less working hours. of benefits and disadvantages of Enable quicker delivery and more efficient use advanced machinery. of cash flow. Improve safety records and reduce the risk of human error. (3/2)**Disadvantages** Costly to acquire advanced machinery and tools. Technological unemployment. Breakdowns and repairs cost money, time and Faulty machine due to break downs. Workers may not be able to use thatch harvesting machineries. (2/3)

Poorly answered. The majority of learners scored 2 marks for describing structural and seasonal 2 (a) unemployment. Answer 6 Kn (6 marks) Structural unemployment Accept any correct description of why Is long-lasting unemployment structural unemployment and not that comes about due to shifts in an economy. seasonal unemployment. There is a lack of demand for workers in the tourism sector specifically and not in all sectors. Structural unemployment is often associated with workers being unable to shift from industry to industry/caused by changes in the structure of industry. Seasonal unemployment Occurs when people are unemployed at particular times of the year When demand for labour in tourism sector is lower than usual. In tourist areas, seasonal unemployment could be a big problem because work is only available for a few months a year (specific season). (3/2) (b) Fairly well answered. The majority of learners could not define opportunity cost. The key word NEXT in the definition was missing and could not extract the best alternative and the opportunity cost from the case study. The majority scored a minimum of 3 marks. **Answer** Accept any correct definition of opportunity cost. The whole definition Ap/An (Up to 7 marks) Opportunity cost is the next best alternative must be correct to get 2 marks. Do not foregone/sacrificed. split the 2 marks for a partly correct Implication answer. Government has limited resources. Reallocate limited resources. Candidate must indicate what the Forced to make a choice. choice is and what the forgone next Build guarantine facilities (best alternative = best alternative is. choice). Other projects forgone (next best alternative).

(c) Well answered. The majority scored 5 to 7 marks. However, some learners scored a maximum of 3 marks because of listing.

Answer

Ev (up to 7 marks)

- Loss of earnings to the unemployed.
 Unemployment can push households into debt and increase rates of poverty.
- Potential homelessness.
 Loss of income can leave people without sufficient income to meet housing costs/poor living standards.
- Harms future prospects. Those who are unemployed will find it more difficult to get work in the future. Lost human capital/loss of skills. If people are out of work, they miss out on 'on the job training'. This is a vital component of human capital and labour
- High rates of unemployment can reduce labour productivity.
- If someone is out of work for two years, he misses out on the latest working practices and trends. Being unemployed can also affect the confidence of the unemployed and they become less employable in the future.
- Stress and health problems of being unemployed.

Unemployed people, especially men, show signs of depression, mental anxiety and health problems. Another study found that common outcomes of unemployment include depression, substance abuse, admissions to psychiatric hospitals, death by suicide.

- Increased government borrowing.
 Higher unemployment will cause a fall in tax revenue because there are fewer people paying income tax and also spending less (lower VAT).
- Increased government expenditure.
 The government will have to spend more on unemployment and related benefits.
- Bad image portrayed of the country.

Ev L1 (1-3) For an answer that shows some knowledge of consequences of increased unemployment.

Listing of consequences.

Ev L2 (4-7) For an evaluative comment of the consequences of increased unemployment. Development of answers.

Up to three marks for listed answers.

3 (a)	Lower GDP for the economy/low (decrease) economic growth. High unemployment indicates the economy is operating below full capacity and is inefficient; this will lead to lower output and incomes. The unemployed are also unable to purchase as many goods, so will contribute to lower spending and lower output. Increase in social problems. Areas of high unemployment (especially youth unemployment) tend to have more crime and vandalism/violence. Political instability. Social unrest, strikes, violent demonstrations, dissatisfaction with government. Any seven Poorly answered. Most learners lack subject content. learners could not list the motives for a business want		
	Answer	6	
	 Kn (6 marks) Greater sales lead to greater profit, making the firm more attractive to shareholders/for survival. Successful, growing firms are likely to increase salaries/pay bonuses to managers/status. Increasing output enables economies of scale, greater efficiency and lower average costs. Increased prestige for managers seeing the firm become more influential and powerful. Greater risk diversification, e.g. when growth comes from product diversification. Growing in size enables growth in market share and monopoly power, enabling even greater profitability. Job security when the business is larger. Owners having a passion for their product to do well. Globalisation has enabled firms to sell product in 		Accept any correct motive for a business wanting to grow in size

global market.

(b) Poorly answered. The majority of learners gave advantages of internal economies of scale, thus scored no marks.

Answer

Ap/An (up to 7 marks)

- Lack of control monitoring the productivity and the quality of output from thousands of employees in big, complex corporations is imperfect and expensive
- Lack of co-ordination/poor communication

 it can be difficult to co-ordinate complicated production processes across several plants in different locations and countries. Poor communication.
- Problems with co-operation/low morale workers in large firms may develop a sense of
 being only a number and loss of morale. If they
 do not consider themselves to be an integral
 part of the business, their productivity may fall
 leading to wastage of factor inputs and higher
 costs
- Poor management. The management is inefficient due to internal politics, information over-load, complex bureaucracy, unrealistic expectations, cultural clashes.
- Technical diseconomies outdated machineries causing breakdowns.

Ap (1-3 marks)

Accept any correct application (naming of type of diseconomies of scale). Listing of types of diseconomies of scale.

An (4-7 marks)

Award 1-2 marks for the correct development of the type of diseconomies of scale

(c) Poorly answered. The majority scored 1 mark for stating the point of profit maximisation, MR = MC.

Answer

Ev (up to 7 marks)

Total profit is maximised at an output level when marginal revenue = marginal cost.

OR

Seeks to make as high profit as possible. (1)

Advantages of maximum profits

- Shareholders likely to benefit from higher dividends (a share of profits).
- Employees may gain if some part of their pay is linked to the profitability of the business/profit sharing.
- Higher profits may lead to increased capital spending which will benefit businesses.
- Business expansion.
- Survive during difficult times of the economy. (3)

Disadvantages of maximum profits

- Higher prices for final consumers which reduces their real incomes/purchasing power.
- High profits might act as an incentive for new firms to enter the market leading to more competition.
- Companies that become overly focused on maximising profits might lose sight of the social / ethical and environmental aspect (external cos ts).

Definition = 1 mark

Ev L1 (2-3) For an answer that shows some knowledge of what maximum profit is and the benefits and disadvantages of this.

- Listing of advantages and disadvantages.
- Only advantages or disadvantages mentioned (one-sided)

Ev L2 (4-7) For an evaluative discussion of what maximum profit is and the benefits and disadvantages of this.

Development of answers of advantages and disadvantages each **three** marks.

4 (a) Well answered. Majority scored 4 to 6 marks.

Answer

Kn (up to 6 marks)

- · Negotiate for shorter working hours.
- Negotiate agreements with employers on wage.
- Protecting and improving the real living standards of their members.
- Negotiate agreements with employers on good working conditions, safety and health in workplace.
- Discuss major changes to the workplace such as large-scale redundancy and unfair dismissal.
- Discuss members' concerns with employers.
- Accompany members in disciplinary and grievance meetings.
- Provide members with legal and financial advice.
- Consumer benefits such as discounted insurance, cheaper loans.
- Provide education facilities/training and counselling.
- Fringe benefits such as housing allowances.
 Any six

Accept any correct benefit of joining a trade union.

Do NOT accept

- Fight for the workers' rights
- Workers rights are protected.

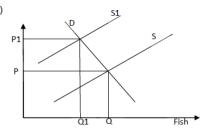
(b) Fairly well answered. Most learners could not draw the diagram (supply and demand) correctly. They could not label and analyse the diagram. Learners failed to describe the term quota. The majority scored 3 marks.

Answer

Kn (2 marks)

- A quota is the upper/ physical limit (1)
- of the quantity of a product that might be imported/ caught/produced (1)

Ap (5 marks)



Original E (DSPQ) = 1 Shift S to S1 = 1 New E_1 (DS1Q1) = 1 Correct labels =1 P to P1 and Q to Q1 = 1 7 Accept any correct definition of a fishing quota.

NO marks for explanation

Poorly answered. The majority of learners scored 3 marks. Learners could not evaluate the reasons (c) for and against the government involvement in allocating fishing quotas. Ev L1 (2-3) For an answer that shows Ev (7 marks) some knowledge of the benefits Government should be involved Natural resource/renewable resource. and disadvantages of government Can be depleted (control species and involvement in fishing quotas. Listing of benefits and quantities). Important income (tax). disadvantages. Contributes to GDP. Only advantages or disadvantages Prevent private monopolies. mentioned (one-sided) Quotas may only benefit few large companies and not the poor people. Ev L2 (4-7) For an evaluative discussion of the benefits and Keep external costs under control. Source of employment. disadvantages of government Price stability for export purpose. (5/4)involvement in fishing quotas. Government should not be involved Corruption and bribery. Artificial prices (control). Government monopoly. Bureaucracy and red tape - quota administration. (2/3)5 (a) Poorly answered. Learners could not indicate whether there is an increase or decrease in a demand factor and the majority could not relate to the soccer match in the question, thus scored a maximum of 3 marks. 6 **Answer** Accept any correct factor determining **Kn** (up to 6 marks) the demand for a soccer match. The amount of income that the supporter has to attend games. The price of the match tickets. The price of tickets of a substitute sport e.g. rugby. The price of transport to get to the match (complement). How well and successful the match was advertised. The taste and preferences of the supporters (different teams). The location of the soccer match. The safety of the location of the match. The number of fans the team has (population size). Any six

(b) Poorly answered. The majority of learners lack subject knowledge of economic rent and transfer earnings, thus scored zero/no marks.

Answer

Ap (5 marks)

Transfer earnings are

- · The minimum income a worker needs
- in order to supply their labour.

OR

 Transfer earning refers to minimum reward which will prevent a factor of production transferring to another sources of employment.
 (2)

Economic rent is

- the extra income a worker receives
- above the minimum level needed in order to work.
- Economic rent is the area between the supply curve and the wage rate.

OR

 Economic rent refers to income earned from factor of production that is greater than the minimum necessary to bring the factors of production into operation.

An (2 marks)

- Transfer earning is N\$800 (1)
- Economic rent is N\$200 (1)

7

Accept any correct definition of transfer earnings and economic rent.

A graph is not required, but award 2 marks for a correct graph supporting the explanation as part of application.

Poorly answered. Learners could not indicate whether there is an increase or decrease in the factor (c) determining spending of soccer players. Most learners scored half marks for listing as development of answers was lacking. 7 Answer

Ev (7 marks)

- Interest Rates influence the cost of borrowing and mortgage interest payments. Higher interest rates increase the cost of mortgage payments. Higher rates will lead to lower spending as players have lower disposable income.
- Higher income is the most significant factor in encouraging consumer spending. A cut in income tax would give players more disposable income. An increase in disposable income leads to an increase in total spending of a soccer player.
- Social status and image amongst other people. Higher status and more social gathering will lead to more spending.
- Inflation can be influential in determining spending. If inflation is greater than nominal wage growth, then players will see a fall in disposable income.
- Difficulty/ease of borrowing money and availability of financial institutions. If finance is easily available, it will encourage players to take out personal loans and credit on credit cards.
- Willingness to save/habit to save. Contractual savings e.g. assurance policies.
- The opposite of consumption is saving. If players increase savings, then consumption will tend to fall.
- Change in the rate of income tax. A cut in income tax would give players more disposable
- Wealth. Money for spending can be obtained by withdrawals from savings accounts and from sale of other forms of personal wealth such as shares, property, jewellery land, etc.

Ev L1 (2-3) For an answer that shows some knowledge of the factors that will influence the amount of spending.

Listing of factors = maximum 3

Ev L2 (4-7) For an evaluative discussion and development of the factors that will determine the amount of spending.

The candidate does not lose marks if the amount of spending is not linked to a soccer player, but to consumers in general.

Well answered. Majority scored 4 marks. 6 (a)

Answer

Kn (up to 6 marks)

- Economic development/better living standards
- Poor education and less schools.
- Welfare payments/State pensions
- Social and cultural factors and beliefs
- No availability of family planning/high birth rate.
- Female labour market participation. Less women working, more children/poverty.
- **Immigration**
- Death rates falling due to a better medical provision.
- Political and/or economic stability/government stability. Any six

6

Accept any correct reason for a high population growth rate.

(b) Well answered. Majority scored 4 marks.

Answer

Ap/An (up to 7 marks)

- Low incomes per head. People in developing countries are poorer on average, than those in developed economies. However, this does not mean that all the people are poor. In fact, some can be very rich.
- Low levels of saving due to low income.
- Low life expectancy and high death rate due to poor health system and poverty/high infant mortality rate.
- Low levels of education and health care result in low levels of productivity.
- Low levels of capital goods and poor infrastructure.
- Poor housing and sanitation. A significant number of people may not have access to clean water for drinking and washing. Lack of basic amenities.
- Dependency on one key industry e.g. primary sector (agriculture, fishing, mining).
- Relatively high number of workers employed in the primary sector.
- High unemployment/underemployment can be high. For instance, ten persons may be doing the work of six.
- Concentration on a narrow range of exports (most of which are primary products. Any **seven**

Do not award marks for a high birth rate since it is linked to a high population growth rate.

Listing of features = maximum 3 marks

Poorly answered. The majority of learners stated the negative effects of high population growth on the government aims without giving a clear link as to how it should affect the mentioned government aims, thus scored 3 marks.

Answer

Ev (Up to 7 marks)

- Price stability.
 - More people lead to higher demand and higher prices.
 - ✓ Supply cannot keep up and prices increase further.
- Balance of payments stability.
 - More imports to satisfy growing need for food.
 - Lower quantity of products or surplus products to export.
- Equal distribution of income.
 - More people and high unemployment lead to
 - increased government spending on welfare benefits and
 - less government income from taxation. More pressure on employed people in form of higher taxes.

7

Ev L1 (2-3) For an answer that shows some knowledge of how a high population growth rate might negatively affect these aims of governments.

Ev L2 (4-7) For an evaluative discussion and development of answer on how a high population growth rate might negatively affect these aims of governments.

Learners clearly explain how high population growth rate might negatively affect the government achieving these aims.

POSITIVE SUGGESTIONS TO TEACHERS

Teachers are still encouraged to consult various sources of information to enrich their subject knowledge, such as you Tube videos. Tutor2u.

Teachers are encouraged to complete the syllabus by the end of the first trimester of Grade 11. This will enable them to practise more on the past question papers, by giving many exercises, tests and class work.

Teachers must test on different levels of assessment objectives.

Teachers are strongly advised to study the content from various sources such as textbooks, online materials, shared on various social platforms before handing them out to learners - in terms of reliability and relevance to the curriculum content.

ENGLISH AS A SECOND LANGUAGE

6109 Paper 1

GENERAL COMMENTS

Overall, the paper was accessible to most candidates as the articles were suited to their linguistic ability. Time management did not present a problem for the majority. However, a few candidates were unable to answer all the questions. A range of tasks was included in the paper, requiring candidates to demonstrate a variety of practical reading and writing skills. These ranged from selecting short relevant details from texts, a multiple matching task, a note-taking task, a multiple-choice task, a guided writing task and the more challenging extended writing task.

Handwriting and presentation of answers proved to remain a problem to many candidates. Most candidates have a serious problem with punctuation. Candidates should be encouraged to write their answers using black or dark blue (ink) pen. They should be strongly discouraged from using pencil. Responses which are first written in pencil and then over-written in ink should be discouraged, as this leads to an indistinct piece of writing, often difficult to mark. In addition, Centres are asked to encourage candidates to write clearly and in the spaces provided on each page. As a general rule, the amount of space and the number of lines designed for each answer should serve as a guide to the requirement for the length of each answer to be provided.

In Task 1, reading comprehension, more emphasis needs to be placed on answering the key requirement of each question in order to avoid the inclusion of unnecessary information, which could result in the mark being lost. The most successful responses are those which focus on brief phrases as answers, rather than full sentence-length responses.

In Task 2, multiple matching task, it is recommended that candidates practise skimming and scanning reading techniques and carefully consider each question, taking into account any distracting information in the texts. When writing their answer, candidates should clearly indicate the letter they have selected.

In Task 3, note-taking, candidates need to ensure that the responses they supply correspond to the headings of each question. The notes that the candidates write must be brief and clear. Each response should be written on each line. Where a candidate includes two points on the same line, only the first is taken into consideration. Additionally, candidates should not add extra bullet points unless they have crossed through a previous response.

In Task 5 (guided writing), all prompts have to be addressed and developed. A key point arising from the assessment of Task 5 is the need for the register to remain constant throughout the response and candidates should take care to maintain contact with the reader.

In Task 6, (extended writing), it is important that candidates demonstrate coherence and cohesion, together with clear paragraph organisation in order to obtain marks in the top band. In this session, many candidates found the topics inaccessible and so were unable to provide appropriate content.

COMMENTS ON SPECIFIC QUESTIONS

Task 1

Long, irrelevant lifts or additional information still proved to be the preferred way of answering this task and this approach can result in candidates losing marks. Candidates should be encouraged to write brief responses. The correct spelling of words also proved to be a stumbling block to many candidates. Some candidates did not delete their answers on the line provided and wrote a new answer for the same question somewhere else on the question paper. A few candidates even deleted the question and not the answer and then wrote the answer somewhere else. This only created confusion for the markers. Candidates should make sure they delete their first answer if they want their new answer to be considered.

- 1 This was reasonably well answered. Correct response: **excess of sugar**. The incorrect spelling of words like "sungar" and "sugur" made the response wrong.
- 2 This was reasonably well answered. Correct response: **salted caramel macarons**. Some candidates did not write all three words. In most cases "salted" was omitted from the answer. The incorrect spelling of words like "macrons" and "macaroni" made the response wrong.

- There were many correct responses. Correct response: **costly ingredients**. The omission of "costly" and incorrect spelling made the response wrong. Sentence structure also played a role.
- Many candidates failed to score a mark for this response. Correct response: to have a baking career. Candidates wrote "banking" and "carer" which made the response wrong. In most cases "have" was omitted which made the response wrong. The wrong tense "had" also made the response wrong.
- This was poorly answered. Most candidates wrote a totally different response. Correct response: working 5 with world-renowned chefs. Incorrect word choice and spelling, "word", "reowned", "chiefs", made the response wrong. "Chefs" had to be plural to score the mark.
- Few candidates could answer this question as they wrote the incorrect response, "trying to make friends with everyone" frequently. Correct response: few close friends. Incorrect responses include, "fewer close friends", "closed friends" and "close few friends".
- Many candidates could not score a mark for this question. Correct response: moisture in the air. Incorrect responses include, "the whole batch failed miserably" and "I felt I was making a mess of everything". Incorrect spelling like "mosture" made the response wrong.
- This question proved more challenging to candidates as many opted for the additional information in the reading passage, e.g. "you cannot say you have mastered them". Correct response: still get cracked macarons
- 9 This was generally well answered. Correct response: practice.
- 10 This was generally well answered. Correct response: finding the right employees. The incomplete lift, "he was surprised to discover that finding the right employees", did not score a mark.

Task 2

Most candidates struggled to give the correct responses for this task, but there were some very successful attempts. Many candidates could not achieve the whole range of marks. A few candidates left some blank spaces and a large number of candidates wrote names instead of a letter. A few candidates also wrote two letters in one space and could not score the mark.

Presentation of answers was problematic. Candidates should be cautioned to write the letter options clearly and legibly as some letters were difficult to decipher. When writing their answers, candidates are reminded that if they change . before and that tract.

writ	r mind, they should not write the second answer over the first, but should cross out the wrong answer clearly ing their final choice alongside. Candidates should also be cautioned not to answer this task using pencil a v should follow the instructions by giving A, B, C or D as their responses and NOT the names used in the ex				
Ans	Answers				
11	A				
12	D				
13	С				
14	В				
15	D				
16	A				

- 17 C
- **18** B
- **19** A

Task 3

Some candidates were able to show enough understanding of the text and selected relevant details to score the full marks available. Greater success in selecting correct details was achieved for Heading 3 than for Headings 1 and 2. Notes could not be credited when key details were omitted or repeated, or notes were placed under the wrong headings. With the answering technique, candidates did not delete bullets when they wrote their long responses and as a result lost some marks. Some candidates also added extra bullets without deleting the existing ones. Candidates also added bullets in the middle of the answer lines without deleting the bullets on the question paper and without giving an indication of their intention. Some candidates did not consider the headings and interchanged the information, e.g. writing the responses for heading two under heading one.

When candidates opt to make use of their own words, when writing the note summary, they should be trained thoroughly as their own words should still carry the same meaning. Not all synonyms carry the same meaning in the context of the information.

20 CONSEQUENCES OF PROCRASTINATING

Under this heading, three points from a total of four points were required. All four points were used with "anxiety", "higher levels of stress" and "sleep deprivation", the most frequently selected. "Made more errors" was not a very popular selection. Spelling errors such as "anxient", "axiet", "strees" and "depreviation" made the response wrong.

REASONS FOR PROCRASTINATING

Under this heading, two points from a total of three points were required. All three points were used with "fear of failure" and "fair of judgement" the most frequently selected. The answer "believing they thrive under pressure" was not a popular selection. Candidates did not score the mark if they only opted for "thrive under pressure". Options like "judging yourself" and "I don't have to face judgement" were not accepted. Incorrect spelling such as "beliving" and "failer" made the response wrong.

HOW TO STOP PROCRASTINATING

This heading appeared to be more accessible and many candidates gained all three available marks. Three points from a total of four points were required. The options: "think small", "force yourself to start", "try sending yourself signals to produce action" and "reward yourself". Responses that were not accepted: "think less", "make signals to produce action" and "award yourself".

Task 4

The multiple-choice task had mixed responses from candidates, but the majority of candidates scored low marks for this task. This task requires thorough comprehension of the text and lack of comprehension possibly attributed to the poor performance of candidates. The most commonly found correct responses were 21, 23 and 24.

Presentation of answers was generally clear, but some candidates crossed or encircled the letter to the correct answer instead of ticking the box. A few candidates also ticked more than one response, which resulted in them losing the mark entirely. It is recommended that candidates clearly cancel a response, if they change their mind so that their final choice is very clear. Some candidates also used pencil to answer this task and it should be strongly discouraged. A few candidates left blank options and they should be encouraged to answer all the questions.

Answers

- **21** B
- **22** A
- **23** C
- **24** A
- **25** D

- **26** D
- **27** C
- **28** C

Task 5

Formal letter

The majority of candidates failed to deal successfully with the topic and many responses did not have a suitable form. Many responses lacked a good sense of purpose. A sense of audience was not achieved as most responses were too informal and inappropriate.

Candidates did not consider certain information in the question, e.g. "your school ALWAYS has afternoon classes/ study" and instead would write as if it is a new activity that has started recently or that will start later. In the introduction, candidates would state the aim of the classes/study or give the principal a whole description of what will happen, not keeping in mind that the principal is fully aware of all of this. Some candidates did not follow the requirements of the task and instead, wrote about evening classes versus afternoon classes, while others were against the idea of afternoon classes altogether. Depending on the presentation of the task, candidates scored minimal marks or zero marks for off topic responses. Part-time candidates also struggled with this topic as they might not be familiar with this school activity and wrote about morning, afternoon or evening classes in relation to their work schedule. All candidates should be taught that they should stick to the requirements of the task and use general knowledge, when they do not have first-hand practical experience or use their imagination to address the prompts.

Most responses addressed all three prompts but did not provide satisfactory or effective ideas and development. In the first prompt the candidates had to give advantages of attending afternoon classes or study. Out of all the prompts, this one was most successful as candidates could list a number of advantages. A lot of vague responses were also provided such as "we get knowledge and skills" or "our brains get an opportunity to exercise". These responses were meaningless if they were not followed by an explanation. Little to no development of ideas happened as advantages were simply listed.

The second prompt required candidates to describe one aspect of the afternoon classes or study they did not enjoy. This prompt was not address effectively as candidates could not express themselves clearly and did not link the aspect to the classes/study but to more personal problems. It was also clear that many candidates did not understand the word "aspect". Candidates were asked to write about ONE aspect, but the majority included many. Some candidates focused on what they enjoyed and would just offer one sentence of something they did not enjoy. Most candidates wrote about dress code, having to walk long distances, hunger or feeling sleepy in class. Once again, when these issues are not accompanied by proper explanations, it can easily be seen as unrelated to the classes or study. More appropriate issues would have been "being forced to do group work", "not being allowed to discuss school related work in class", "that teachers should not let them write tests during that time", "that teachers should not start new topics during that time", etc. These ideas link better to the afternoon classes or study than the idea of not knowing what to wear to the afternoon classes/study.

For the third prompt, candidates had to suggest changes to ensure success of the afternoon classes/study. The responses for this prompt did not fulfil the requirements. Most candidates did not give suggestions but would simply give solutions to the problems listed in prompt two or give advice to the principal, e.g. "talk to the teachers to come in the afternoon", or "make the afternoon classes compulsory for everyone". These responses do not show that the afternoon classes will be successful as a result of this action. Candidates also came up with unrealistic ideas such as "build a library".

With this topic the development of ideas was extremely important, as it is the only way to really get the ideas across. Candidates should stay within the word limit in order to eliminate the use of unnecessary information and grammatical errors.

From a language point of view, there were many of grammar and spelling errors in general. Candidates who attempted more sophisticated vocabulary were let down by the spelling of those words. Over-rated vocabulary was used that does not ring right with the audience. At times, there was too much focus on fixed phrases in the introduction. Several inappropriate idioms and linking words bombarded some pieces which tended to be at the expense of the key required content. Candidates should be reminded that the prompts should form part of the writing. Candidates are encouraged to increase their topic-related vocabulary resources to achieve marks in the top band for Language. Accuracy in the use of tenses continues to be an area for practice. Overall, many responses were organised effectively into paragraphs, but punctuation is a major concern as the most basic punctuation was not even observed.

Task 6

The topics seemed to be challenging to most candidates. The majority interpreted the topics incorrectly and little to no planning was done. The influence of direct translation from their vernacular is still very evident. This is worrisome and candidates should be trained on writing and on developing their English with proper activities and vocabulary. An increase in profanity/swear words was also noticed and candidates are seriously cautioned not to make use of such language when they answer the question paper. The incorrect use of articles "the", "a" and "an" is a huge problem. Many candidates are still using the noun and pronoun next to each other. Candidates do not know how to link paragraphs and they also do not know how to use a topic sentence per paragraph and then develop the idea. The extended writing pieces are incoherent.

It is noticed with great concern that candidates do not know the difference between the different types of essays as the majority of them did not know that each topic focused on a specific essay type.

(a) Write a story about the time you were accused of something you did not do.

This topic was the most frequently selected topic, but many candidates struggled to maintain a coherent storyline. The first thing to understand about this topic, is that the story should make sense. The story should be presented in such a way that the content is believable and coherent. Some candidates did not understand the meaning of "accused" and would write off topic stories, such as "being accused by a car". The more successful candidates understood the requirements of the topic and could come up with feasible storylines. It should be noted that many of candidates, in their attempt to be creative, came up with very unrealistic stories. Some would tell a story and at the end realise it was only a dream. The candidate is penalised for such twists. Another disturbing observation is that candidates are copying information directly from other passages in the question paper and they are penalised heavily for it, so it should not be encouraged.

Candidates wrote very long build-ups to their stories, meaning they would give too much information before the actual accusation. Some of this relate directly to the topic while other build-ups have nothing to do with the actual accusation. This led to much of redundant information that did not add value to the story. Candidates should be taught that a story has different plot elements.

(b) The wonders of my beautiful country, Namibia.

This topic was poorly addressed and most candidates, even stronger candidates, did not manage to score marks in the higher content band. They could not write a descriptive essay about the wonders and would instead only list the wonders. The ones who attempted to write a more relevant descriptive piece, exaggerated the use of adjectives and would write vague pieces that did not fully meet the requirements of the topic. Candidates would list a place or landmark, e.g. Etosha National Park and link the wonder to the income it generates from tourism or they would mention the ocean and link it to import and export. This was not in line with the requirement of the topic. It became apparent through the responses that candidates do not know much about their country.

Most candidates did not focus on the **wonders** Namibia has to offer, but only focused on the beauty of the country. The majority of candidates wrote generally about Namibia. Ideas included as the number of regions, towns, tribes, infrastructure, resources and leadership. All of these have little or nothing to do with the wonders of the country. Candidates were also very vague in their presentations and would simply write that Namibia has many trees, animals or lodges.

Some candidates misinterpreted wonder and would use wonder as a verb, e.g. "I wonder why Namibia is such a beautiful country. I wonder when we will all get equal opportunities". These types of essays are off topic and no mark can be scored when this tone is used throughout.

Many candidates wrote negatively about Namibia, as they would focus on the unemployment, crime rate, gender issues or corruption. Candidates scored a zero for negative remarks about the country.

(c) Our cultural values are changing with time. Discuss

The majority of candidates found this topic challenging. They failed to identify that they had to build an argument around the statement. Most candidates focused on their individual ethnic groups and explained the culture instead of arguing whether the cultural values are changing with time or not. Many also made a comparison between olden days and modern times. The ones who made the comparisons struggled to link it to the cultural value change. A few candidates focused on general moral values and gender roles that are changing and not on the cultural values.

A clear, organised sequence of views and arguments is very important.

Most candidates did not observe the word limit and wrote pieces that were too long. This did not always play in their favour.

In terms of language, most candidates struggled when they attempted responses with greater complexity of grammatical structures. The language used was generally weak and unambitious. Many candidates used tenses quite inconsistently and struggled with sentence construction. Basic punctuation is a huge problem, where even stronger candidates with good language ability, neglect to use basic punctuation. This produced long, rambling sentences. Capital letters at the beginning of sentences were also overlooked and there were responses with no paragraphs at all. Candidates need to be taught that they should use paragraphs to good effect to divide their ideas.

The range of vocabulary was also not always suited to the topics.

Certain incorrect sentence structures are becoming generic and need to be addressed for better control of the language.

Many candidates wrote structures like:

"the most thing I hate ..." It should be: "What I hate most is ..." or "I hate most."

"People are no more wearing their ..." It should be: "People no longer wear ..."

The use of "used to" appears throughout the written piece. "There are learners who use to make noise. We use to have a beautiful country or I use to go to town with my mother." Please take note: USED TO is a phrase that can mean "accustomed or habituated to" or refers to something from the past that is no longer true.

The repetition of the pronoun after the noun: "My brother he said ...", "My aunt she was accusing me ...". Candidates should be taught that we do not use the pronoun directly after the noun. Teachers need to pay attention to these mistakes and rectify them in class.

Plural "s" is added to an already plural word, e.g. "The childrens were playing ...", "The older peoples should share cultural"

The incorrect use of the word respective, as in "To my respective principal." Respective meaning: "relating or belonging separately to the individual people you have just mentioned, as in Steve and I were at very different stages in our respective careers."

Candidates break their words up any way they want, e.g. an -d, the -re, cultura -l, studen -ts. This is unacceptable. Candidates should be taught how to divide words into syllables.

POSITIVE SUGGESTIONS TO TEACHERS

Candidates should be taught the following:

- The question paper should be answered in blue or black pen as instructed on the cover page of the question paper.
- Grammar, spelling and concord
- Discourse markers (how to use them effectively)
- Punctuation
- Appropriate vocabulary
- Point-form summary
- The pronoun "I" should always be written with a capital letter. It should be instilled in the candidates.
- "I am" and "I" with any other verb next to it should be written as two separate words. This should be instilled in the candidates.
- Command and question words
- To use prompts correctly and to develop them
- To use the correct tone and register
- To write realistically
- Encourage creativity, but within the set limits of a topic
- · Interpretation of questions
- How to use the spaces provided
- · Different types of essays
- · To adhere to word limits
- To write legibly and in appropriate language
- General topics across the curriculum (expose candidates to various topics of interest)
- To develop a love of reading

GENERAL COMMENTS

- In comparison to the previous year, the majority of candidates were able to follow instructions given. Some candidates, however, answered questions using pencil.
- The paper was moderate, however, tasks 2 and 3 were challenging to most candidates.
- Many candidates could not score marks because of misspellings, incorrect prepositions and pronouns.
- Most of the candidates' handwriting was illegible, therefore, making it difficult for markers to decide whether the
 answers were correct or incorrect. Attempts that cannot be read may not be credited.
- Candidates should be reminded to use answers from the audio, instead of using their pre-knowledge. They should also be discouraged from using synonyms when answering questions.
- In Task 1, Questions 1 to 4, in cases where candidates supply extra information, in addition to the expected key answer, and where that extra information is incorrect, the whole answer cannot be credited. For this reason, candidates should be encouraged to provide concise answers.
- In Task 2, (gap-filling), candidates should be encouraged to try to predict the answers in the gaps (e.g. one or two words or a number, etc.). At the end of each listening section, candidates should also check their responses carefully and make sure the word forms used fit each gap on the question. Candidates should be reminded not to include words that are already printed on the question paper before or after each gap, as part of their answer.
- In Task 3, (multiple-matching) and Task 4 (multiple-choice), candidates should be encouraged to make it absolutely clear which option they wish to be taken as their final answer. It needs to be emphasised that where crossing out of a rejected selection is not clear this will be seen as ambiguous and, if there is any uncertainty, it will not be credited. It is also important to emphasise that for each item in Task 4, if two boxes are ticked rather than one then no mark can be given.
- It was observed that some candidates are still using pencils to answer questions. Candidates **must** use a pen, not a pencil, and simply cross out responses that need to be altered.

COMMENTS ON INDIVIDUAL QUESTIONS

Task 1

1 (a) (It's) quicker

This question was fairly well answered by the majority of candidates. A few candidates could, however, not spell the word 'quicker' correctly. Candidates who gave answers such as faster, quickly or more quicker, were not credited.

(b) N\$ 12.50 (Twelve Namibian dollars and fifty cents)

This question was well answered. However, some candidates who wrote this answer in words, could not score the mark due to misspelling. Some candidates could not score the mark because they did not include the Namibian dollar sign in their answers.

2 (a) vintage (bulbs)

This question was fairly well answered, but some candidates could, however, not spell the word vintage, thus lost the mark. Answers such as ventage, vintange or vitage were not credited.

(b) old bulb

This question was well answered. A few candidates misspelt the word 'bulb' and added other irrelevant information, thus lost the mark.

3 (a) 500 (five hundred)

This question was well answered. Some candidates lost the mark for misspelling the word 'entries', or adding words such as enters, entrance. Some candidates wrote 580, and a few wrote 10, which were both incorrect.

(b) record deal

This question was poorly answered. Many candidates opted for the distractors, such as Ford Fiesta and N\$ 300 000 cash, instead of the correct answer.

4 (a) 27 November 2022

This question was well answered. However, some candidates wrote the answer in words and ended up misspelling some words, thus lost the mark. November was also misspell by a few candidates. A few candidates wrote incorrect answers such as 22 November 2022, 27 November 2023, 21 January 2022.

(b) final results

This question was fairly well answered. Some candidates could, however, not correctly spell the words final and results; they wrote finale, fainal or results. Other candidates lost the mark for adding irrelevant information such as academic, examination, year or the demonstrative pronoun 'there'.

Task 2

This task was poorly answered. Some candidates failed to fill in the gaps as they left them open, while others wrote more than two words, as opposed to the instructions.

Answers

- (a) 37 hours/longer
- (b) Comfort
- (c) Landscapes
- (d) Drinking water
- (e) Sustainable
- (f) 100/hundred
- (g) Bar
- (h) Electrical

The following are examples of some wrong answers given:

- (a) 13 hours/30 hours/37h00/37:00
- (b) Confort/comfote/comfortable/comfortability/comfort
- (c) Lands scape/land escape/landscaps
- (d) Drink water/water for drinking/a drinking water/driking
- (e) Sustainable/sustainable/sustainably
- (f) Hundrend/hundreds/hundred
- (g) Bur/baar
- (h) Electronic/electricity/electrical

Task 3

This task was poorly answered. The majority of candidates did not follow the instruction of using each letter only once. Few candidates used numbers instead of letters and others wrote more than one letter on one line, such answers were not credited.

Answers

Speaker 1: E Speaker 2: C Speaker 3: D Speaker 4: G

Speaker 5: A Speaker 6: F

Task 4

The task was fairly well answered, however, some candidates ticked more than one box or ticked outside the provided boxes. Few candidates encircled the answers and a few others used pencil to complete the task.

- 1 C
- **2** C
- **3** B
- **4** D
- 5 A
- **6** B
- **7** A
- **8** B

Task 5

(a) Central-northern Namibia

This question was well answered. A few candidates, however, lost the mark for misspelling the words 'central' and 'northern'. Instead they wrote centeral, northern.

(b) (as tall as) 20 metres

This question was well answered. Few candidates lost the mark for incorrectly spelling the word 'metre'; instead they wrote 'mitres'.

(c) October

This question was well answered, but a few candidates, however, lost the mark for writing 'Octomber'.

(d) When the fruits are shiny dark brown

The question was fairly well answered. A few candidates lost the mark for misspelling the word brown. Instead they wrote 'brawn'. Few candidates opted for the distractors, i.e. green and orange

(e) (i) show their skills

This question was well answered. However, some candidates used wrong verbs such as showcase instead of "show". Some wrote "talent and creativity" instead of skills.

(ii) to generate an income

This question was well answered. A few candidates wrote "genarate, generation or generat", which did not earn them a mark. A few candidates wrote income as two words and create income which made them lose marks too.

(f) to make them strong(er)

This question was fairly well answered. Some candidates wrote "for strong, the basket strong or for strength which were incorrect. Some misspelled baskets as "busket, basket, baskest".

(g) (i) collect offerings

This question was fairly well answered. Even though many candidates showed comprehension of the question, they could not structure their answers correctly. Candidates wrote answers such as, "collecting offers/funds/contributions/money; collection offering, offering collection".

(ii) decoration (in homes)

Candidates wrote answers such as decorating in households/rooms/halls. Some candidates wrote decoration home, which was not credited.

(h) with engravings (per clients' liking)

This question was poorly answered. Many candidates could not spell the word "engravings". Instead they gave answers like "graving, ingriving, ingredients".

POSITIVE COMMENTS AND RECOMMENDATIONS

- Teachers are encouraged to practise the different tasks and explain what is expected of the learners, especially
 Task 2, Task 3 and Task 4. For Task 2, teachers are encouraged to practise the use of synonyms from the recording
 to learners' text. Thus, they should not expect to hear the exact words as those appearing on the question paper.
- Teachers should discourage learners from using brackets and teach them how to delete answers properly by drawing a line across the answer.
- Teachers at all levels are encouraged to train learners to write in clear and reasonably sized letters.
- The use of prepositions and pronouns should be emphasised during teaching, because they can affect the answers, e.g. "for/of, in/on, to/at or they/there/their".

We commend you for teaching your learners how to identify and answer the **interrogative questions** appropriately. We wish you all the best for 2023.

6109 Paper 3

GENERAL INFORMATION

Again we found it necessary to start this report by asking ourselves what is meant by the word 'conversation'?

A conversation is a two-way communication between, in this instance, the examiner and the candidate. When the candidate says something, the examiner either replies by asking the candidate to explain/ motivate/ elaborate on what the candidate has just stated or the examiner asks a question relevant to what the candidate has just said.

A conversation is not a monologue nor is a conversation of a question setting exercise.

Hereby an overview of how to Conduct the Speaking Test:

The test should proceed as follows:

Step 1 Introduction: Start the digital voice recorder

Give the candidate's number and name

Welcome the candidate and briefly describe procedure

Step 2 Warm-up section: Conduct a general conversation by asking the candidate

a few questions about himself/ herself – to put the candidate at ease

This section lasts for 2 – 3 minutes

Step 3 Preparation: Hand out the Speaking Assessment Card and announce the card.

Candidate can ask questions on the speaking card

Candidate has 2 – 3 minutes to prepare

Step 4 Main part of the test: Conversation based on Speaking Assessment Card

Either the examiner or the candidate may start the conversation

No monologues

No question setting exercise

The test lasts approximately for 6-9 minutes.

The total duration of the Speaking test, from the beginning of Step 1 to the end of Step 4, should be approximately 10 – 15 minutes. Note that while Step 1 to Step 4 is recorded, ONLY STEP 4 is to be assessed.

The process to transfer the recordings correctly to the USB for the sample for the external moderation process (which is submitted to the DNEA annually)

- 1 If there is ONE examiner at the centre, all recordings can go into ONE folder on the recorder. (10 recordings)
- 2 If there is MORE than one examiner at the centre, then each examiner must record his/ her candidates into a separate folder. (5 recordings per examiner)
- After recording the candidate on to the recorder, these recordings are then transferred on to a computer. Use media player or any compatible format.
- 4 Now each examiner selects the candidates for the specific sample from all the candidates that were recorded.
- 5 Now you have all the folders on the computer with the selected candidates in each folder.
- 6 Now arrange the candidates according to the order you want them.
- 7 Now label each candidate with either the candidate number or the candidate name or preferably both.
- 8 Now all the folders that have been organised can be transferred on to the <u>USB provided by the DNEA</u>.

The necessity for the recordings to be correctly transferred to the USB (provided by the DNEA)

During the moderation process the moderators:

- Insert the USB into the USB port on the computer.
- The folder/folders appear for each examiner.
- The moderator selects a folder for a specific examiner.
- The folder is opened and the sample candidates appear.
- The moderators listen to the recordings of the candidates, whereby marks are allocated according to the conversations between the examiner and the candidates using the prescribed Speaking Assessment Criteria Grid, which is in the 'Examiner's Notes'.
- After the moderator has listened to the entire centre, a summary of the whole centre is made and the marks are
 then scaled according to the differences between the examiners and the moderators. Therefore, the examiners
 must please apply the grid correctly.
- A report which is written for every examiner at every centre, is the report which the examiners receive at the beginning of the following year.
- It is thus essential that the examiner interprets the marking grid correctly so as to not disadvantage the candidates at his/her centre.

It is, therefore, of the utmost importance that the above guidelines are meticulously followed to obtain the best mark possible for each candidate.

The application of the Speaking Assessment Criteria Grid

How to award marks for the speaking test:

- 1 The Speaking Assessment Criteria Grid is divided into three bands, namely structure, vocabulary and development as well as fluency.
- **Structure** has to do with the construction of the sentences, usage of the tenses/verbs, concord, verb agreement and the sentence in totality.
- **Vocabulary** has to do with the choice of words used, the variety of words.
- **Development and Fluency** has to do with change in direction of a conversation, when the examiner poses questions in such a way that the candidate can answer at length, expanding on sentences as well as using the correct pronunciation and intonation of words.
- **5** Each band has a maximum of 10 marks, so when totalled together will give a mark out of 30.
- 6 While listening to a learner, marks are awarded for each band, therefore, ending with a total out of 30.

These bands are independently evaluated but are linked, as there is a definite correlation between the three bands.

Key messages

- Many examiners put in a lot of effort into familiarising themselves, with the still new to most curriculum and its
 requirements, as well as the procedure of the speaking examination.
- Most examiners were sensitive to balancing the need to encourage a discussion with the candidates and allowing
 them to express themselves fully. Then there were some of the examiners who disregarded the procedures of the
 speaking examination as well as the awarding of the marks according to the speaking assessment criteria. Many
 candidates were disadvantaged due to this negligence in 2022, as well as in 2021.
- · Before the Speaking Test starts, the centres must check the working order of their recorders.
- During the speaking test the examiner needs to be organised and be able to manage the choice and delivery of speaking cards efficiently. Please follow the guidelines regarding the duration of the conversations as set out in the 'Examiner's Notes'.
- Most speaking tests were competently administered and conducted in ways that brought out the best in the
 candidates. But, as was reported in 2021, there were Grade 11 English Second Language teachers who once
 again did not follow the simple instructions as stipulated in the Examiner's Notes. Examiners are reminded to read
 the Examiner's Notes carefully in advance of the speaking test.
- English teachers must discuss the Speaking Assessment Criteria Grid with the learners in depth at the beginning of Grade 10, so that the learners and the teachers are accustomed to the content. Centres should then run mock tests during the course of the year so that the learners are prepared for the test.
- Prepare appropriate warm-up questions.
- Read the Speaking Assessment Cards before the examination and prepare additional, open questions.

- Remember that the aim of the speaking test is to allow the candidates to speak as much as possible, in order to be assessed on their spoken language. Examiners should support candidates by engaging in a conversation with them
- Please remember that there are no 'clicking' sounds in the English language and 'native' words are not acceptable in the speaking tests, as it is the speaking test for English. Please inform your learners and help them to overcome this issue when more English is spoken daily.
- Cell phones must be switched off during all recordings.
- Place each examiner in a separate file.
- · Have a clock/timer in view.
- Ensure the room is quiet as befits a formal examination.
- Ask the candidates to speak up. Place the recorder close to the candidates.
- Listen attentively to the candidates, remembering it is a conversation.
- Label the recordings on the USB label with the candidates' names and numbers.
- · Do not wrap or put cellotape around the USB as it is time consuming to remove and then the whole device is sticky.
- Note that while Step 1 to Step 4 must be recorded, only Step 4 is to be assessed.
- Ensure that all administrative tasks are done neatly, meaning that the SASF must be completed in pen, even better if it could be typed. The absent candidates must be indicated as such on the SASF. The SASF must be completed numerically according to the Mark Sheet (MS1).
- Internal moderation (the examiners get together before the speaking tests are done to discuss the speaking assessment criteria grid and to practise how to interview and assess the learners effectively. Then they discuss the marks awarded) and standardisation. It is essential that reliable, internal moderation processes are undertaken at the Centres where a larger learner entry dictates the need to use more than one examiner. In these cases, please include a letter, explaining how internal moderation has been carried out and managed. When internal moderation has resulted in a mark change, it would be useful if all categories were adjusted accordingly on the SASF. Unfortunately this was not done!
- The quality of the spoken English language by some of our English teachers is deteriorating drastically. This is
 a grave concern, because this means that there is no improvement in the quality of the spoken English by our
 learners. Learners must refrain from using their home language during the Speaking Test.

GENERAL COMMENTS

- In many cases, the FOUR steps for conducting the speaking tests were not followed. The steps are: Step 1: Introduction; Step 2: Warm-up section; Step 3: Preparation and Step 4: Main part of the test. All these steps should have been recorded. Many examiners did not record the preparation period or it was very short.
- It is important to follow the guidelines on the duration of the speaking test and the duration of each of the four different steps as set out in the Examiner's Notes. The warm-up sections were either too long or too short. Some of the conversations were also too short, which made it difficult for the examiner to assess the candidates accurately, and others were again too long.
- Examination conditions must prevail in the area where the speaking tests take place. Unnecessary background noise must be eliminated. Before recording, the examiner should ensure that all the items are placed securely on the table, so as to avoid any disturbances while the speaking test is in progress.
- Cell phones are not allowed in the examination room.
- The examiner is not allowed to leave the examination venue during a speaking test.
- The appropriate vocabulary for the speaking examination must be used: Refer to learners, learner numbers, speaking cards, etc. See the Examiner's Notes.
- Some examiners were unprepared and were caught off guard when the conversations suddenly stopped or
 when the prompts became exhausted. Therefore, it is important to read widely about the topics and to do
 some research beforehand in order to expand on the topics. An examiner should always be well-prepared
 and confidently in control when conducting the speaking tests.
- The warm-up section is a general conversation to put the candidates at ease. Please avoid giving them topics like gender-based violence, how to improve the discipline at school or any knowledge-based questions, to speak on. Some of the candidates are already nervous and this will add to their anxiety.
- Examiners should stop dominating the conversations. Avoid talking about your own situation and experiences. Instead, give the candidates a chance to speak about the topic at hand.
- Avoid interrupting the candidates while they are talking by allowing them finish first.
- Examiners should explore individual prompts in more detail and link their questions to what candidates have already said. This exercise is a conversation not a question setting exercise.
- Long monologues can be prevented by carrying on a conversation with the candidates. Fluency is often interpreted to mean 'speed', and some examiners tend to award marks on how quickly a learner speaks. In some cases, a slower speaker can be a very good speaker.
- Weaker candidates must be assisted by the examiner. The examiners must please be much more sympathetic towards the weaker candidates, because they are the candidates who are the most disadvantaged during this Speaking Test. They can be guided to move into more productive areas which will enable them to speak. If the speaking topic is found to be too difficult for the candidate, the examiner is allowed to change to a less challenging speaking topic and allow the candidates to prepare again. Do not become impatient with them. Remember that the test is one of spoken language.

- The first recording for each sample should begin with a clear introductory statement by the examiner to identify the centre, the examination and the examiner. Each candidate recorded should be clearly indicated by giving the candidate's name and the candidate's number (only the last 4 digits of the candidate's number). Some examiners repeated the introductory statement for every candidate.
- In some cases, the examiners allowed the candidates to choose the speaking cards. The examiner should choose the speaking cards.
- Examiners should study the speaking assessment criteria grid thoroughly before the speaking examination starts. It is evident that many examiners cannot interpret the three categories (bands) for the assessment. It is important to know what the required competencies for each category are in order to assess the candidates accurately. The marking grid is lenient, so please assess candidates accordingly. In many cases the assessment was very lenient towards candidates in the higher range of abilities.
- With reference to the Speaking Assessment Criteria Grid, each band has a maximum of 10 marks, which then added together will give you a total out of 30.
- When there is more than one examiner at a centre, internal moderation and standardisation must take place to
 make sure that each examiner has the same understanding of the speaking assessment criteria grid and to ensure
 that the candidates are assessed fairly in relation to the other candidates at the centre. Remember that the sample
 is a representation of all the candidates at a centre.
- The sound quality of the recordings provided was generally good. However, the examiner is encouraged to use a voice recorder instead of a cell phone, as the quality of the recording on the cell phone is not of the same standard as that of the voice recorder. The USB supplied by the Directorate of National Examinations and Assessment (DNEA) must be used for the recordings.
- The deterioration of the pronunciation of the examiners is a grave concern. Many teachers could not pronounce basic words, such as: examiner, live, careers, chores, interested and inspiration, just to name a few. As mentioned previously, if you are not certain how a word is pronounced, then please consult the dictionary, as the candidates then copy the examiners by pronouncing the words incorrectly.

The following administrative problems were experienced:

- The candidates' names and numbers were not listed on the Speaking Assessment Summary Form (SASF) as it is
 printed on the Mark Sheet (MS1). The candidate's name and number must be copied from the Mark Sheet to the
 SASF.
- The SASF and/or the Mark Sheets were not submitted.
- · Untidily written SASFs on which correction fluid has been used
- All columns of the SASF were not completed, especially the teaching group. This is used to identify the examiners for the moderation process, therefore, the examiner should indicate his/ her initials in this column.
- The Mark Sheets were left blank/ no marks were entered, it was not completed as instructed, as two copies were supposed to have been printed after entering the marks, one set to be included with the USB and SASF and the other copy is to remain at the centre.
- The marks on the SASF and the marks on the Mark Sheets did not correlate.
- The absent candidates were not indicated on the SASF and on the Mark Sheet. Where a candidate is absent, the candidate should still be entered on the SASF and indicated on the marks sheet with 999, not zero (0), because zero (0) is a valid mark.
- Two candidates sharing the same candidate number or the same candidate with two different candidate numbers.
- No asterisk (*) was indicated on the SASF against the names of the candidates who had been recorded.
- Viruses on the USBs
- There was no white USB label included.
- Adding errors were made on the SASF.
- Marks were transferred incorrectly from the SASF to the MS1.
- The SASF was not signed by the examiner completing the form nor by the internal moderator at the centre.
- Some centres sent recordings of all the candidates rather than a sample across the range of marks.
- Marks were entered on the Mark Sheets, but there were no marks on the SASF, which means that the candidate did not do the speaking test!
- The sample included too few or too many candidates. When there is one examiner at a centre, the sample should have 10 recordings. When there are two or more examiners, there should be 5 recordings per examiner. Please refer to the reverse side of the SASF.
- With reference to the 'Examiner's Notes': there should only be ONE examiner as far as possible. This means roughly ONE examiner per 100 learners. The number of examiners is a grave problem for the moderation process, because there is no consistency.

Quality of recordings

The sound quality of the recordings was generally very clear, although there were a number of recordings which were indistinct because the recorder was placed too far away from the candidates. Please use a recorder when recording the speaking tests, as some examiners are still using cell phones to record the speaking tests.

Examiners'/candidates' cell phones were on and could be clearly heard on the recordings. This is not allowed.

Background noise was once again a disturbance such as learners yelling, laughing and screaming, cell phones ringing, teachers fiddling with papers or scribbling on papers, chairs scraping over the floors and even examiners walking around or leaving the examination room while conducting the speaking test. It is very easy for the moderator to pick up these issues while moderating.

Some candidates' conversations were cut off in the middle or towards the end of the conversations. This is not allowed. Spot checks must be done at the centre to prevent this from happening.

Range of Sample

Many examiners did not adhere to the instructions in the 'Examiner's Notes' regarding the range of sample. These centres did not submit sample recordings that covered the whole range of abilities; especially the weakest and the strongest candidates were not recorded. Alternatively, many centres submitted samples that included the best and the weakest candidates and the average candidates were not recorded.

Some examiners did not indicate the samples recorded on the Speaking Assessment Summary Form with an asterisk (*).

In some centres, the names of the candidates on the sample were not written on the white USB label as they appeared on the sample, while some centres did not submit a white USB label with the USB this year. Some centres also indicated candidates whose recordings were not included in the sample as part of the sample.

Many examiners started EACH recording with the centre number and name, examination, examiner's name, the date, the candidate's number and name. The introductory statement is only stated before the first recording to identify the centre. Please be advised to have a separate file for the introductory statement and place it before the first recording.

Recommendations

- Each centre should select and record 10 candidates who represent the centre. It would be good if 3 of the best, 4 middling(average) and 3 of the weakest candidates are recorded as part of the sample. If there is more than one examiner at a centre, the sample should include 2 of the best, 1 middling (average) and 2 of the weakest candidates.
- The 'Examiner's Notes' clearly state that there should be ONLY ONE EXAMINER PER CENTRE WHERE POSSIBLE. This is a big problem at the full-time centres every year, as many schools submitted the recordings of five, six and even seven examiners per centre and each examiner was only responsible for 35 50 candidates. This is unacceptable! If, and only if, the numbers of the candidates are so many that one examiner cannot cope, more than one examiner will be acceptable.
- Even at the bigger schools where there are maybe 6 teachers teaching English as a Second Language, it does not mean to say that all 6 teachers must submit recordings for the sample. Choose 2 or 3 teachers to be examiners for each year and rotate them on an annual basis.
- Examiners should make sure that the candidates whose names appear on the white USB label are indeed the names of the candidates who are recorded as part of the sample. That is why internal moderation/administrative checking is so important!
- When there is more than one examiner at a centre, each examiner must do his/her speaking test recordings in a separate folder. This makes the process of moderation so much easier. Do not announce all the examiners responsible for the recordings during the introductory statement. Only the examiner who is responsible for those 5 recordings should appear in that specific folder on the USB.

Examining Techniques

Many of the examiners were well prepared and asked relevant, interesting and thought-provoking questions. However, too many examiners still allowed long monologues and did not support the candidates by asking questions and, thus, did not conduct a conversation. Again, many examiners allowed long periods of silence when examining the weaker candidates. This should be prevented by prompting the candidates or asking regular questions. The examiners must also refrain from whispering the answers to the candidates, as well as asking the same question over and over when it is obvious that the candidate does not understand the question. This is a speaking conversation, not a question setting examination. Do not create the impression that it is a test of knowledge.

Many examiners would read what is on the Speaking Topic Card and then instruct the candidates to start speaking, without asking a question. This should be done by the candidates during the preparation time.

Some examiners still let the candidates choose their topic for the speaking test. It clearly states in the "Examiner's

Notes' that the examiner must choose the topic of discussion for the learners.

The purpose of the warm-up section is to put the candidates at ease, but many examiners asked one or two questions that lasted for a minute instead of 2 - 3 minutes as prescribed. Where examiners made full use of the 2 to 3 minutes to put the candidates at ease, these learners generally performed better during the speaking test. Alternatively, some warm-up sections lasted too long.

The preparation period in many instances was not recorded. This is Step 3 of a 4 Step process, which requires the examiner to record the preparation period. This section should last 2-3 minutes, also depending on the candidate. Here examiners must strictly adhere to the 2-3 minutes, as there were some preparation periods that were up to six minutes long.

The main part of the speaking test should last about 6 to 9 minutes. Many examiners again rushed through the speaking test, which lasted for 4 to 6 minutes and some were even shorter, thus disadvantaging these candidates.

Please avoid asking more than one question at a time, as it may confuse the candidates, especially the weaker ones. Please also avoid completing statements/sentences for the candidates as this may disadvantage them.

Many examiners penalised candidates who spoke slowly, because low marks were awarded to these candidates, whereas some examiners awarded high marks to candidates who spoke fast, not listening to the structures of the candidates in both instances. It is of vital importance to listen to the candidates attentively when awarding marks.

Many examiners did not study the speaking assessment criteria grid carefully, because there was no definite correlation between the components on the marking grid, e.g. a learner would score 8 for structure, 4 for vocabulary and 6 for fluency, which is impossible.

Many examiners still chose topics that the candidates could not relate to, especially for the weaker learners. It is important to know your learners and you can even test the waters during the warm-up section to find the interests of the candidates as well as the speaking abilities of the candidates.

Some examiners did not give learners time to express their opinions about the topics and kept on interrupting them by dominating the conversations. This makes the assessment difficult as the candidate hardly has a chance to speak. Some examiners stuck rigidly to the given prompts, also formulating them into questions, without considering the individual candidate's ability/ familiarity on the topic.

Some examiners showed impatience towards the weaker candidates, especially when they could not answer the posed questions, which caused long periods of silence. This also caused some examiners to be impatient and rude towards some candidates, insulting them, because some examiners also posed questions that were structurally so bad that the candidates could not understand the questions posed. Refrain from asking learners sensitive and personal questions. This is not what the speaking test is about.

Due to a lack of proper preparation, many examiners struggled with the correct pronunciation and to structure their questions grammatically correctly. This resulted in confusion and candidates not responding to the best of their ability.

Candidates who are attending full-time centres are addressed by their first name not by their surname in school. The same applies for the examination process. Addressing the candidates as Mr, Ms, sweet-heart or darling is unacceptable.

Recommendations

- The purpose of the Speaking Test is to let the candidates perform to the best of their abilities, while engaging in a conversation with the examiner. This can only be done if the examiners are well prepared. Being well prepared means that the examiner must know as much as possible about the topics, has researched all relevant information regarding all five topics, made sure of the pronunciations of the different words, as well as written out well formulated questions that can be posed to the candidates. This also means that the examiners are able to expand on their questions and the responses from the candidates.
- Examiners should adhere to the instructions given in the Examiner's Notes. The warm-up section and the preparation
 period have a purpose. They MUST be conducted and recorded as part of the speaking test. Prepare interesting
 and relevant questions to ask during this section. Ensure that the questions are clear and grammatically correct!
- The examiners should remember that the speaking test is one of spoken language and not of subject

knowledge. If the learners cannot speak about the topics that were chosen for them, the examiner may move to a more productive topic within the selected topic. Alternatively, change the topic to one that the candidate may be able to speak about. There is no need to stick rigidly to the topic or the prompts on the Speaking Card. No learner needs to struggle through a topic that he/she cannot talk about!

- Listen to what the candidates have to say about a topic and probe them on their opinions or ideas regarding the
 topic. So, listen attentively to the candidates and develop real conversations with them. Be aware as not to yawn
 or sound bored on the recordings, as this affects the candidates.
- If the candidates speak slowly, it does not necessarily mean that they cannot speak about the topic or that they are weak. Many of these candidates listened to, were good speakers. Examiners should be objective and should not allow this matter to influence them when marks are awarded. If a candidate speaks continuously about the topic and has the vocabulary to express his/her thoughts, he/she cannot be considered as weak or average. Weak candidates will give single-word responses or utter sentences with many language errors that blur, but do not obscure communication.
- Examiners should study the topics carefully beforehand and select the easier topics for the weaker candidates. Examiners who really know their learners will carefully select the best speaking topic, which would suit every individual candidate.
- · When recording the sample, it is advisable that the examiner should include all the provided speaking topics.
- The examiners must not be hesitant to award higher marks, because the marking grid is lenient, especially towards the weaker learners.
- Study the Speaking Assessment Criteria Grid carefully before the speaking examination. When marks are awarded for the different categories (bands), they should correlate with one another. For example, when 7 out of 10 is awarded for vocabulary, 4 out of 10 for fluency does not correlate with this mark, because one needs vocabulary to be fluent, i.e. 7 for structure, 7 for vocabulary and 8 for fluency correlate with one another.
- Alternatively, use the same marking grid when awarding marks for speaking activities from Grade 10 when
 examiners should start to expose learners to the procedures of the Speaking Test. Here the teacher can expose
 the candidates to the Speaking Assessment Criteria Grid by discussing it in depth with the candidates.
- The Part-time tutors must familiarise the candidates with the examination process for the speaking test too. This must be done either during class time or during the holiday workshops. The Part-time candidates must obtain the same information as any full time candidates. It is, therefore, the responsibility of the tutor to see that the candidates are familiar with the examination process of the speaking test.
- Examiners who conduct the Speaking Examination at the Part-time Centres should provide the same quality and standard of work as at the Full Time Centres.
- Candidates should be taught not to use foul language during the interviews. Neither should examiners use foul language. It is offensive!
- The total mark for the English Second Language Speaking Test is out of 30. The total is at the top of the Mark Sheet on the mark sheet on the USB supplied by the DNEA.
- After every annual examination training, which is given in each region, the Head of Examinations is obliged to inform
 all teachers who have to submit any document for the NSSC external examination, about the correct procedure
 in completing and submitting the documents to the Head of Examinations. It is also the duty of the Head of
 Examinations to check that all documents submitted have been completed correctly.

Comments on the individual speaking cards:

Speaking Card A - Inspiration

It was the most used speaking card, but also the most challenging of the speaking topics. The stronger candidates could expand their ideas more on the topic as well as easily relate to it, as they understood motivation in their everyday life. However, the weaker candidates did not understand the word, inspiration, as well as some of the examiners, as the examiners could not explain the meaning of the word, inspiration. Again this goes to show as is mentioned above, that the examiner needs to prepare thoroughly beforehand.

Speaking Card B - Free time

Most candidates could relate to the speaking card as they could explain what they did in their free time. However, it was difficult for some candidates to link free time to leisure and what can be done in free time. For example, one does not study. The second prompt, whether sport is work or a free time activity, proved to be a challenge, as the candidates

could not link sport as a profession to work. Another challenge was the word 'structured' in the fifth prompt. The candidates as well as the examiners had a challenge linking structured free time for young children as activities to keep the young children actively busy, with an example not necessarily educational games or activities, but rather giving an instruction on what could possibly be done to keep the young children busy.

Speaking Card C - The future

This speaking topic proved to be the easiest, although not the preferred topic by the examiners. The challenge was the word 'pursue', as some examiners could not even pronounce this word, never mind explain it properly to the candidates. Another challenge was 'careers to avoid', as the candidates are not aware of the availability of the different job opportunities in Namibia. Every second candidate wants to become a doctor or a teacher, with the few exceptions of a lawyer. The last prompt also proved to be challenging as most candidates could not expand their responses in connection to this prompt.

Speaking Card D - Playing games

Most candidates spoke about team sport, for example soccer, although there were also a few candidates who had interesting conversations about video games and different board games. The last prompt was quite challenging as they did not understand the meaning of this prompt, most probably because the candidates could not relate to video games. Many traditional games were also mentioned but vaguely described and explained because of the limited English vocabulary, seeing that it is a traditional game.

Speaking Card E - The environment

This speaking card was also a favourite of the examiners and many candidates could relate to the environment, because of taking subjects like Development Studies and Geography. However, the candidates could not distinguish between the words rural and city. The prompt in connection with pollution was poorly discussed, as candidates could not relate to it. This could be that they do not see the effects of pollution in our environment daily. Some examiners addressed this prompt as 'weather pollution' and became irritated when the candidates could not respond. The last prompt was most challenging to candidates in the rural areas, as some are not exposed to the city and, therefore, could not elaborate on this prompt.

POSITIVE SUGGESTIONS TO TEACHERS

- The Examiner's Notes **MUST** be studied in detail. All the information on conducting the speaking tests is clearly explained in this document. Examiners should familiarise themselves with the content well in advance of the speaking examination. **Do not do things that are not in the Examiner's Notes!!**
- Study the speaking assessment criteria grid carefully. Know the competencies of each category (band) in order
 to assess the learners accurately. Please take note that there is a definite correlation between the three different
 bands on the marking grid, e.g. a learner cannot get 8 for Structure, 6 for Vocabulary and 6 for Development and
 Fluency.
- It is important to study the speaking cards beforehand to familiarise yourself with the prompts on the cards. It is also good to collect some extra information on the topics and to have a few extra questions on the topic at hand. Make sure you know the meanings of all the words and terminology used in the different speaking cards, e.g. chores and inspiration.
- Make sure that the correct forms are used, as well as how to complete the forms (Mark Sheet (999 is for an absent candidate), Speaking Assessment Summary Form (SASF), white USB label.
- Administrative checking of the documents must be done at the Centre to avoid addition errors or transferring of marks incorrectly to the Mark Sheet.
- VERY IMPORTANT! Ensure that the learners' names and numbers are copied to the SASF in exactly the same order they appear on the Mark Sheet (MS1).
- Put an asterisk (*) against the names of the candidates (on the SASF) whose interviews have been recorded as part of the sample on the USB.
- There should only be **ONE examiner per Centre** where possible.
- Centres with large numbers of learners using more than one examiner must make arrangements for their examiners to undertake internal moderation so that a common standard is applied to all the learners.
- A centre with one examiner must submit a sample of 10 recordings. A centre with two or more examiners must submit 5 recordings per examiner. See the reverse side of the SASF.
- Only the recordings in the sample must be submitted on the USB, not the recordings of the whole centre.
- Avoid recording learners who have speech impairments as part of the sample, as they would not be able to perform at their best when they know that they are being recorded. This is also so unfair to that specific learner.
- Be friendly and helpful. The speaking test is intended to credit positive achievement.
- The reports going to the individual examiners for this component of English should reach you at the latest the beginning of each year.
- A suggestion is that this report goes to the HOD responsible for English as a Second Language and is discussed at a subject meeting prior to the Speaking examination.

Best wishes for 2023!

ENTREPRENEURSHIP

6146 Paper 1

GENERAL COMMENTS

- Learners failed to grasp the instructions and ended up using the wrong tense.
- Teachers need to teach learners how to answer questions based on the command "words".
- Learners' work was neat.
- · Learners answered questions in general, instead of linking them to enterprises/case studies given.
- Learners performed poorly compared to previous years.
- Most learners could not attempt a lot of questions in Section B

Specific comments on Questions

Section A

1 (a) Learners could not score full marks as they did not fully define the term; they were referring to just an idea instead of an entrepreneurial idea. (1 out of 2)

Answer

Is an investigation into the probability/possibility that a project/ plan/entrepreneurial idea (1) has a chance of being successful or not (1)

To see if the project/entrepreneurial idea is worth doing. (1)

[2]

(b) (i) Most of the learners could not explain what is meant by a belief about enterprise. Instead, they could only explain a belief in life. Some centers explained ethics and gave examples of ethics. (1 out of 2)

Answer

A belief is an acceptance that something about (an) enterprise exists or is true (1) especially without proof (1).

Entrepreneurs need to hold strong beliefs that solutions will be found to problems (1) and that the enterprise will be successful. (1)

[2]

(ii) Well answered however some learners gave myths instead of beliefs about enterprise. Some learners did not write some beliefs in full, e.g. "Entrepreneurs are born not made" learners wrote "Entrepreneurs are born". (2 out of 2)

Answer

- · Entrepreneurs are born not made
- Entrepreneurs are doers and not thinkers
- Entrepreneurs are gamblers
- · Entrepreneurs are inventors
- Entrepreneurs are non-academics and social nonconformists
- Entrepreneurs depend on luck
- · Entrepreneurs are unstructured and chaotic
- Starting a venture is risky and often ends in failure
- Money is the most important start-up ingredient
- Entrepreneurs fit a specific profile
- Entrepreneurs do not have time for family and friends
- The belief that you have complete control over your life and business
- The belief that you can solve any problem that will arise
- The belief that taking moderate risks is necessary
- The belief that stress can help you increase your performance
- · The belief that exploration/experimentation is a never-ending aspect of entrepreneurship
- The belief that you can handle highly complex situations
- The belief that you can always recover from any problems and that you can always keep pushing forward

Consider relevant answers

(Any 2 x 1) [2]

(c) Most learners scored full marks however, some learners did not score a mark for stating economic barriers as it is an element of environmental barriers. (2 out of 3)

Answer

- Environmental barriers
- · Cultural barriers
- Social barriers

• Perceptual barriers (Any 3 x 1) [3]

(d) Fairly well answered but some learners could not state that unemployed people should create enterprises to employ themselves and others. Instead they simply said unemployed people create jobs for themselves and others. (2 out of 6)

Answer

- It is an opportunity for the government and private sector to create more jobs. (2)
- Unemployed person can start a business (1) and employ others. (1)
- It is also an opportunity for the government to attract foreign investors to come and set up manufacturing companies in the country (1) to create employment. (1)
- The government can provide subsidies (1) to help unemployed people to start their own business. (1) (3 x 2) [6]
- (e) The learners could not develop the aims of Team Namibia; some learners gave the benefits instead of aims. Learners should know that the correct aim is to foster growth (which means encourage the development of an enterprise) and not faster economic growth. (2 out of 4)

Answar

- **To promote entrepreneurship**; (1) Team Namibia encourages citizens to support local business and entrepreneurs. (1)
- Foster growth at home; (1) Team Namibia believes that when Namibians support local businesses this has a multiplier impact for example, (1) more jobs are created, more money is reinvested in the local economy and more income tax is collected or Higher tax revenues are then used to develop the country and grow the economy. (1)
- Work towards a sustainable future; (1) when Namibians buy local products and services they help sustain the economy and this creates a more sustainable future for everyone. (1)
- To gain a competitive advantage; (1) make it possible for Namibian products to compete with international products. (1)
- **Set standards**; (1) Team Namibia invites businesses to become members to ensure they comply with safety regulations and also meet quality standards. (1) (Any 2 x 2) [4]
- (f) Well answered by most learners. Sampling is not a method of primary research. (Sampling taking a representative sample of a larger group of customers). (2 out of 4)

Answer

- Interviews
- Questionnaires
- Observations
- Surveys
- Focus groups

• Test marketing (Any 2 x 1) [4]

(g) (i) Some learners defined Entrepreneurship instead of identifying and explaining an enterprise idea linked to entrepreneurship as a subject. Some gave existing business names e.g Indongo Toyota, Spar etc. while they were supposed to come up with enterprise ideas such as Tuck-shop, salon, carwash, afternoon lessons for a fee. (1 out of 2)

Answer

- Attain the knowledge with some practical application, therefore, you can start- up your own enterprise (Res 1)
- Write business plans for other people(1) at a fee(1)
- Offer extra classes to help slow learners(1) at a fee (1)
- Do feasibility study for other entrepreneurs(1) at a fee(1) (Any 1 + 1) [2]
- (ii) Fairly well answered. Learners could not identify an enterprise idea but explained what they learnt in Agriculture. E.g. in Agriculture we learnt about crop and animal farming instead of examples like: gardening, animal rearing, poultry farming and then explain how they could generate income from such enterprises. (0 out of 2)

- Know how to farm in Namibia/local climate conditions/knowing about the different systems you can practise: (Res x 1)
- Start a vegetable garden/nursery/orchard(1) and sell the products(1)

Train farmers on how to look after their animals/crop production(1) at a fee(1) Offer extra classes of agriculture(1) at a fee.(1) [2] (Any 1 + 1)Most of the learners were referring to English instead of German as a second language. E.g A (iii) tourism enterprise that translates German to local languages at a fee or tutoring classes at a fee. (0 out of 2) Answer (Res 1) Speaking and writing German as a second/foreign language gives you the advantage Translate for tourists during their tour in Namibia(1) at a fee(1) Offer basic German classes to teach people who are planning to travel to Germany(1) at a fee(1) Translate books and documents from German to English/local languages and vice versa(1) and sell them(1) (Any 1 + 1)[2] 1 mark for the identification and 1 mark for the linked explanation Most of the learners labelled A and C correctly but could not answer B where they were expected (h) (i) to label it as Capital. A (2 out of 2), B (0 out of 1) and C (0 out of 2) Α N\$ 21 500.00 [2] Capital [1] 19 400.00 [2] Most of the learners could not score marks for the question. The short term expense referred to "creditors" in this balance sheet. (0 out of 1) Answer Creditors [1] The question was poorly answered. Most of the learners referred to a balance sheet in general (iii) instead of a projected balance sheet which predicts the future financial position of an enterprise. (0 out of 2) **Answer** Is a financial statement that will show financial position (1) of the business on a specific date. (1) Is a form of financial reporting (1) which includes information about the future position of the enterprise (1) [2] (j) Profit The question was fairly well answered. However, some learners included Capital (N\$100 000) in the calculation of income. Learners were expected to show the calculations. (1 out of 3) **Answer** Income-Expenses = Profit N\$ 28 000 - N\$ 7 200 = N\$ 20 800 (1) [3]

SECTION B

2 (a) The question was fairly well answered, although some learners gave financial capital which is not in the case study. (0 out of 1)

Answer

Human capital

Physical capital (Any 1) [1]

(b) Learners could not refer to natural resources. Instead they referred to resources or something. Some candidates repeated the word sustainable in their definition. (1 out of 2)

Answer

Utilizing natural resources without destroying the ecological balance of an area (1) and taking into account the needs of future generations. (1) [2]

(c) Poorly answered as learners focused more on how to use water in a garden, instead of sustaining water. E.g. storing water in tanks, boiling water to drink, selling water or drilling boreholes. (2 out of 4)

Answer

- 1. Reuse old water from the bathroom or kitchen/gray water
- 2. Water crops intermittently or over a shorter period of time until rainy season (dev)
- 3. Plant crops that are not using a lot of water (dev)
- 4. Plant drought tolerant crops
- 5. Collect rainwater and use it to water plants
- 6. When rain water will be available for some time and the farming processes can continue (dev)
- 7. Water at the right frequency and time

(4x1) [4]

(d) Fairly well answered ,however, some candidates confused the 4p model of creativity with the 4p's of the marketing plan. In some cases learners did not link the examples to the case study. (2 out of 6)

Answer

Variable	Explanation	Example
Person (1)	This person is the entrepreneur (1)	Haitewa (1)
Process (1)	Process for the entrepreneur means a feasible opportunity in the market environment (1)	Starting Horticulture (1)
Product (1)	This is the direct result of the processes that happened in the person and during the process (1)	Vegetables (1)
Press (1)	This refers to the environment or the community in which one lives in and how it is used in generating the creative ideas or comes to know about the products being produced (1)	The community of Nkurenkuru (1)

(Any 2x3) [6]

(e) The learners focused on the benefits of using radio to customers instead of analyzing the benefits of radio to the enterprise as a marketing tool. E.g. Radios are cheap to buy instead of radio being the cheapest way of advertising. (2 out of 4)

Answer

- 1. Advertising on radio is cheap (1) saves money (1)
- 2. It reaches a high audience in a short period of time (1) can offer wide coverage.(1)
- 3. Can target specific listeners (1) for examples street vendors (1) prefer to listen to radio in their own languages (1)/ sell in areas where most people speak the same language/dialect (1)
- 4. Radio is broadcast in local languages (1) which is more convenient to the street vendors (1)

(2x2) [4]

(f) Learners could not identify the factors that Haitewa considered when choosing the location of his horticulture enterprise. Instead they mentioned factors like customers, land, infrastructure which is general. The word "availability of" should always be there e.g. availability of customers, availability of land etc. (1 out of 4)

- Nearness and access to market (1) His enterprise is in easy reach of the customers, street vendors (1)
- Infrastructure facilities (1) The enterprise is located closer to electricity and roads for easy transportation (1)

- Availability of Labour (1) The enterprise is located closer to a lot of people where he can easily get employees (1)
- Availability of land (1) fertile land to set up a garden.(1)
- Availability of raw materials Closer to water (1)
- Competition (1) There are no other similar businesses in Nkurenkuru (1) (Any 2 x 2) [4]
- (g) The question was fairly answered. However, some learners missed the keywords such as: subject and facts which are keywords in the definition. (1 out of 2)

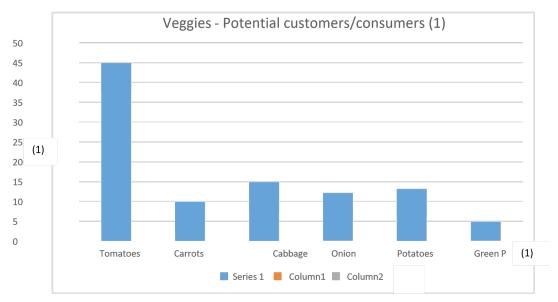
Answer

Is a methodical investigation into a subject (1) in order to discover facts. (1)

[2]

(h) Some of the learners drew a pie chart instead of a bar graph. The learners who drew the bar graph correctly, in some cases omitted the title and the spacing was not accurate. The intervals were not done correctly by some learners e.g. 5, 10, 12, 13, 15 (12 and 13 made the interval wrong). Some learners did not conclude correctly as they ended up summarizing research results, and at times gave recommendations/suggestions. (4 out of 7)

Answer



Correct bars (2)

Most of the people from the sample indicated that they are more interested in tomatoes and there is little interest in green peppers. (2)

[7]

3 (a) (i) Most of the learners could only score one mark as they could not give the full definition of the term negotiation. Most learners left out the last part of the definition which is (bargaining between two parties or management and workforce). (1 out of 2)

Answer

Negotiation.

The reaching of agreement through discussion and compromise/joint decision making (1) involving bargaining between two parties (1) (Any 2 x 1) [2]

(ii) Learners could not develop the points on the essential elements of the negotiation process or some could not link the development to the correct point. Some only gave developments without points. Learners could not link the answers to the Case study. (2 out of 6)

- **Preparation** (1) Good negotiation requires advanced preparation, an understanding of the underlying assumptions and needs to be satisfied on both side. (1)
- **Establishment the negotiating environment** (1) Choose a place of negotiation which has no ties to any party; choose a place which is neutral. (1)
- Exploring needs (1) Get to know the other side and what they really want. (1)
- **Testing understanding and summarising** (1) Find out whether both parties understand what the negotiation is all about. (1)
- Negotiating your position (1) Show the other party where you stand in negotiation. (1)
- Reaching agreement (1) In this step agreement is reached once understanding of both sides' viewpoints and interests have been considered. It must be put in writing and signed by both parties.

 (1) (3 x 2) [6]

(b) Fairly well answered. Some learners misunderstood the terminology as they failed to realize that tendering and bidding are the same. (1 out of 4)

Answer

- Government owned enterprise/institutions advertise the bid (1) mostly in newspapers (1)
- Register your interest (1) Interested companies/enterprises collect tender documents also known as Terms of Reference (1)
- Companies/Enterprises complete the forms (1) and return them and attach all required documents (1)
- A briefing or viewing of the site is done mostly for construction tenders (1) Information about the work to be done is provided (1)
- The board appoints people to do the selection (1) The board has a meeting where the most competent company is selected (1)
- The bid is awarded (1) The successful bidder is informed/notified. (1)

(Any 2 x 2) [4]

(c) Question fairly well answered. Learners were referring to internal funding, external funding etc. and not the type of funding mentioned in the case study such as own capital or own savings. (0 out of 1)

Answer

Own Capital [1]

(d) Question fairly answered. Learners could state three consumer rights, although some learners wrote about consumer lobby groups instead of stating the actual consumer rights. (1 out of 3)

Answer

- Consumers have the rights to cancel a pre-booking, order or reservation.
- Consumers have the rights to cancel any fixed term agreement at any time they want.
- Customers must be provided with good quality products and services that are not faulty.
- Customers have the right to return faulty products.
- · Right to safety
- Right to be informed
- · Right to choose
- Right to be heard

(Any 3 examples) [3]

(e) Learners missed out on the meaning of draw as they ended up drawing pictures of organogram, pie charts, cars etc. instead of an agenda. (0 out of 6)

Answer

Agenda	Date/time (1)
Topic: Addressing late coming	(1)
Approval - Minutes of the previous meeting	(1)
Point of Discussion: Late coming	(1)
AOB	(1)
Closing Remarks/vote of thanks	(1)

(f) Question fairly well answered. Learners could identify examples stated in the case study, but could not evaluate the identified points. (1 out of 4)

- Industry experience (1) Jacob has over 14 years' experience in repairing cars (1) experience enables him to be able to repair different types of cars (1)
- Marketing (1) Customers are hearing about Jacob's services from his friends (word-of-mouth)
- **Goal driven** (1) Jacob is planning to have a proper garage (1)/Planning to study auto mechanics to formally demonstrate his expertise as a mechanic(1)/he started negotiating for new premises as the current one cannot cater for all the cars needed to be repaired (1).
- Passionate (1) Jacob likes what he is doing; he gave up teaching for repairing cars(1), He uses the little he receives to buy tools and equipment/invests in establishing his own garage (1) (Any 2x2) [4]

(g) Well answered however most learners could only list unethical behavior instead of suggesting 'specific' examples of unethical behavior linked to the Case study. (3 out of 4)

Answer

- They may claim to have replaced old parts with new ones while they did not
- They may diagnose car problems wrongly
- They may over charge customers
- They may not complete fixing the car on time Any other relevant answer

(4 x 1) [4]

[30]

Positive Suggestions to Teachers

- Teachers should use definitions stated at the back of the syllabus, by making a copy of glossary words.
- Teachers should emphasise the correct spelling of words because some words when spelled wrongly have a
 different meaning when the teachers are assessing learners, they should penalize them for misspelling words.
- Teachers should expose learners on how to identify entrepreneurial ideas linked to different subjects.
- Teachers should cover all the specific objectives in the syllabus including all the financial statements.
- Teachers should emphasise the difference between capital and income when calculating profit.
- Teachers should give activities to learners to find out different ways of sustaining various natural resources.
- Teachers should make a clear distinction between the 4p's of the model of creativity and the 4p's of marketing mix.
- Teachers should give learners more case studies to practise on how to answer application questions.
- Teachers should expose learners to different data presentation methods e.g. Bar graph, pre chart, etc.
- · Teachers should train learners to use sentences when suggesting, not just stating words.

General Comments:

There is an improvement in the learners' work, most of the portfolios were submitted with all the tasks in them, only a few learners failed to submit all their tasks. All the typed work should be in font New Times Roman, font size 12. Learners should be encouraged to number their pages, especially in Task 4. All the reports should be written in past tense e.g Task 2 and 5. For Task 3, the planning should be written in the future tense and the feasibility report should be in the past tense. There were still some learners who used different ideas in task 3 and 4 which caused them to lose marks as they were supposed to have continued the most feasible idea from Task 2. Learners who did not attach any proof in task 5 or used a business idea that generates income, scored zero marks.

TASK 1

- 1 (a) Some centres included a creativity test tool, but they were not completed. The creativity test tool should be completed fully with the score, date and signature, for it to be awarded marks. The scores that the learners obtain should be aligned with the comment to be written by the learners. The format of the creativity test tool is in the syllabus on page 41 to 43.
- 1 (b) Learners should first state the outline in the correct sequence and then apply it in the next part. Some learners missed out on the whole 10 marks.

Step 1: Learners should choose from the nine challenges given in the syllabus on page 22, they should not come up with their own challenges or divert from the challenges given in the syllabus. Teachers are advised to encourage learners to choose different challenges as most learners only choose one challenge, e.g. not only one for a whole centre, as this creates a loophole of copying from each other, which isn't advised, and learners will lose marks by copying from each other. Learners should only choose the challenges that they understand well.

NB: If the challenge is wrong, the learners will lose all the marks from step 1 to step 7.

Step 2: Learners failed to come up with the problem based on the challenge given in step 1, some learners reversed the challenge instead, which is wrong.

Teachers should advise learners to formulate problems based on the challenge chosen.

Step 3: Many learners failed to develop assumptions based on the problem, therefore some learners came up with lengthy assumptions which made it difficult for the learners to reverse.

The assumption should be 5 short statements which learners think might cause the problem.

Step 4: Some learners failed to write their reversal in a coherent order based on the order of the assumptions. The same order of the assumptions should comply with the reversal.

Teachers are advised to make sure that the learners write the reversal in the same line with the assumptions.

- **Step 5:** Learners are expected to explain the action that can be taken to accomplish or achieve the reversal. Many learners failed to give the action.
- **Step 6:** Some learners chose from the assumptions instead of the reversal, in this step learners are expected to choose one reversal, that could be used to solve the challenge.
- **Step 7:** In the last step, learners are expected to write in a paragraph form, generating three new ideas and apply them. Most learners failed to generate new ideas, they only repeated step 5 instead.

TASK 2 (Choosing the idea)

Some learners found it difficult to explain the aim of the report.

Most of the learners failed to apply the creativity technique, instead they only defined the creativity technique. Learners are expected to apply how they are going to use the creativity technique to their preferred entrepreneurial idea.

Learners also failed to show the extent to which they poses the skills. Learners should give two skills per idea. The skills should be linked to problems or ideas identified.

Research method – learners are expected to identify and define three research methods, as well as apply how they used the research methods. The application should be done in the past tense.

Assessment and ranking – Most of the learners failed to assess their ideas properly as most of them still gave equal advantages and disadvantages.

Teachers are advised to assist the learners in assessing their ideas correctly when writing the advantages as well as the disadvantages. They should not be equal, it could either be:

Advantages	Disadvantages
3	5
6	2
7	1
0	8

The idea with the most advantages should be the chosen one, and the one with the least a dvantages should not be the chosen one.

NB: the advantages and disadvantage should NOT be 4 / 4 (balanced), when learners give equal advantages and disadvantage they will score a mark of Zero.

Most of the learners justified their chosen idea with only positive comments, learners are expected to give **three** positive comments on why they chose the idea and two negative comments on why they did not choose the other idea.

Most of the learners wrote different ways on how to go about getting from an idea to an enterprise, in terms of steps needed, time frame as well as cost implications.

Learners are advised to draw up a table form to fit in their activities, so that they can be aligned to all the topics provided. Most of the learners lost marks due to the separation of the topics.

This is how learners are expected to write the last steps of task 2.

Steps needed / activities	Time frame	Cost implication

NB: The most viable idea chosen by the learners should be the one carried over to task 3 and 4.

TASK 3 (FEASIBILTY STUDY)

Purpose of the feasibility study

Most of the learners failed to write the correct purpose of the feasibility study, some learners just copied the marking grid by giving points of the purpose.

Some learners wrote who their possible market is, competitors are, as well as their potential problems will be, as if the research was already done. This is still the planning part, learners don't have the answers or the data yet on who their possible market, prices, location, or competitors are.

Learners are expected to write in a paragraph form, their business idea which is already known from task 2 and further write what they want to find out, who their possible customers will be, where they will locate their business, what their customers' needs and wants are, and at what price customers will prefer to buy their goods or services, since the research has not yet been carried out.

Timing of activities

Most of the learners did well in this part, however, there are still some learners that indicated that they will draft up research instruments that are not correlating to what they will use.

Learners are expected to draw up a table at this part with the timing / time frame, which is very important. Learners are advised to write a research instrument, such as a questionnaire, interview and so forth to avoid losing marks.

Research methods

Most of the learners did well in this part, however learners are advised to include the research method that they will use in carrying out their research.

Learners are also advised to choose the research method that they will use in carrying out their research. Learners are also discouraged not to add other research methods that are not part of the three research methods mentioned early.

Target market / population

Most of the learners failed to explain their target market, their population as well as their total sample.

Target market, are the people that you are going, to buy your goods or services, learners should be specific and not generalize, e.g. most learners stated that their target market is their community members (who are your community members and which community is that?).

Population, learners are expected to describe the people that they are targeting.

Sample, learners are expected to write their total sample, which should be the same number as the tool attached.

NB: Teachers are advised to encourage the learners to have a total sample of a minimum of 5 and a maximum of 10 people.

Teachers are also advised that the correct linkage is only for the teachers to decide if the target market / sample audience, are linked to the products or services to be sold. Teachers should not give the marking scheme to the learners to avoid learners writing correct linkage in their task.

If the learner has indicated that their total sample is 5, 5 completed tools should be attached, plus the uncompleted one, which will be used to evaluate the questions.

Information needed

Most of the learners did not develop correct questions based on the important information mentioned early in the planning part or purpose of the feasibility study.

Teachers are advised to guide the learners in developing questions based on the important information as well as linking it to their businesses. The important information is: Potential customers, competitors, customer's preferences, appropriate price, location and other information linked to the enterprise.

Analyse data

Most of the learners lost a lot of marks in data analysis.

Learner should analyse the questions they used in their research instruments, nothing else.

The analysis should be done in tables, diagrams or an explanation for each question should be given.

Each question consists of 5 marks, 3 marks are for title, table, diagram or explanation of that specific question and the 2 marks are for the conclusion.

The title should either be; potential customers, location, competitors, price, customers preference or time.

The conclusion to be written should be brief and straight to the point, example, Most of the participants prefer white sugar.

Market feasibility report

Most of the learners did not write the correct format of the feasibility report, the correct format is;

- Introduction
- Methodology
- Findings
- Conclusion
- Recommendation

Introduction: Most of the learners failed to give the reason why the research was carried out. Learners are expected to write why the research was done.

Methodology: Most of the learners only explained and gave reasons why they chose that method of research, which is wrong.

Learners are expected to indicate the research method used, as well as how they used it or how they applied the method.

Findings: Learners are expected to summarize their data, and not to draw up graphs or tables in the findings.

Conclusion:

Most of the learners came up with their own conclusion which was not part of the data analysis. Learners are expected to copy the conclusion they wrote in their data analysis.

Recommendation: Most of the learners wrote the recommendation based on how the research went. Learners are expected to write a recommendation based on their conclusion.

References: Most of the learners failed to reference using the APA referencing style.

Some learners only wrote; books, and internet, which is wrong, the correct reference should be:

Surname. Initial. (year). Title. Publisher. City or town.

TASK 4 (BUSINES PLAN) Cover page

The cover page should be on its own; not completed together with the Table of content. The confidentiality clause should have space for the signature of both business owner and bank manager, but the space for the bank manager should not be signed.

Most learners did not obtain maximum marks because they mostly used one address, the owner should have an address as well as the business address for the learners to score marks.

Table of content

The table of contents should be in line with what is in the task, the page number should correlate with the page numbers in the task.

Description of the enterprise

This part was fairly answered, as learners still do not know how to differentiate between vision, goals and objectives.

Learners confused creative values and unique features.

Learners are expected to give a description on how they will satisfy their customer's needs.

Summary of market research

Most of the learners came up with a different summary of market research, which is not in pair with the one in their market research.

Marketing plan: was well answered by most learners, although there are still learners that are failing to give the description of their industry, as well as applying the marketing mix to their products or services.

Production plan: was fairly answered however, learners still struggled to write how they will produce their product/s or offer their services. The learners also failed to give their time frame of production as well as a proper description of their location. Most of the learners failed to describe their equipment, instead they only listed the equipment.

Organisation plan was well executed, but some learners failed to give the number of their workers.

Financial plan, was poorly answered as most learners failed to calculate their pricing strategies, break-even charts, as well as their profits and losses.

Most learners failed to write the projected income statements for three years as well as the balance sheets or financial position. Learners also failed to carry the net profit from the projected income statement, to the projected balance sheet.

Some learners drew up a cash flow forecast for only three months instead of 6 months. Under projected equipment, learners failed to write the amounts.

Action plan, Learners failed to write their activities in an orderly form. Teachers are advised to guide the learners to write in table form.

Advertisement, was fairly answered, although some learners did not include all the necessary information on their advert, some learners copied adverts from the internet resulting in zero marks.

In most cases the advertisement was a real disappointment, as most learners did not put in effort, little creativity was displayed. The principles of AIDA should be stated in writing. Most learners did not mention them.

Summary and Regulation

It continues to be a challenge as most learners could not obtain marks, this refers to the legal aspects, including the registration and operation rules and regulations, that should be limited to labour practices and policies about HIV/AIDS, learners are expected to link them to their business ideas, on how they will apply them.

TASK 5 (SOCIAL ENTERPRISE)

Most learners scored zero marks, as they did not carry out the task as prescribed.

Learners should refrain from using government institutions or go there with their own resources or own company, and come up with their own aims and objectives that includes problems that will be solved.

Other opportunities does not refer to already existing social enterprises or the one the learner was involved in but refers to other opportunities of social entrepreneurship.

Learners who carry out their own social enterprise, should write their own reports. There are parts that will be the same, but this should not be the whole report.

The proof MUST be stamped and signed, and one photo is enough not three, let the other proof be, e.g certificate of appreciation, testimonial or attendance register.

POSITIVE SUGGESTIONS TO TEACHERS

- · Learners should be encouraged to submit all five tasks to avoid losing marks unnecessarily
- Teachers should give clear guidance on what is expected in each task and should use the marking guide to guide themselves to help learners to efficiently execute their tasks and score higher marks. (Marking guides are found in the assessment manual)
- Learners should be encouraged to write neatly and should follow the sequence of the tasks given to them with clear headings and sub-headings.
- Steps should be taken at school level already, when learners copy each other's work and must be awarded zero or they should re-do the task before they are sent in for moderation to DNEA.

FASHION AND FABRICS

6153 Paper 1

GENERAL COMMENTS

To all teachers who did their utmost to demonstrate and deliver content presentation, your work is highly appreciated. Most candidates misinterpreted the questions based on given instructions and ended up not answering questions correctly. The question paper was balanced, covered the competencies in the syllabus and the instructions on the question papers were correctly followed.

COMMENTS ON INDIVIDUAL QUESTIONS

(a) Most candidates could not answer this question correctly; they could not give the Tunic A, Tunic B and 1 Dress C missing descriptions.

The correct answers were:

- (i) pullover(ii) loose fitting
- (iii) above hip length
- (iv) below hip length
- (v) midknee
- (b) This question was answered correctly by most candidates. They were able to give the correct pattern size.

The correct answer was:

Size 14

(c) Most candidates answered this question correctly; they were able to give correct fabric measurements. However, they added wrong units.

The correct answers were:

- (i) 2.40 m
- (ii) 1.80 m
- (d) This guestion was poorly answered; most candidates were not able to identify the accessory used to complete the garment.

The correct answer was:

Self-belt

(e) Well answered question; most candidates were able to give the correct fabrics suitable for making garments.

The correct answers were:

- stable knits
- chambray
- lightweight linen
- This question was poorly answered by most candidates. They could not explain how to stiffen a (f) (i) three-quarter length sleeve

The correct answers were:

- (i) A thin interfacing is tacked/ pressed against the wrong side of half of the cuff which forms the underside. By using interfacing to stiffen the cuff
- (ii) Only a few candidates managed to answer this question correctly, others were not able to list two fasteners that can be used to fasten a straight cuff.

The correct answers were:

- Button and buttonhole
- Press studs

(g) (i) Most candidates answered the questions correctly although some candidates could not identify the collar type on Tunic C.

The correct answer was:

Stand up collar/Mandarin collar

(ii) This was a fairly well answered question. Most candidates could not identify fullness on Tunic B.

The correct answer was:

Gathers

(iii) Few candidates managed to answer this question correctly. Most could not state the type of sleeve on Top A.

The correct answer was:

Gathered three-quarter sleeve

(h) (i) This question was fairly well answered; most candidates could not identify the opening.

The correct answer was:

Faced opening

(ii) Most candidates answered this question incorrectly; they could identify the machine stitch sewn along the three edges of the facing.

The correct answer was:

Top stitching

(iii) This question was a poorly answered by most candidates; they could not explain how the point of the opening should be strengthened.

The correct answer was:

By using smaller stitches for 1cm on either side of it /by sewing the area over with smaller stitches. By notching/stitching

(iv) Few candidates answered this question correctly, while others could identify hand stitches shown on Fig. 3.

The correct answer was:

slip hemming stitch/ hemming stitch

(v) This question was poorly answered by most candidates. They could not state one purpose of under stitching in Fig. 3.

The correct answer was:

To keep facing and its seam line from rolling to the right side of the garment. To keep the facing in position.

SECTION B

2 (a) Most candidates answered this question correctly. They were able to state three budgeting factors to consider when planning a wardrobe.

The correct answers were:

- Durability
- Income
- Individual taste/personality
- Age
- Sex
- Occupation
- Care
- Appearance
- Price
- Quality
- Fashion and style
- Occasion
- Season
- plan/need

(b) Most candidates mixed up questions for (a) with (b), so they could not explain the guidelines Frieda should follow when purchasing fabrics for her dress.

The correct answers were:

- choose small printed designs that are youthful
- choose colorful, small all over pleats which are popular as creases are not noticeable
- choose durable fabrics as it affects the construction and finish of the fabric
- choose fabrics that are colorfast. Buy fabrics with the specific guarantee that they are colorfast
- choose fabrics from the purest white to the brightest red with spots, stripes, checks, floral prints and even the most glaring colour combinations
- choose fabrics that are affordable and of a superior quality because they will give a longer service and remain attractive.
- Colour scheme
- Consider weight and the drape of the fabric
- Choose easy to care fabrics
- (c) This question was poorly answered by most candidates. They could not compare how the quality and price of clothing differs in department stores.

The correct answers were:

- Some styles will only be available in a few sizes and colours
- Presentation is selective
- The clothes are more expensive
- A variety of services for customers are available which include help and advice while fitting a garment, alteration to garments, obtaining a particular size and colour of a specific garment if this is not available.
- Facilities for accounts and the exchanging of clothing or the refunding of money.
- The merchandise is usually expensive because the departmental store has to finance and keep a large staff and attractive showrooms.
- They consider quality fabrics.
- (d) Most candidates were able to answer this question correctly. They were able to discuss the requirements for fitting garments at various stages.

The correct answers were:

- The position of the shoulder seams. (When shoulders seams are tacked)
 The shoulder seam must lie along the center of the shoulder, in line with the lobe of the ear and the bone on the knob of the shoulder.
- The bust level
 - Darts should point in the direction of the crown of the bust but should never end at bust level.
- The armholes (Sleeves are tacked to the armhole)
 - These should fit neatly and should not gape either in the front or at the back.
 - The armholes should not be hollowed out too much
- The neckline. (When collars are tacked to the neckline)
 - The garment must lie flat and fit smoothly around the neck.
 - When you bend slightly forward, the neckline should neither gape nor fall away from the body.
- The waistline (When fullness is tacked into the waistline)
 - Pull the bodice down smoothly under the string around your waist to see whether the bodice is not too long.
 - Move your arms forward and backward to ensure that you can move freely and comfortably.
- Position of side seams. (when side seams are tacked)
 - Must hang down vertically and should be in line with the bone on the shoulder knob, the elbow and the ankle bone.
- The hemline. (When the hem is tacked in)
 - This must be horizontal to the ground; it should not dip in the front or be shorter at the back.
- **(a)** This question was fairly well answered by most candidates, who were able to differentiate between pressing and ironing techniques.

The correct answers were:

Pressing

- Involves the use of steam with an up and down motion of the iron on to a damp pressed cloth.
- Is done by lifting and lowering the iron on the fabric to smooth and shape the garment
- The effect is achieved by the dampness of the cloth and the correct temperature of the iron.

Ironing

- Involves the back and forth movement of an iron directly on fabric to remove creases and to improve its appearance.
- Ironing is done on the wrong side of garment or fabric, as ironing on right side may cause a shine.

(b) Fairly well answered question; only a few candidates were able to state reasons for using a pressing cloth on a wool flannel fabric.

The correct answers were:

- Wool has the ability to hold vast amounts of water even when it feels dry
- It is great for delivering steam where you want it
- It keeps the fabric from becoming shiny.
- To avoid burning the fur on the wool (scorching)
- (c) This question was poorly answered by most candidates. They could not explain the causes of problems occurring when machine stitching.

The correct answers were:

- (i) The needle is blunt or too thick for the fabric
- (ii) You are probably pulling the fabric while you are stitching/using an incorrect needle size or fabric may be too thick for the type of needle used.
- (iii) The needle is not threaded correctly or the top tension may be too loose.
- (d) Most candidates answered this question incorrectly. They could not discuss how different long sleeves can be pressed after construction.

The correct answers were:

- Set the temperature of the iron for the fabric you want to press
- Keep the surface of the iron clean and test the temperature of the iron on a scrap piece of fabric
- Remove pins and tacking threads in hems and darts before pressing
- Always press on the wrong side of the garment
- Place a damp press cloth on top of the fabric to protect it from becoming shiny and to obtain a smooth surface.
- Do not push the iron backward and forwards: Press by putting the iron down lightly on the fabric, lifting
 it and putting it down again
- Work carefully and press only the parts that need pressing.
- Always press with the grain of the fabric to prevent the garment from stretching out of shape.
- Shrink away excess fullness by placing a damp cloth over the parts of the garment.
- Press with a warm iron until the fullness disappears and the fabric is smooth,
- Press finally on a finished garment on the right side.
- 4 (a) This question was easy for many candidates. Most candidates were able to explain factors that Frieda should consider before removing common stains from her uniform.

The correct answers were:

- Remove the stain as soon as possible; the older the stain becomes, the more difficult it is to be removed.
- Determine the cause of the stain and the type of fabric
- Some stains cannot be removed successfully at home; it is better to send the garment to a professional dry cleaner.
- Use water at first, applied with a clean cloth. Keep a towel underneath to absorb moisture and to prevent stains from spreading.
- Try the simple method at first and only apply more drastic treatment if that fails.
- Apply the stain remover several times rather than to try one long application on the fabric.
- Work outside or next to an open window, as some stain remover is inflammable.
- Do not iron/press on stains, they become permanent.
- **(b)** Poorly answered question by all candidates, who could not give clear instructions to explain how Anny could remove common given stains from her washable uniform successfully.

The correct answers were:

- (i) Scrape off surplus grease
 - Place the stained part over a bowl and pour boiling water through the stain from a height
 - Wash the garment thoroughly in hot soapy water
 - Rinse thoroughly
- (ii) If the stain contains milk, steep in cold water, rub lightly
 - Place the stained part over a bowl and pour boiling water through the stain from a height
 - Wash thoroughly
 - Bleach white cotton and linen with javelle water and rinse thoroughly.
- (iii) Steep the stain in surgical alcohol, cologne or Dettol
 - This may remove certain ink stains completely
 - Wash in hot water/cold water with soap until clean/ lemon juice, rubbing lightly
 - Rinse thoroughly

(c) Most candidates defined the meanings instead of the improvements. They could not describe how crease resistant and flame resistant finishes improve fabrics.

The correct answers were:

- Fabrics are treated with special synthetic resins which penetrate the fibre and make them more resilient. Cotton, linen, rayon and mixtures are treated with synthetic resins.
- The fabric will shed its own creases because of the elasticity of the fiber
- The fabrics are treated to make them crease resistant, become more elastic, durable and shrink resistant. They make clothes easier to wash.
 Flame retardant
- This process prevents the spread of flames.
- Fabrics are treated not to support combustion when the flame is no longer in contact with them.
- Cotton, linen and wool are subjected to a special chemical treatment.
- (d) Candidates explained the information found on care labels. They did not explain the importance of carefully labelling of garments to potential buyers.

The correct answers were:

- Care label is essential when making the decision to purchase clothing.
- Care label provide guidance of an accurate care label; it would not be known how to properly care for a
 particular garment which in the long run could ruin the fabric.
- Care label is important for careful caring of clothing in a proper way, it is possible the fabric could rip, come apart, or even shrink.
- Without proper labels, colour will run onto other fabrics while in the washing machine.
- Care labels provide special instructions to let the consumer be aware of how to care or clean the item.
- Care labels also explain to the consumers how much heat an item can withstand, if it were to be put into a dryer, or ironed to remove any wrinkles and creases.
- Care labels provide consumers with information regarding the fibre content of the fabric.
- Care labels help in promoting the brand identity
- Care labels are designed to communicate important information about the style of the clothing.
- **5 (a)** Candidates wrote properties of cotton and viscose instead of comparing the washability of fabrics made from cotton and fabrics made from viscose.

The correct answers were:

COTTON	VISCOSE
Cotton is best washed in a soapy solution in lukewarm water. Use soap powder or soap which does not contain much alkali.	Viscose is best washed in mild soap or soapless detergent and warm water.
Articles may be washed by kneading and squeezing them in warm water	Viscose is weakened when wet, so dry cleaning is recommended.
Very soiled parts should be rubbed.	To clean expensive or structured viscose clothing with interfacings like a blazer or formal gown, adhere to dry cleaning.
White cotton can be boiled, bleached in the sun or treated with chemical bleaching agents.	Simple clothing like unlined dresses, tops and scarves can be hand washed.
Coloured cotton can be stiffened with much diluted starch or commercial spray on starch if necessary to restore its crispness.	Viscose tops and dresses will require washing after every wear.
	Items like shorts and skirts need less frequent cleaning.
	Avoid twisting and squeezing, which can damage the fibres.

(b) Few candidates answered this question correctly, as they were unable to define durability and resiliency

The correct answers were:

(i) Durability

Refers to the ability of a fibre to withstand wear/ last longer, withstanding stress and strain. The durability of a fabric depends on the tensile strength, abrasion resistance, pliability, elasticity and the resistance to moths and mildew of the fibres from which it is made.

(ii) Resiliency

The springiness of a fibre or its ability to recover its shape over a period of time after it has been subjected to bending, stretching, flattening or twisting is called resiliency.

Fabrics made of resilient fibres have good crease recovery and consequently require very little ironing.

(c) Poorly answered question. Most candidates could not explain the properties of knitted fabrics in terms of care, safety and comfort. Instead they gave the properties of knitted fabrics.

The correct answers were:

Care	Safety	Comfort
The fabrics are wrinkle resistant, because of the elasticity of the fibre and the construction, so they will shed creases easily. Loosely knitted fabrics tend to lose their shape and sag. Knitted fabrics may shrink considerably unless special construction techniques and shrink resistant processes are applied. Most knits tend to have shading in one direction whether they are in solid colour or patterned, therefore all pattern pieces must be placed with the hemlines lying in the same direction.	Warp knits do not usually ravel, although some weft knits may ravel. All knitted fabrics have excellent recovery which is the ability of a fabric to return to its original shape after having been stretched. Weft knits will run or ladder when loop is broken. Warp knits are ladder resistant and will not run when a loop is broken but will form a tiny hole.	Knitted fabrics are warm because of the air pockets formed in their construction which provide insulation. Knitted fabrics are more absorbent because of their looser yarn twist.

(d) This question was answered correctly by most candidates. They were able to discuss the properties of cotton and nylon fabrics.

The correct answers were:

Cotton	Nylon
Cotton is strong, durable and has the unusual property of being stronger when wet than dry. Cotton is good conductor of heat and is fairly cool to wear in summer Cotton readily absorbs moisture but the moisture does not evaporate easily. It is comfortable to wear Cotton shrinks considerably and creases easily High temperature do not affect cotton Cotton is not very resilient and, therefore, crease easily Cotton is easy to dye Cotton is destroyed by strong acids Cotton is moth resistant but it is easily affected by mildew Cotton catches fire easily and burns rapidly because of its fluffy surface. Cotton is relatively cheap.	Nylon Nylon is made from the most elastic fibres, usually strong and light Nylon has a good abrasion resistance and wears well Nylon absorbs little moisture Nylon is very resilient and, therefore, has a good recovery from creasing Nylon is washable, so it is easy to launder Nylon does not shrink or stretch, so it can be drip dried Nylon can be heat set but is a poor conductor of heat. permanently pleated and embossed. Nylon takes dry cleaning well, as it is not harmed by solvents Nylon is not affected by alkalis and diluted acids but damaged by strong bleaches and concentrated acids Nylon is damaged by heat and melts at above 260

(a) This question was poorly answered by most candidates, who could not differentiate between a dart and a tuck.

The correct answers were:

Dart

- are folds in the fabric
- they are wide where the fullness is to be reduced and they taper to a point where fullness is to be provided.
- They will shape a straight flat piece of fabric to fit the curved areas of the figure.

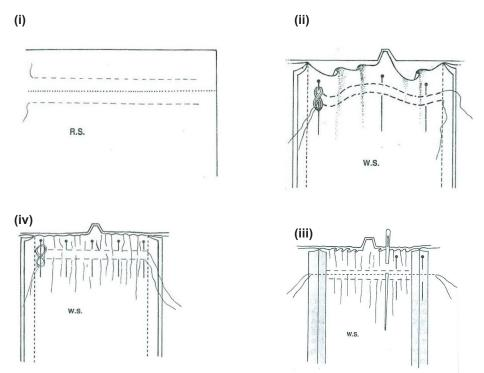
Tuck

- Is an even fold of fabric that can be stitched along all or part of its length
- They may be functional and used inside the garment or may be decorative when folded and stitched on the outside of the garment.

(b) Poorly answered question. Candidates could not describe by drawing and labelling how gathering can be done using a sewing machine.

The correct answers were:

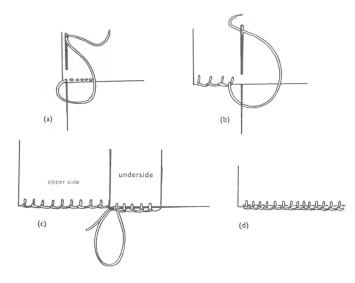
- Set the machine for gathering
- Stitch on the right side of the fabric so that bobbin threads are on the wrong side.
- Sew the first row of stitching above the fitting line and the second row below the fitting line. Leave long threads ends.
- Pin the stitched end to the corresponding straight edge, right side together, matching notches, centre lines and seam edges.
- Anchor both bobbin threads at one end by twisting them in a figure 8 around a pin.
- Gently pull on both the free bobbin threads, while on the other hand you slide the fabric along the threads to create uniform gathers.
- Adjust the gathers uniformly and pin at frequent intervals to hold them in place.
- Insert the pins at right angles to the rows of stitches, which will help you control the fullness and prevent tiny pleats from forming.
- Using diagonal tacking, sew just above the fitting line and arrange the gathers in an orderly way.



(c) This question was not answered correctly by any candidate. They could not explain using notes and clearly labelled diagrams how to sew a blanket stitch on a neatened seam of a cotton shirt.

The correct method was:

- Sew from left to right, holding the raw edge towards you.
- Begin by sewing a few running stitches along the edge of the fabric.
- Insert the needle at right angles to the raw edge and about 2mm to 3mm above the edge.
- Bring the needle out under the edge of the fabric but over the thread. Pull the thread through to form a loop on the edge.
- Make the next stitch by inserting the needle about 2mm to 3mm to the right of the last stitch.
- Bring the needle out on the edge of the fabric and over the thread leading from the first stitch. Pull the thread through to form a loop on the edge.
- End off by inserting the needle under the stitches on the wrong side and run it along for a short distance. Pull the thread through and cut it.



(d) A few candidates gave properties of knitting instead of warp and weft knitted fabrics. They could not discuss why warp knitting is easier to use then weft fabric, when making garments.

The correct answers were:

- The chance of shrinking is less in warp knitted fabrics.
- Warp knitted fabrics have a lower level of elasticity.
- The loops for warp knitting are to the length of fabrics
- Warp knitted fabrics are elastic in way of the length
- Warp knitted fabrics can be dry washed
- Warp knitted fabrics are tightly knitted
- Warp knitted fabrics have a fine appearance
- Loops are generally clean and smooth looking with a balance on the surface that gives it a crisp and neat look.
- The knitted fabrics are usually run proof; they do not ravel and they do not snag easily, because their structures are complex.
- These fabrics are widely available
- They are comparatively low in cost.
- These fabrics have strong but soft draping qualities, suitable for lining, lingerie and sleepwear.
- Weft knit fabrics are constructed with just one yarn which forms continuous rows of loops in a horizontal direction.
- The stretch of weft knit fabrics is greater in the width than in the length.
- If a loop of a weft knit fabric breaks, it will release other loops/stitches in a vertical row, causing a run or a ladder.
- Each stitch is looped over the one below it, thus they are likely to ladder quickly.

3. POSITIVE SUGGESTION TO TEACHERS

- Teachers are encouraged to emphasise key verbs as stipulated in the learning objectives of the syllabus during teaching as well as assessing of candidates.
- Candidates are expected to use their knowledge with understanding from the theoretical part of the subject content together with the practical skill content in order to be able to fully answer such questions to handle information and solve problems.
- In each question of Section B there will always be one discuss question whereby candidates are expected to
 give well discussed points with detailed explanations, illustrations or elaborations with a wide range of examples
 of different methods.
- **Note:** Construction methods for all the processes such as stitches, seams, fullness, opening, collar, fasteners, hems, edge finishes, cuff, sleeves etc. should be clearly explained.
- Candidates should be able to use clear diagrams to support their explanations.
- Such methods should then be taught before the practical/construction of specimens and garments commences.
- In centres that did not do well, teachers are strongly encouraged to use their syllabus to direct them and make sure that all aspects of the content are fully covered and understood by all candidates.

1. GENERAL COMMENTS

It is very important for all teachers to consult the coursework manual for fashion and fabrics, as all guidelines and procedures, pattern pieces and order of work of how to complete all specimens are clearly stipulated in that document.

Most candidates demonstrated average as well as a high standard in this component. It was noticed that most teachers have the ability to assist and encourage candidates during the preparation of the coursework files. However, some candidates' works proved that some teachers had neglected to supervise and monitor candidates during practical lessons to a point that some candidates did not manage to complete all practical work. Nevertheless, one cannot ignore the dedication, hard work and honesty shown by some teachers towards their tasks and exercises.

2. COMMENTS ON SPECIFIC ISSUES

PRACTICAL FILE

- The teachers should demonstrate the different processes to candidates in order to prepare them for the garment to be completed. However, it is important to stress cleanless/neatness during the working procedures because candidates are not allowed to wash any samples/specimens after or during construction.
- The teacher should put the school dated stamp on the samples/specimens before submitting them for external
 moderation.
- **NB:** The teacher should inform candidates that the practical files are part of the coursework and that, should some of the processes not to be completed; it will affect the total marks at the end of grade 11.
- Openings on specimens should be taken into consideration as most candidates did not do well with opening finishes. Specimen B should have a bound opening and a faced opening. A continuous wrap opening should be made on specimen A.
- Please note, measurements of all the processes are highly important and the teacher should guide the candidates during all the processes.
- Candidates' samplers should be ironed and folded properly to avoid creasing and all specimens should be finished
 off correctly.
- The collars made on most specimens were incorrect; each teacher should make use of the pattern pieces that were provided together with the syllabus or enlarge the ones found in the Coursework Manual.

GARMENTS and ACCESSORY

- The candidates with the guidance of the teacher should select a garment and an accessory.
- An accessory should be constructed to be worn with a garment to be completed in grade 11.
- The garment should at least include the following: an opening, a collar, an edge finish, a facing, a hem, some fullness, a sleeve and a zipper as well as other fasteners.
- Attention should be paid to machine skills and setting of tensions of an overlocker machine.
- Hand skills have improved but candidates should do the various types.
- An accessory should not be something a candidate picks, decorate and present as his/her work, as some candidates presented but it should be something that a candidate designs, makes and wears with the garment.
- Accessories should at least include the decorative stitches, a seam, fullness, an edge finish and any fastener.

• The teacher should by all means guide/help the candidates to choose designs that would be easy for them to make and have most of the processes required that are stipulated in the Coursework Manual.

Points for improvements:

- Teachers should make sure that none of the processes are omitted from any specimens.
- All prescribed process should be included on all specimens.
- Wrong sides of buttons should be correctly completed with a blanket stitch.
- Candidates should not wear their garments for a longer period of time except for fitting purpose. Some centres submitted soiled, dirty garments which is not acceptable and equally reduces the overall appearance of the garment.
- Hand skills should be developed. Most garments for the candidates had no hand stitches so most candidates lost marks on that criteria.
- **NB:** Kinds of hand stitches that can be demonstrated are hemming/slip hemming/ herringbone mostly on hems. Stitches should be properly formed, correctly started and ended well. They should be hardly visible on the right side of garments and very neat on the reverse side of garment.
- The teacher should help candidates with the choosing of accessory styles, looking at the requirements needed for the accessory, in order to obtain 20 marks. That accessory should be worn with the garment.

Interpretation and Manipulative skills of coursework

- Most garments constructed by candidates displayed a good fit and most styles suit candidates perfectly well. This
 indicates that the candidates will be able to use their garments in the future as well as be able to construct their
 own garments.
- Most garments show good colour combination with the threads corresponding with the colour of the garment.
- Most centres used the correct pattern pieces for specimens and interpreted them correctly. However, the wrong side
 of the specimens and garments need serious attention by all teachers. Candidates should be strongly encouraged
 at all times to cut off all loose threads after neatening.

FIRST LANGUAGE AFRIKAANS

6094 Paper 1

Paper 1: Reading and Directed Writing

Oor die algemeen het kandidate redelike netjiese werk gelewer. Daar is enkele sentrums waar leerlinge doodgekrap het, alles op een bladsy probeer indruk het en onleesbaar klein geskryf het.

Kandidate moet liewer altyd skryfstukke op 'n nuwe bladsy begin. Dan lyk dit netjieser en merk sommer makliker.

Die grootste probleem wat geïdentifiseer is, is dat leerlinge nie ordentlike vraagontleding doen nie en gevolglik nie die regte antwoorde verskaf nie. Daar sal dringend aandag daaraan gegee moet word.

AFDELING A

Vraaq 1 - 6

Vrae 1 – 3 was veelvuldige keusevrae. Leerlinge het net die simbool neergeskryf.



Vraag 4 Bespreek hoe Karen se werkslewe oor die afgelope 20 jaar verander het.

Van die kandidate het geskryf dat sy nou nie meer heelnag jol nie en eerder vroeg in die oggend begin werk omdat sy nou 'n kind het. Sommige het ook net geskryf hoe haar werkslewe nou is en nie die verandering aangetoon nie. Van die kandidate is verwag om te wys wat se werk sy gedoen het (in die strate gesing het, toe in die Café Barcelona), hoe dit verander het tot waar sy nou is (liedjieskrywer in eie ateljee, eie TV-program, ens.)

Moontlike antwoorde:

Straatsanger (Melville in Johannesburg), sanger in restaurant (Café Barcelona in Pretoria), arm, eerste vroulike rocker, verhoogkunstenaar ("Afrikaners is plesierig"), TV-aanbieder (Republiek van Zoid Afrika), liedjieskrywer (skryf waar sy gaan: bed, vliegtuig), welgestelde sakevrou (Ateljee Mothership), toekennings vir film en televisie gekry.

Enige ander aanvaarbare antwoord het ook krediet gekry.

Vraag 5 Bespreek hoe taal deur die skrywer gebruik word om Zoid se waardering en houding teenoor Afrikaans en Afrikaanse musiek oor te dra.

Baie kandidate het vae antwoorde en veralgemening gegee, bv. "Die skrywer gebruik stellings om die leser se aandag te vang" of "beeld Zoid op 'n positiewe manier uit". Sommige het ook daarna verwys dat sy in Zoeloe, Xhosa en Engels sing, wat niks met die vraag te doen het nie.

Moontlike antwoorde:

Sy praat van 'n spirituele (geestelike) ervaring om in jou moedertaal te sing. Sy vergelyk dit ook om in Afrikaans te sing met 'n akoestiese kitaar. Sy praat ook van die skatkis van Afrikaanse musiek wat hergebruik kan word. Dat 'n mens dit moet koester en bewaar.

Enige ander redelike antwoorde is ook in ag geneem.

[3]

[4]

Vraag 6 Uitnodigingsbrief aan Zoid gevra. Gebruik inligting in die leesstuk.

Baie kandidate het glad nie 'n adres geskryf nie of die adres verkeerd geskryf. Sommige het nie die brief afgesluit nie. Sommige kandidate kon nie besluit of hulle 'n formele of informele brief wil skryf nie. Baie kandidate was nie konsekwent met styl nie en dan "u" en dan "jy" gebruik. Van die kandidate het ook die hoofletter "U" verkeerdelik gebruik.

Kandidate moes na 'n aktiwiteit verwys waar Zoid moes kom optree. Die vereniging is nie 'n aktiwiteit nie, bv. "Die kultuurvereniging is oor twee weke".

Die vraag noem uitdruklik: gebruk die inligting in die leesstuk. Sommige kandidate het nie die teks gebruik nie en sommer enige ondeurdagte en ongevraagde inligting weergegee wat hulle uitgedink het.

Waarom Karen Zoid uitnooi na die skool? Kandidate moet ook kan besluit watter inligting is belangriker. Waarvoor is Karen Zoid bekend? Definitief nie omdat sy 'n enkelma is en tienermeisies daarmee kan identifiseer nie. En al sing sy soms ook in ander tale (Zoeloe, Xhosa en Engels) is dit nie die belangrikste rede hoekom sy by 'n skool moet kom optree nie. (So sing Dozi bv. ook in Zoeloe en Refentse ook in verskillende tale). Die fokus moes wees op haar belangrike en unieke bydrae tot die musiekbedryf.

Moontlike feite:

Gebruik die merkskema vir skriftelike werk en neem die onderstaande in ag by bepunting.

- Die doel van die brief is om haar uit te nooi om op te tree by die skool en waarom op haar (as sangeres) besluit is.
- Motivering oor keuse moet oor die musiekwêreld en haar bydrae gaan.
- Eerste vroulike rocker in Afrikaans.
- Het die rockwêreld soos 'n atoombom getref.
- Bekende TV-aanbieder van Republiek van Zoid Afrika.
- Sy is al 20 jaar in die musiekbedryf.

Struktuur

- Adres
- Aanhef
- Onderwerp
- Inleiding waarin doel verduidelik word
- Hoofdeel (bevat hoofpunte, motivering)
- Slotparagraaf, finale versoek, moet oortuig.
- Slot [20]

Afdeling B

Vraag 7 Die opsomming

Dit is verontrustend hoeveel leerlinge nie weet dat hulle wel 'n opsomming kry nie. Daarby het 'n hele paar nie geweet wat die formaat van 'n opsomming is nie en in losstaande paragrawe (amper soos 'n opstel) die vraag beantwoord.

Die vraag was 'n opsomming oor die redes waarom Karen Zoid en Laurika Rauch as ikone in die musiekbedryf in Suid-Afrika beskou word. Kandidate kon in een paragraaf die redes waarom Karen Zoid as 'n ikoon beskou word en 'n 'n ander paragraaf die redes waarom Laurika Rauch 'n ikoon is, bespreek. Kandidate kon ook die redes in net een paragraaf geskryf het.

Van die belangrikste foute was:

Die opsomming was te kort en gevolglik is belangrike feite weggelaat (geen lengte- vereistes is gegee nie).

Hopeloos te veel kandidate het probeer om ooreenkomste tussen Zoid en Rauch te soek en neer te skryf. Van kandidate ts vereis om die redes op te som waarom hierdie twee ikone onderskeidelik ikone in die musiekbedryf is. Hier en daar sal 'n mens wel een of twee feite kry wat ooreenstem, bv. Albei het al by Sun Arena voor 8 000 mense opgetree, albei het al in TV-programme opgetree, maar dan moet die antwoord nog verder gespesifiseer word.

Kandidate het soms klakkeloos uit die teks oorgeskryf. Uit die merkskema is dit duidelik dat kandidate feite in hulle eie woorde moet skryf.

Moontlike feite:

Opsomming

KAREN ZOID	LAURIKA RAUCH		
Bekend: eerste vroulike rocker	Ikoon van Afrikaanse musiekbedryf/musiekma		
Veelsydig: sakevrou, TV-aanbieder, sangeres, liedjieskrywer	Bekend as sangeres, aktrise, liedjieskrywer		
Optrede by Sun Arena voor 8 000 mense Republiek van ZA Live opgetree	Opgetree by Sun Arena/toegejuig deur 8,000 mense		
Aanbieder van eie TV-program Republiek van ZA, 6de reeks van Republiek van Zoid Afrika op kykNet	Bekend vir uiteenlopende genres		
Liedjieskrywer, sien haarself as liedjieskrywer	Teater en verhoog opgetree		
Eie ateljee Mothership	TV- reeks (Kinders van die wind vertolk)		
Toekennings: SAMA-wenner, versameling Saftas	7 lewenslange bydrae-toekennings (Innibos) opgeneem in Afrikaanse Heldesaal		
Afrikaanse musiek hergebruik ("repurpose")	Kultuurskat met tydlose liedjies		
20 jaar in die musiekbedryf	40 jaar in die musiekbedryf		
	Oorsee opgetree: UKkasie, Praag, Londen, Holland		
	Kabaretskeppings is uniek		

Enige ander aanvaarbare antwoord moet ook krediet kry.

Waak daarteen om dieselfde feit twee keer te bepunt.

Maksimum van tot 4 punte kan afgetrek word vir taalgebruik, spelling en uiteensetting.

15 feite + 5 taal en styl

Moenie klakkeloos oorskryf nie.

[20]

Taal en Styl

- Gebruik die onderstaande skema om die punt te bepaal:

5	Uitstekende formulering en fokus; bondig; voldoen aan lengtevereiste; oorwoë keuse van woordeskat; volgorde uitstekend.				
4	Goeie opsommingstyl; deurgaans goeie fokus; eie woorde goed gekies; bewyse van herrangskikking; korrekte lengte.				
3	Hoofsaaklik bondig met goeie fokus; goedgekose eie woorde.				
2	Mate van opsommingstyl (nie konsekwent nie); redelike fokus; slegs enkele voorbeelde van direkte oorskryf uit teks; kan effens te lank wees.				
1	Enkele voorbeelde van samevatting; geneig om fokus te verloor; blyke van begrip van teks/opdrag; bewyse van direkte oorskryf uit teks; te lank.				
0	Beskrywende, verhalende styl; dikwels sonder fokus; oorskryf uit teks hinderlik, wat gebrek aan begrip suggereer; karring aan.				

Vraag 8 Onderhoud met Laurika Rauch

Onderhoud handel oor haar professionele loopbaan die afgelope 40 jaar, m.a.w. nie oor man en kinders nie.

Sommige sentrums het nie die formaat van die onderhoud reg gedoen nie, maar het darem 'n dialoog geskryf waarvoor hulle krediet gekry het.

Moontlike feite:

Gebruik die aangehegte merkskema en neem die onderstaande aspekte in ag.

- Die doel van die onderhoud is om Laurika Rauch se professionele loopbaan (veelsydigheid en prestasies) oor die afgelope 40 jaar in die bedryf te vier.
- Feite wat genoem kan word (veelsydigheid)
- TV-optredes (Fyn net van die woord)
- TV-programme
- Vertolker van verskillende genres
- Kabaretsangeres
- Verhoogwerk gedoen
- Aktrise

Prestasies

- 7 lewenslange bydrae-toekennings by Innibos
- UKkasie-vertonings
- vertonings by Royal Albert-saal (Londen)
- Optrede in Prins van Oranjehal (Holland) met Metropole Orkest
- Praag opgetree
- Beskermvrou van WAT se Borg-'n-Woord-projek
- Opgeneem in SA Heldesaal

Enige aanvaarbare feite het ook krediet gekry.

[20]

Algemeen

Sommige kandidate sukkel om hulle korrek in Afrikaans uit te druk, met die gevolg dat hulle uit die teks oorskryf of feite verkeerd weergee.

Van die spel- en taalfoute wat voorgekom het, is:

"Impak wat u op ons taal het, is onmenslik".

"Geweld teen vroue is in 'n opdraand."

"brief word na u hart toe gevat"

"Ons skool is groot op kultuur."

"Sy is as ma van menswees beskou" i.p.v. "musiekma van menswees"

"aktriese" i.p.v. "aktrise"

"optreedings" i.p.v. "optrede"

"kunstenare" i.p.v. "kunstenaars"

"beruik" i.p.v. "bereik"

"verskye" i.p.v. "verskeie"

""bloodgestel" i.p.v. "blootgestel"

"hartelik" i.p.v. "hartlik"

"talle" i.p.v. "tale"

"beruid" i.p.v. "bereid"

"enkele ouer" i.p.v. "enkelouer"

"hardewerk" i.p.v. "harde werk"

"deur om ons waardering ..." i.p.v. "deur ons waardering ..."

" 'n ikon" i.p.v. " 'n ikoon" en meervoud "ikone"

"lobaan" / "lopaan" i.p.v. "loopbaan"

Baie dankie aan die onderwysers wat baie hard gewerk het om die kandidate goed vir die eksamen voor te berei. U goeie werk word waardeer.

Algemeen:

'n Groot hoeveelheid opstelle was gemiddeld en enkele opstelle was bo-gemiddeld.

Die verhalende opstelle was gewild, maar daar is oor al die onderwerpe geskryf. Daar was nie 'n aansienlike verbetering in die gebruik van skryftegnieke nie.

Die kandidate het oor die algemeen nie bevredigend gefokus op die onderwerp wat gevra is nie, maar dikwels hulle eie storie geskryf, sonder om die onderwerp in gedagte te hou.

Daar was nie werklik 'n verbetering in taalvaardighede en struktuur nie.

Daar word 'n gebrek in feitlike kennis openbaar en dit beïnvloed punte gegee vir onderwerpe 1, 3 en 5 negatief.

Die volgende aspekte behoort aandag te geniet:

- 1 Dit was duidelik dat die meeste kandidate se gebrekkige woordeskat aanleiding gee tot lae punte in die taalafdeling.
- 2 Een van die grootste taalprobleme is die gebruik van die verkeerde woordorde in sinne, asook sinskonstruksie.
- 3 Baie kandidate het gesukkel met paragrafering.
- 4 Voorsetsels word verkeerd gebruik.
- 5 Punktuasie- en spelreëls wat nie korrek gebruik word nie, veroorsaak onduidelikheid.
- 6 Min probleme is ervaar met die onnodige gebruik van direkte rede in die verhalende opstelle.

Aanbevelings:

- 1 Die analisering van alle tipe onderwerpe moet geoefen word.
- 2 Kandidate moet seker wees van die verskil tussen die tipes onderwerpe: (beskrywend, verhalend, bespiegelend, beredenerend en argumenterend)
- 3 Kandidate moet onderwerpe kan analiseer, sodat hulle presies seker is van wat van hulle verwag word.
- **4** Klem behoort ook geplaas te word op die belangrikheid daarvan om die regte onderwerp te kies, waarvan die kandidaat ervaring en/of kennis het.
- 5 Sinne wat te lank is belemmer die duidelikheid en vloei van die werk.

Kandidate behoort aan die volgende aspekte aandag te gee:

Algemeen

- 1 Hou by die onderwerp wat jy begin skryf het en moennie in die helfte van die opstel van onderwerp verander nie.
- 2 Doen beplanning.
- 3 Werk moet netjies wees en die titel en nommer moet bo-aan die bladsy wees.
- 4 Baie kandidate gebruik ook telegramstyl en laat veral woorde wat aan die begin van; 'n sin behoort te wees uit.
- 5 Sommige kandidate het nie vroeg genoeg in die opstel die onderwerp aangeraak nie.

Taal en Struktuur

- 1 Kandidate moet die beginsel van een hoofgedagte per paragraaf oefen en nie net vier paragrawe skryf nie.
- 2 Met die regte gebruik van punktuasie kan die kandidate die regte gevoel aan hul opstelle gee.
- 3 Verskillede tipes sinne sowel as die lengte en struktuur van sinne moet geoefen word.
- 4 Vaste uitdrukkings en idiome word dikwels geforseerd en buite konteks gebruik. Kandidate behoort te weet dat Engelse uitdrukkings nie woord vertaal kan word en dan net so gebruik kan word nie.
- Woordeskat behoort uitgebrei te word sodat kandidate i.p.v 'n beskrywing van 'n woord te gebruik eerder net die word gebruik. Bv: *om iets te verbeter i.p.v iets beter te maak*.
- 6 Dieselfde taal-en struktuurfoute wat verlede jaar gemaak is, is hierdie jaar herhaal.
 - Taalfoute soos bv. meer en meer i.p.v al hoe meer, die foutiewe gebruik van wie i.p.v wat, die foutiewe gebruik van voornaamwoorde, het algemeen voorgekom.

SPESIFIEKE ONDERWERPE

1 "Persvryheid en vryheid van spraak, is vandag belangriker as ooit"- Felix Frankfurter

Bespreek hierdie stelling.

'n Paar kandidate het hierdie onderwerp gekies, maar het meer op die *vryheid van spraak* gekonsentreer as op *persvryheid.* Die feite was nie bevredigend genoeg nie en die onderwerp is oorvereenvoudig.

2 Sy wys na die woorde op die bladsy voor haar. Dit kan nie waar wees nie ...

Skryf 'n vehalende opstel.

Hierdie was 'n gewilde onderwerp. Die onderwerp is in die meeste gevalle bloot as 'n laaste gedagte in die opstel gebruik. Die kandidate het min kreatiwiteit openbaar. Die meeste kandidate het vir hierdie onderwerp 'n gemiddelde punt gekry.

3 Daar word te veel / te min geld aan tegnologiese vernuwing in Namibië bestee. Wat is jou mening? Bespreek.

'n Paar kandidate het hierdie vraag beantwoord. Die punte vir hierdie onderwerp was gemiddeld, 'n gebrek aan feitlike kennis het die kandidate negatief beïnvloed.

4 Die jaarlikse huissport / interne atletiekbyeenkoms is die kleurvolle hoogtepunt van die jaar. Skryf 'n beskrywende opstel.

Dit was die gewildste onderwerp. Die meeste kandidate het hierdie onderwerp bevredigend geantwoord. 'n Gebrek aan kreatiwiteit was in enkele gevalle 'n probleem.

5 Is dit tyd dat die genadedood gewettig moet word in Namibië? Skryf 'n argumenterende opstel.

Die meeste kandidate het hierdie onderwerp uitdagend gevind. Die enkeles wat wel die onderwerp beantwoord het, het 'n gebrek aan feilike kennis gehad.

6 Die Afrikaanse taal en tradisies is outyds. Bespreek.

'n Hele paar kandidate het die onderwerp gekies, maar het die onderwerp nie reg geinterpreteer nie. Daar is of gefokus op taal, of op tradisies, maar nie op beide nie.

7 Waarom is dit belangrik om Moederaarde te bewaar. Bespreek jou mening

Die kandidate wat hierdie onderwerp gekies het, het gemiddelde punte behaal. Die meeste kandidate het nie gefokus op die belangrikheid van bewaring nie, maar eerder op wat die mens doen om dit nie te bewaar nie.

8 Die dag toe ek dit gewaag het ...

Hierdie onderwerp was baie gewild. Die meeste kandidate het die onderwerp reg geinterpreteer, maar 'n gebrek aan kreatiwiteit het die punte negatief beinvloed.

9 Is ons reeds so afhanklik van tegnologie dat geen sinvolle interasksie plaasvind nie? Skryf 'n bespiegelende opstel

Die meeste kandidate het hierdie onderwerp uitdagend gevind. Die kandidate kon net enkele redes aanvoer wat die vraagstuk beantwoord. Gebrekkige woordeskat en gebrek aan kennis het 'n negatiewe invloed gehad.

Oor die algemeen was die meeste van die skryfstukke netjies versorg. Dit is baie belangrik dat die totale bepunting vir beide skryfstukke op die voorblad aangebring word vir administrasiedoeleindes. Die tien kandidate wat deel uitmaak van die streekproef, se informasie moet in dieselfde volgorde op die "summary forms" verskyn as op die "excel sheets". Die kandidate wat die steekproef verteenwoordig moet op beide "summary forms" aangetoon word.

Literêre begrippe het meer deel gevorm van die bespreking. Kandidate moet ook die begrippe kan verduidelik. Dit help nie daar word na die "protagonis" verwys met geen verklaring nie. Die bespreking van Raka moet ook digterlike terme bevat en daar moet waardering gegee word vir die digter. Alhoewel daar 'n merkbare verbetering met onderwerpformulering is, is daar steeds gevalle waar onderwerpe steeds nie reg geformuleer word nie. Dit moet nie 'n vraag of 'n opdrag wees nie, maar 'n stelling. 'n Onderwerp soos: "Bespreek die kontras tussen Raka en Koki", is nie 'n onderwerp nie. Dit moet lees: "Die kontras tussen Raka en Koki verteenwoordig beide se karakters." Persoonlike respons beteken nie dat die kandidaat subjektief moet skryf nie. "Ek dink dat..." of "Ek het opgemerk dat...", kan vervang word met: "Die leser..." Die kandidaat moet dus objektief skryf.

Eksaminatore moet in ag neem dat kandidate wat kwalifiseer en aangaan om Afrikaans Eerste Taal op die AS-vlak te neem aan 'n uitdagende sillabus blootgestel gaan word wat baie meer gaan verwag as die O-vlak. Onderrig moet dus dien as voorbereiding daarvoor sodat kandidate die nuwe sillabus met selfvertroue kan aanpak. Temas moet ontgin word en in diepte met die kandidate bepreek word voordat die skryfstukke aangepak word. Daar is wel sentrumes wat uitsonderlike werk doen wat opreg wardeer word.

Werkstukke was oor die algemeen taalkundig goed versorg met uitsonderings. Die tik van die vraestelle moet ook sorgvuldig gedoen word. Dit is verkieslik dat "Times New Roman" as lettertipe gebruik word. 'n Lettergrootte van 12 is aanvaarbaar. Aanhalings moet in vetdruk of skuisdruk getik word. Daar word aanbeveel dat sentrums vroegtydig begin met die afronding van die skryfstukke sodat daar genoeg tyd is om aandag daaraan te gee. Kandidate moet gewys word hoe om "n" as letter reg te tik.

Dit is ook belangrik dat sentrums seker moet maak dat punte korrek oorgdera word. Sentrums wat klasgroepe deel moet asseblief standaardiseer. Indien nie, kan dit veroorsaak dat sentrums se punte afgemerk word waar een van die eksaminatore te hoë punte gegee het.

Die standaard van skryfstukke was van 'n beter gehalte met enkele uiteensonderings.

Die standaard van vraagstelling was die jaar bevredigend. Om ekstra afskrifte van die skryfstukke te maak en elke kandidaat se vrae direk op die skryfstuk self op te stel bleik duidelik om 'n wenresep te wees. Dit help ook die eksaminator om nie heeltyd toepaslike vrae te soek op die aparte blaai nie. Dit gaan outomaties daartoe lei dat die onderwerp verder ontgin word. Omdat die eksaminator ook vertroud is met die kandidaat se skryfstuk, gaan die gesprek beter verloop. Eksaminatore moet dus baie goed voorbereid wees, want die sukses van die mondeling hang van hulle af. Dit is egter die kandidaat se verantwoordelikheid om vertroud te wees met die inhoud van hulle skryfstukke. Hulle kry skryfstukke van vorige kandidate in die hande of ruil skryfstukke uit tussen sentrums. Tydens die gesprek is hulle meestal nie vertroud met die inhoud nie. Die uiteinde is abnormale bepunting, want die kandidaat kry uitstekende punte vir sy of haar skryfstukke, maar die gesprek toon die teenoorgestelde. Om dit te voorkom kan die skryfstukke gedurende klastyd geskryf word. Kandidate moet dan hulle werk na elke periode in die klas los. Verder kan die blaaie waarop hulle skryf geteken word om te verseker dat niks van buite ingebring word nie. Sodra die spertyd verby is en die skryftukke met aantekeninge van die eksaminator teruggegee word, kan hulle dit gaan tik. Die geskrewe werk moet dan weer saam met die getikte een ingehandig en gekontroleer word. Daar kan ook 'n oefenlopie vir die gesprek wees voor die eksamen. Sodoende weet kandidate wat om te verwag. Dit hoef egter net 'n paar minute lank te wees en slegs een skryftuk hoef gebruik te word. Sodra die kandidate die druk en spanning tydens die oefensessie ervaar, sal hule beter voorbereid wees vir die uiteindelike gesprek. Dit gee ook vir die eksaminator 'n aanduiding van kandidate wat gaan sukkel tydens die gesprek en hulle kan dan advies gegee word.

Die kandidate mag wel tydens die gesprek hulle skryfstukke by hulle hê, maar dit is baie belangrik dat antwoorde nie afgelees moet word nie. Dui ook daarop tydens die oefensessie. Sodra die eksaminator agterkom dat die kandidaat lees, moet die vraag in 'n ander rigting gestuur word. Daar is in die vorige verslag reeds genoem dat die eksaminator byvoorbeeld die volgende stelling kan maak; "Jy skryf in jou werkstuk dat Koki se poel simbolies is van wat hy verteenwoordig. Wat bedoel jy daarmee?" Die kandidaat kan dan reageer deur te sê: "'n Simbool is mos......en Koki se poel beeld dit perfek uit. In my skryfstuk gee ek die aanhaling (lees aanhaling). Dit beteken dat Die kandidaat voer nou die gesprek verder.

Standaardisering was ook veral by die gesprekke waar sentrums klasgroepe deel 'n probleem. Waar hierdie betrokke sentrums se punte nie min of meer ooreenstem nie, word beide groepe se punte aangepas. Die eksaminator wie se die punte op standaard is, se kandidate word dus benadeel.

Die verbetering van die standaard van die sentrums wat die verslae ter harte neem om te verseker dat kandidate na die beste van hulle vermoëns presteer, is opmerklik.

FIRST LANGUAGE ENGLISH

6095 Paper 1

GENERAL COMMENTS

It appears, once again, that many candidates who chose to write this paper were entered on the incorrect level. Many candidates struggled immensely to express themselves clearly and had trouble answering the questions asked of them using the correct style and language.

Teachers should ensure that candidates are capable of doing well on the particular level that they have been entered for. For example, candidates would have received better marks had they chosen to write the English Second Language examination instead.

Candidates must be taught to pay attention to the comprehension question mark allocation. Many wrote entire paragraphs to answer a question that was only worth one or two marks. Concision in this case is key.

It is unfortunate to see how many candidates were unsure of the correct format for the RDW questions, particularly the letter of application in Question 7. All RDW formats must be taught to the candidates and they must practise this enough to be comfortable to tackle these questions properly.

A worrying trend was the obtrusive, extensive lifting of information from the passage. This indicates that candidates were not comfortable with the vocabulary used in the passages. It also showed a lack of understanding.

Many colloquialisms were used throughout RDW pieces. As this showed a lack of understanding of correct style and tone, candidates' Style and Accuracy marks were low.

Sentence construction and punctuation continue to be a problem. The RDW pieces as well as the summary were filled with incomplete, run-on sentences due to an unawareness of sentence construction and lack of correct punctuation. Sentences starting with coordinating conjunctions should be avoided at all times. Candidates are unaware of how to use commas correctly.

Candidates are clearly not editing their work. Most pieces were riddled with careless punctuation, spelling and grammar issues that could have been remedied during the editing process.

Commonly confused words

his/he's principle/principal its/it's coarse/course excess/access

who/whose/whom/that/which whether/weather then/than soul/sole

conscious/conscience mean/means surrounding/surroundings

their/they're/there loose/lose many/much peeked/piqued anyway/any way

everyday/every day advice/advise blend/bland of/off

Words and expressions to be avoided

and so forth/etc/and the list goes on/and many more/just to name a few

we as people/we as citizens/we as learners/I personally

get/got a lot of guys kids things nice

Commonly misspelled words

english proffessional mordern persue truely

langauges atleast eventhough seperation highschool

inorder suprise oppertunity

COMMENTS ON INDIVIDUAL QUESTIONS

- 1 3 Multiple choice. Generally well answered. Candidates must be encouraged to read questions carefully so as not to make any careless errors.
- 2 Most candidates could answer the question.
- 3 Most candidates could answer the question.
- 4 Most candidates could answer the question.

Correct responses to Question 1-6:

Passage A

- **1** A [1]
- **2** C [1]
- **3** D [1]
- **4** English allows you to watch more movies ✓ and read more books ✓. [2]
- 5 It shows universities you are able to communicate/ understand/ speak/ express yourself/ are fluent in English.
 - It shows your level of skill/ qualification/ standard. [2]
- 6 The author's attitude is positive/ optimistic/ enthusiastic/ she thinks it is very important or good to learn English. ✓

Allow any two quotations or explanations from the text that shows the author's attitude is positive. ✓✓

- · A few options could be:
- The author only mentions the positive aspects of learning English.
- "the ways that knowing the language can help you as an English language learner."
- The title implies that learning English is of importance.

The letter of application was poorly answered. Unfortunately, it is apparent that many candidates have not been taught the correct format. Many candidates received a low mark for Style and Accuracy, as they did not attempt to persuade the university to accept them, nor attempt to advertise themselves as potential students. The information from the passage was merely placed in paragraphs in a letter format, with no persuasive style whatsoever.

Acceptable marking guide:

Use ADDENDUM D: MARKING GRID FOR DIRECTED WRITING TASKS (PAPER 1) to mark this question.

Both the sender's and receiver's addresses must be included.

A subject line must also be included.

A strong response will come across as persuasive and positive.

Candidates are expected to 'advertise' themselves in a letter of application.

Although the use of the correct format is expected in this question, candidates will not be penalised for making mistakes with the format.

[20]

[3]

The summaries continue to be the candidates' weakest point. Candidates were unable to select enough relevant information from the passages. Lifting was obtrusive. Additionally, candidates were unable to group points in a logical manner. The summaries were written in one whole paragraph, with content from both Passage A and Passage B written as one. Alternatively, the summaries were written in a narrative/discursive style, containing several short paragraphs. This made marking and reading guite difficult.

Summary: Expected responses and marking guide

A maximum of 15 to be awarded for content; a maximum of 5 for expression, based on the table below:

Why everyone should learn English (Passage A)

- opens new career paths/offers more career opportunities/new positions are available (NOT JUST "OPPORTUNITIES")
- 2. companies need employees who can communicate globally
- 3. sought-after employee
- 4. well-rounded person
- 5. study abroad
- 6. improve communication/ language skills
- 7. access more resources online
- 8. communicate with many more people
- 9. more entertainment
- 10. improves brain function/ brain health/ makes brain stronger
- 11. helps with memory/ concentration/ creativity
- 12. learn more things
- 13. Why we should encourage multilingualism (Passage B)
- 14. language is part of identity
- 15. specific way of thinking/viewing the world
- 16. culturally and historically significant
- 17. world would be boring/dull
- 18. diversity
- 19. pride in languages

ASPECTS OF WRITING

- **5** Excellent expression and focus. Concise (measure by clusters of ticks throughout). Obeys length instruction. Choice of vocabulary well-judged. Order excellent.
- **4** Good summary style, good focus throughout, own words well-chosen. Some evidence of reordering. Correct length.
- **3** Generally concise and well-focused, in own words well-chosen.
- 2 Some extended summary style (not consistent). Reasonable focus and only occasional lifting. May be a little too long.
- 1 Occasional examples of concision. Tendency to lose focus. Evidence that passages/questions have been understood. Some lifting. Too long.
- Descriptive, discursive/ narrative style, frequently unfocused. Lifting obtrusive, gests some lack of understanding. Rambles at length.

[20]

sug-

9 This question was poorly answered. Candidates struggled to use the correct format and tone. There should have been a clear difference of opinion between two learners in the debate; few candidates managed this. Furthermore, many candidates did not seem to know the correct format of the debate: it should have been in dialogue format. Many failed to read the question properly and offered only one point of view.

Debate: Acceptable responses and marking guide:

Use ADDENDUM D: MARKING GRID FOR DIRECTED WRITING TASKS (PAPER 1) to mark this question.

The names of the two learners involved in the debate must be written against the left-hand margin.

Dialogue must be written in block-form.

A strong response will show a clear difference in opinion between the two learners.

Focus should be on creating character through the use of diction, punctuation and stage directions.

Although the use of the correct format is expected in this question, candidates will not be penalised for making mistakes with the format.

[20]

POSITIVE SUGGESTIONS TO TEACHERS

Comprehension

When answering a question about the author's attitude, candidates must firstly state the attitude, and then quote or make specific references to the passage to support their answer. References to the passage's structure, title, punctuation, lexis or content itself are acceptable.

Candidates are not penalised for lifting from the text when they answer the comprehension questions. However, candidates must be encouraged to respond in full sentences, punctuated correctly.

Letter of Application

Paragraphing was weak. The use of transition or linking words from one paragraph to the other must be taught. In addition, topic sentences must be present in all paragraphs in order to ensure the correct focus. This will also avoid a list-like response in which structure is weak.

The introduction of the letter must mention its purpose. A conclusion should request a positive response.

No information must be quoted. Also, candidates must try to paraphrase the information as much as possible.

Summary

Candidates must write their summaries in two very clearly divided paragraphs, labelled according to the question. In this case, "Passage A" and "Passage B" would have been appropriate.

Sentences should be short and simple. No introduction or conclusion is necessary.

Candidates must be encouraged to paraphrase their points so as to avoid obtrusive lifting. Transition or linking words should be used between sentences to ensure a better language mark for this component.

Debate

The structure of this piece was expected to be that of a dialogue. It seems many candidates misunderstood the term "debate".

Candidates must not waste space nor time with introductions nor conclusions in their interviews, for example:

Learner 1: Good day, class. Today I am going to be for the exclusive use of English.

Learner 2: Hello, everyone. I am for bilingualism.

XXX

Learner 1: That is the end of my debate. Thank you.

Learner 2: Mine too. Thank you.

Candidates must use punctuation, stage directions and correct diction to create character and emotion. This will assist in candidates' Style and Accuracy mark.

It should be noted that marks are not deducted for incorrect format in any of the questions discussed above. However, using the correct format is expected of a first-language level candidate. In addition, it creates a good impression for the examiner and makes the marking a more pleasant experience. Finally, using the correct format assists the candidates in deciding the style of the piece asked.

Candidates should be taught how to do correct question analysis for each question. Many learners lose marks for Style and Accuracy as they do not know which tone and style to use for a particular piece.

It appears that every year, candidates are making the same mistakes. This could mean that teachers are not carefully reading through the examiner's reports to assist their learners as much as possible. A suggestion is that the head of department has a meeting with the First Language English teachers in which the examiner's report is discussed. After all, these documents are provided as a teaching tool for us all.

Teachers are commended for their hard work throughout the year. May you have a blessed 2023.

General comments

In 2022, 18 centres consisting of 435 candidates completed First Language English, Paper 2. It is unfortunate that some of the candidates entered by some centres obtain low marks and may not progress through to the AS Level. The assumption is made that enrolments are made on the insistence of parents or the school's management. Teachers should be vigilant in this regard and assist in giving realistic guidance to candidates.

The majority of candidates revealed a mature attitude in their writing. The choice of questions answered by the candidates played a vital role in their results. Practising and revising all essay formats consistently is a necessity in securing that candidates can confidently respond to the variety of questions set in the examination. Teachers need to be congratulated on the visible improvement of the standard of written work presented by the candidates this year.

Better results are directly linked to the effective teaching of the process of proper structuring of paragraphs and sentences, clearly indicating topic sentences and the clear distinction between the introduction, conclusion and the rest of the embodiment of the essay.

2 Comments to individual questions

Instructions were given to candidates to write an essay of 350 – 500 words on one of the nine presented topics. Candidates had to pay attention to punctuation, spelling and handwriting.

2.1 Discuss the changes that are needed to improve your country.

This question was answered by 47 out of the 435 candidates. The topic served to be a challenge to candidates because not many chose it and those who did evidently struggled. The candidates focussed on their own personal feelings towards the government solely, airing their voice which is advised, but in reality listed grievances, instead of being suggestive and developing their ideas on possible changes that could be made. This question opened itself to incorporating examples, personal scenarios or effective usage of statistics.

2.2 Write a narrative in which you discover something about your family which you never knew before.

Question 2 was answered by 134 out of the 435 candidates. This question was a favourite across the board, chosen by the majority of candidates. It was an interesting topic but candidates periodically struggled to be imaginative. Most essays revolved around a storyline founded in the mafia, aliens, werewolves and the idea of being royalty. In general, the candidates struggled to be original.

2.3. Give a detailed account OR description of a sport match.

This question was answered by 49 out of the 435 candidates. This topic was chosen by learners that participates in sport or loves to watch sport. Most candidates understood and executed the question well, while others were under the impression that they should describe a sport match in general.

2.4. Covid-19 has forced many education institutions to resort to online teaching. Discuss the pros and cons.

Question 4 was answered by 56 of the 435 candidates. This question seemed to be problematic to most who attempted answering it. This was surprising as one would expect they would tap from their own experiences during Covid-19. Many issues and ideas were listed but not well developed. The candidates only focussed on school while the question suggested educational institutions in general. Only a few candidates grasped and exploited the topic further.

2.5. End a narrative with the words, 'What a hypocrite!'

This question was answered by 46 out of the 435 candidates. The topic was another favourite among the candidates. Most candidates grasped the task well and wrote imaginative and original essays. A minority of candidates lost focus and wrote a narrative with an abrupt conclusion ending with the words 'What a hypocrite!' It was evident that some candidates did not know what it means to be a hypocrite.

2.6. 'Art enables us to find ourselves and lose ourselves at the same time.' Discuss.

Question 6 was answered by 22 out of the 435 candidates. Not many candidates chose this topic, but those who did, did quite well. It can be deciphered that the candidates that have a love for art or are artists themselves. Most essays written were original and descriptive. The frequent mentioning of art as a tool to promote mental health proved relevant.

2.7. Describe the scene after an unexpected rain shower.

This question was answered by 40 out of 435 candidates. It seems that that the candidates enjoyed the visual descriptions of the scene after a rain shower. Some candidates misunderstood the topic and interpreted it as a thunder or hail storm. Some elaborated on the aftermath of a flood. The aspect of the rain shower being 'unexpected' was also misinterpreted by a few candidates.

2.8. How was nature been revitalised through the Covid-19 pandemic?

This question was answered by only 5 out of 435 candidates. The candidates who chose this topic did extremely well and were well informed on the topic. The personal interests of the candidates were reflected in their answers. It was surprising that only a few candidates attempted to answer this question as Covid-19 and all aspects concerning it had been frequent points of discussion on social media and in the news.

2.9. Carefully look at the photograph and write about it in any way you like.

Question 9 was answered by 36 out of 435 candidates. Not many candidates attempted to answer the question. The challenge was that the question was totally open for interpretation. Some candidates did very well, whilst others lost focus and struggled to execute the task.

3. Positive suggestions to teachers

More centres and candidates enrolled for First Language English in Grade 11 than last year. The teachers are to be congratulated on their efforts assisting the candidates to perform at their best. However, it is evident that some candidates were not able to master the requirements to pass well enough to get a C-symbol to continue to AS-level in Grade 12. It must be well understood that a candidate who gets a D-symbol in grade 11 in First Language English does not - at this moment - qualify to take First or Second Language on AS-level in Grade 12. It is suggested that subject teachers are more involved in the enrolment process at the beginning of Grade 11 to guide candidates in making realistic subject choices in grade 11.

Candidates need to be reminded to number their question selection clearly and start their essays with a proper heading.

Candidates should be taught how to properly plan their chosen topic. The external and internal structure of the text must be clearly TAUGHT and APPLIED by candidates. External structure suggesting a clearly linked introduction and conclusion with meaningful paragraphs in-between. Internal structure suggesting the use of clear topic sentences and the use of keywords or discursive markers to link ideas and paragraphs internally. Cohesion is important: these links assist in the progression of a plot and developed ideas. Teachers may assist in aiding candidates to understand the difference between listing ideas and developing ideas.

Elongated sentences should be discouraged. Sentence structure is essential as complex sentences create ambiguity. A variety of compound and simple sentences will create a linguistic impact. Simple sentences should be used to attract the reader's attention to important details, whilst complex sentences should be used to convey information and the natural flow of the storyline.

Candidates struggled to express their ideas creatively, yet naturally. Guidance in the usage of rhetorical questions, the rule of three, idioms and the natural expressions is advised. It is advised to teach candidates how to explore the usage of ALL examples of punctuation effectively, beyond the comma and full stop.

4. General issues

Grammatical issues include:

Candidates should be discouraged to use colloquial language. Creative diction is possible by using idiomatic language in context and paying special attention to the correct usage of abbreviations, concord and apostrophe in general. The correct changing of tenses, the incorporation of irregular verbs and the inclusion of articles proved problematic to a large number of candidates.

Punctuation

Using 'i', as a personal pronoun, is still wrongly used by certain candidates. Punctuation usage is basic. The omission of full stops is a concern.

Spelling

Really, a lot, grateful, cannot, disappointed, receive, achieve, fuel, environment.

Words confused and wrongly used

there/their	where/were	it is/it's	practise/practice	advice/advise
principal/principle	stationary/stationery	too/to/two	weather/whether	dessert/desert
this/that cause/because	these /those get/got	laying/lying setup/set up	spent vs spend your/yours	everyday/everyday, less/fewer
loss/lose/loose	country/countries	quit/quiet/quite		

Overused words and colloquial expressions to be avoided:

Okay, nice, seriously, basically, lids, wanna, 'like' this and 'like' that... and then, and then, and then...

things, stuff, as people, a lot of guys, we as citizens, we as scholars, coz.

The usage of SMS language must be discouraged.

General Comments

The general standard was satisfactory with the large majority of candidates showing a sound knowledge of the set texts.

It seemed that apart from the compulsory component, the most favourite genre selected by centres was prose with *Maru* as well as short stories. The least favourite genre proved to be drama as only one centre submitted assignments based on *Nothing but the Truth* and one on *Othello*. Answers reflecting a wide range of performance were seen on each of the texts attempted by the candidates.

Those centres who executed the form filling and other paperwork with great care are applauded for their effort. This eased the task of the external moderators significantly.

Please remember that both the MS 1 and 2 forms should be submitted with the printouts of the marks on the USB. Pay careful attention when transferring the marks to the USB. In addition, remember to "please put an asterisk (*) against the names of the learners whose interviews have been recorded". (p 33)

Furthermore, absentees should always be indicated with a 999 on the USBs.

Comments on the written assignments

Bibliographies were often missing. It is important that candidates reference the resources from which information was taken. It was clear that the internet was used in a number of cases which makes attention to referencing all the more important.

Additional research should be done with great care. In addition, teachers and learners should be objective and not merely believe any interpretations that they find on the internet. A successful approach would be to first allow the students to analyse the given text before teachers supply additional notes.

A huge concern is not only the integration of quotes but also the referencing of quotes. Since these are open-book responses, it is expected that page and line references are given. Further integration of evidence needs urgent attention.

Ensure that the samples sent in for moderation are "representative of the whole mark range of the learners at the Centre, with marks spaced as evenly as possible from the top mark to the lowest mark." (p 32; NSSCO syllabus)

Assignments generally adhered to the prescribed word count. However, with a word count of "approximately 600 words each" (p 22; NSSCO syllabus), it should be clear that comparisons of poems or short stories are not the conducive questioning technique. On the NSSCO level, candidates are not expected to compare and contrast. The best approach is to focus on one piece at a time.

Regretfully, bibliographies were often missing too.

Comments on the topics

Some topics were vague, ambiguous and overlong. Instead of advantaging the candidates, they seriously disadvantaged them. Refrain from asking learners to "Analyse "Dulce et Decorum est". Prompts like that often led to summaries of line-by-line analyses of the work. Rather ensure that the questions focus on a specific theme like "Discuss how Wilfred Owen depicts war in "Dulce et Decorum est". Remember, this is the ideal opportunity to prepare your learners for the literature studies on AS level. Thus, the questioning techniques of AS level can actually be practised in Grade 11 already. The phrasing of AS level is typically:

"Discuss HOW the poet/writer/author/playwright reveals the THEME of ... in ... "

Formulating your questions this way may assist your candidates at an early stage to respond properly to their literature.

Moreover, when the discussion was based on more than one text, candidates often crammed all the literary devices into one paragraph which led to a mere list of devices. It is far more beneficial to develop each point properly by focusing on the specific usage of a literary device in a specific example and then explaining the specific effect created.

In addition, discourse markers were far and few between. It is one of the first aspects that learners need to be made aware of to create flow and cohesion in their writing. Teachers should encourage candidates to use these at all times. The syllabus requires the demonstration of "overall coherence" (p 22; NSSCO syllabus). This is the beginning of cohesion and flow.

Although it might be beneficial to place the text in context, it is detrimental to veer off into general discussions on the given topics.

The following misinterpretations must be discussed with the learners:

- Thomas does not expect his father to fight against death in **Prayer before birth** but rather not to give up living.
- Ms Helen (The Road to Mecca) did not die in the play.
- "Alter ego" and foils should not be confused in Maru.

It is unacceptable to note that there is no evidence that certain centres covered more than 2 genres. As stipulated in the NSSCO syllabus (p 22) literature should be "based on a reading list divided into three genres: poetry, prose and drama. Learners should write their assignments on **two** of the genres". Clearly, this should be reflected by each centre, even if the centre is quite small "the texts [should be] evenly distributed over the three genres" (p 22 of NSSCO syllabus).

When learners only respond to African poetry, suspicion is also raised as to whether 20 poems, as prescribed in the syllabus, were discussed in class.

Focusing only on a percentage of the prescribed literature clearly disadvantages the candidates as they will not be sufficiently prepared for AS levels.

Comments on the topics marking techniques

All assignments should be marked thoroughly by the examiner. This includes indicating language errors. It is worrisome that so many assignments reflect poor language usage. The external moderator is only expected to moderate and not mark the assignments from scratch.

All components of the marking grid should be indicated on the assignments. This guides the moderator and will also assist the moderator in discerning how the marks were awarded.

Awarding a total mark out of 15 only without indicating the skills assessed (See Addendum A of NSSCO Syllabus) does not suffice.

It is advisable that the marks with the sub categories according to the syllabus are reflected on the cover page of the assignments. The candidates may create one cover page for both assignments or a separate cover page for each. The cover pages must reflect the following:

- Examination name and code
- Centre name and number
- Date of the examination
- Candidate name and number
- Genres and topics that are discussed by the specific candidate

The first page of the assignment must reflect the topic verbatim as provided by the examiner. Learners should not merely summarise the topic for their own convenience, e.g.: "love in Sonnet 116". It should rather be a proper statement or question like "Discuss the ways in which Shakespeare depicts love in Sonnet 116."

The word count should always be reflected at the bottom of the assignment. Please note that an Ordinary Level learner is expected to write about 600 words. That means that each assignment should be 10% more or less than 600 words.

Teachers should also ensure that candidates have a bibliography at the end of their assignments.

It is important to consult the syllabus to adhere to the expectations of the syllabus. For instance, the syllabus clearly states that "poetry is [a] compulsory" (p 22 NSSCO syllabus) component of the literature examination. Learners who haven't done poetry will unfortunately be disadvantaged in their examinations.

When marking the assignments, it is important to indicate the language errors as they clearly influence the candidate's marks: "write in well-constructed paragraphs, using complex sentences and showing accuracy in spelling, punctuation and all aspects of grammar and orthography." (p 29; NSSCO syllabus)

It is also clearly stated that orals must be conducted on both assignments: poetry and prose/drama.

General Comments

The general standard was satisfactory with the large majority of candidates showing a sound knowledge of the set texts.

It seemed that apart from the compulsory component, the most favourite genre selected by centres was prose with *Maru* as well as short stories. The least favourite genre proved to be drama as only one centre submitted assignments based on *Nothing but the Truth* and one on *Othello*. Answers reflecting a wide range of performance were seen on each of the texts attempted by the candidates.

Those centres who executed the form filling and other paperwork with great care are applauded for their effort. This eased the task of the external moderators significantly.

Please remember that both the MS 1 and 2 forms should be submitted with the printouts of the marks on the USB. Pay careful attention when transferring the marks to the USB. In addition, remember to "please put an asterisk (*) against the names of the learners whose interviews have been recorded". (p 33)

Furthermore, absentees should always be indicated with a 999 on the USBs.

Comments on the topics

Some topics were vague, ambiguous and overlong. Instead of advantaging the candidates, they seriously disadvantaged them. Refrain from asking learners to "Analyse "Dulce et Decorum est". Prompts like that often led to summaries of line-by-line analyses of the work. Rather ensure that the questions focus on a specific theme like "Discuss how Wilfred Owen depicts war in "Dulce et Decorum est". Remember, this is the ideal opportunity to prepare your learners for the literature studies on AS level. Thus, the questioning techniques of AS level can actually be practised in Grade 11 already. The phrasing of AS level is typically:

"Discuss HOW the poet/writer/author/playwright reveals the THEME of ... in ... "

Formulating your questions this way may assist your candidates at an early stage to respond properly to their literature.

Moreover, when the discussion was based on more than one text, candidates often crammed all the literary devices into one paragraph which led to a mere list of devices. It is far more beneficial to develop each point properly by focusing on the specific usage of a literary device in a specific example and then explaining the specific effect created.

In addition, discourse markers were far and few between. It is one of the first aspects that learners need to be made aware of to create flow and cohesion in their writing. Teachers should encourage candidates to use these at all times. The syllabus requires the demonstration of "overall coherence" (p 22; NSSCO syllabus). This is the beginning of cohesion and flow.

Although it might be beneficial to place the text in context, it is detrimental to veer off into general discussions on the given topics.

The following misinterpretations must be discussed with the learners:

- Thomas does not expect his father to fight against death in Prayer before birth but rather not to give up living.
- Ms Helen (The Road to Mecca) did not die in the play.
- "Alter ego" and foils should not be confused in Maru.

It is unacceptable to note that there is no evidence that certain centres covered more than 2 genres. As stipulated in the NSSCO syllabus (p 22) literature should be "based on a reading list divided into three genres: poetry, prose and drama. Learners should write their assignments on **two** of the genres". Clearly, this should be reflected by each centre, even if the centre is quite small "the texts [should be] evenly distributed over the three genres" (p 22 of NSSCO syllabus).

When learners only respond to African poetry, suspicion is also raised as to whether 20 poems, as prescribed in the syllabus, were discussed in class.

Focusing only on a percentage of the prescribed literature clearly disadvantages the candidates as they will not be sufficiently prepared for AS levels.

Comments on the speaking assessment

The syllabus clearly states that "the oral test will consist of a conversation and discussion of approximately 15 minutes based on the learner's assignments." (p 23; NSSCO syllabus) Some orals were a mere 9 or 10 minutes long (including the warm-ups) and others were exceedingly long – up to 19 minutes. The actual oral test should be about 10 - 12 minutes in duration.

Beware of wandering off topic into general discussions about war or the political background of the literary text. Candidates should remain focused on the prescribed texts and be able to provide relevant evidence from the studied text.

Please note that even though the syllabus expects the examiners to record the warm-up, the external moderators would like to dissuade the examiners from doing so.

Candidates who read their answers from the assignments are severely disadvantaged by the examiner as the syllabus clearly states "the teacher will raise points made in the written tasks and provide opportunities for the learner to **develop ideas and express opinions**. The conversation should then develop into a **wider examination of the texts studied** in which the learner will be required to demonstrate knowledge of content and to give simple critical responses." (p 23; NSSCO syllabus)

"The personal response to such matters as character, style, setting and theme will also be required." (p 23; NSSCO syllabus) A personal response is not a discussion of the general theme of war or apartheid or a simple opinion on the text.

Mere interviews will not be advantageous for the candidates as they cannot establish a conversation if the teachers do not engage with the candidates. Remain focused and respond to what the candidates are talking about. Some teachers are commended on their approach towards the learners.

Avoid asking candidates to "take you through" or to "tell you what they think of the text". Also, avoid any praise such as "Excellent" or "Well done".

It is important to remember that 5 learners of each examiner in a centre should be sent in for moderation. If the centre chooses only one examiner for all the learners, the 10 recordings should still consist of 5 learners from each teacher in the centre.

Always remain objective during the speaking test. Learners will eventually also calm down and be able to respond adequately to the teacher's prompts. Refrain from writing and making unnecessary noises while the speaking test is conducted. Give the candidates ample time without interruption to answer their questions.

Please do not disadvantage your learners but familiarise yourselves properly with the syllabus. If you are still uncertain, experienced teachers are always available to assist you in your endeavours. Do not hesitate to contact them. The DNEA will also be willing to assist you with the names of experienced teachers who will assist you in this matter.

Lastly, teachers are urged to use this golden opportunity to prepare learners properly for their examinations. Perhaps it might improve the performance and help learners to minimise the workload on AS level.

FIRST LANGUAGE GERMAN

6096 Paper 1

GENERAL COMMENTS

Candidates need to demonstrate comprehension of the stimulus texts, the ability to consolidate information from the texts and relate to it to perform well in this paper. Additionally, candidates need also to express an opinion about the issues addressed and develop own arguments. Candidates struggled less with the parts of the paper that go beyond comprehension and recounting content than in previous years.

The Question paper adhered to syllabus content and the Namibian context. No mistakes could be detected in the presentation or the format of the paper. Thus, no particular leniency or stringency had to be applied during marking. Generally, candidates seemed well prepared. Language proficiency was not always of first language quality, but more candidates than in previous years showed first language proficiency. Almost all candidates achieved 50% percent of the total marks. The majority of candidates delivered satisfactory to good results and a there were number of very exceptional results.

Demonstration of comprehension, knowledge, application of correct terminology, expression of appreciation and opinion were clearly more visible this year than in the previous years, which can be attributed to the fact that all Grade 11 German First Language candidates took the NSSC Ordinary examination this year and not only candidates considered too weak for Higher Level.

Question 1-7

- 1 Die Frage, ob Musik beim Lernen hilft,
 - A kann eindeutig mit "Ja." beantwortet werden.
 - **B** kann nicht eindeutig beantwortet werden.
 - **C** kann eindeutig mit "Nein." beantwortet werden.
 - **D** wurde bisher gar nicht in Studien untersucht.
- 2 Wenn man beim Lernen Musik hört, sollte die Musik
 - A keinen Text haben, aber viel Werbung enthalten.
 - **B** keine Werbung enthalten, aber Text haben.
 - C starke Emotionen auslösen.
 - **D** weder Text noch Werbung haben und keine Emotionen auslösen.
- 3 Bei Arbeit, die schnell erledigt werden muss,
 - A kann man zur Unterstützung auch schnelle Musik hören.
 - B sollte man möglichst entspannte Musik hören
 - **C** sollte man gar keine Musik hören.
 - **D** sollte man Naturklänge einspielen.

Beantworten Sie die Fragen 4 und 5 in eigenen Worten und ganzen Sätzen.

- 4 Warum sollte man beim Lernen keine Tanzmusik hören?
- 5 Was ist der Vorteil daran, eine Playlist für die Musik beim Lernen zu erstellen?
- 6 Nenne die zwei Aspekte der Musik, auf die man besonders achten sollte, wenn man beim Lernen Musik hört.
- 7 Nennen Sie das menschliche Organ, dem der Takt der Musik beim Lernen angepasst sein sollte.

Overall candidates performed well, but not as well as expected in this multiple choice and short answer type question, which is also considered to be the easiest in this paper. All candidates scored 5/10 or higher for these questions.

Question 8

8 Sie lernen gerade für Ihre NSSC-Prüfungen und haben dabei ausprobiert, wie das Lernen mit unterschiedlicher Musik funktioniert. Schreiben Sie Ihrem/r beste/n Freund/in in einer Email, welche Erfahrung Sie gemacht haben und was Sie empfehlen/nicht empfehlen können. Beachten Sie dabei die Form und sprachlichen Mittel der informellen Email.

Ihre Email sollte eine Länge von anderthalb (1 1/2) Seiten nicht überschreiten.

All candidates were familiar with the format of the informal e-mail. A good number of candidates demonstrated very good ability to consolidate information form the text with personal experience and suggestions. All candidates used the appropriate language register and demonstrated high levels of creativity and originality. Quality of language and expression was generally satisfactory with some very good performances; in most cases grammar and spelling were faulty and sentence construction and idiomatic expression were either simple or slightly awkward. There were some candidates with a very good command of sentence construction and idiomatic expression.

Most candidates achieved around 60% or more of the marks in this question.

Question 9

9 (Text 1 und 2) Im Text 1 werden hauptsächlich Tipps für das Lernen mit Musik gegeben, im Text 2 beantwortet ein Experte kritische Fragen zum Lernen und Arbeiten mit Musik.

Schreiben Sie eine Zusammenfassung der beiden Texte. Schreiben Sie etwa eine (1) Seite in einem zusammenhängenden Text, nicht in Stichpunkten.

[20]

Candidates generally achieved 60 - 70% of the marks in this question. Most candidates were able to adequately summarise both texts in one text, while a number of candidates still produced separate summaries.

Many only scored 2/5 for Quality of language and expression.

All summaries were within the prescribed length.

Question 10

10 (Text 1 und 2) Sie haben gerade die Information zum Lernen mit Musik auf der learnattack-Seite und das Interview mit Professor Jäncke auf Die Zeit Online gelesen und gehen danach auf ein Forum im Internet, wo die Vor- und Nachteile des Lernens mit Musik besprochen werden. Hinterlassen Sie einen Kommentar dazu im Stream des Forums, in dem Sie sowohl Informationen aus den beiden Texten als auch Ihre eigene Erfahrung und Meinung einbringen. Beachten Sie dabei die Form und sprachlichen Mittel des Kommentars.

Ihr Kommentar sollte eine Länge von anderthalb (1 ½) Seiten nicht überschreiten.

Performance in this question was the weakest. Quality of language and expression was generally satisfactory, with some candidates standing out with work of exceptional quality. Most learners seemed unfamiliar with the format and tone of the commentary and resort back on either summary or the argumentative essay. In many cases grammar and spelling were faulty, sentence construction and idiomatic expression were slightly awkward. Most candidates obtained 40-60% of the marks in this question.

While most of the commentaries were withing the prescribed length, most of the paragraphs were a bit lengthy and long-winded for a commentary.

COMMENTS AND SUGGESTIONS FOR TEACHERS

Increased exposure to magazine and newspaper texts that lend themselves to comparison and summary could possibly further increase performance in this paper, enhance language and expression skills. Please, point out that summaries should be delivered in ONE flow text structured in paragraphs, not in bullet points and not in two separate summaries.

Please continue to familiarise learners with different types of texts, and their format and characteristics, so that they can produce texts in the correct formal and appropriate language register. Text production and developing own thoughts from stimulus texts should continue to be practiced in class. Creativity and originality are appreciated when marking this paper, continue to encourage this alongside routine answers.

Lösungsschlüssel und Erwartungshorizont

Abteilung A

1 B

2 D

3 A [3]

4 (a) Tanzmusik macht einen **fröhlich und unruhig**, und das **lenkt einen vom Lernen ab**. (1 Punkt für das Konzept Emotionen und/oder Unruhe und 1 Punkt für das Konzept der Ablenkung).

[2]

(b) Wenn man vorher eine Playlist erstellt hat, kann man sie einfach abspielen und muss das Lernen nicht durch die Suche nach geeigneter Musik unterbrechen. (1 Punkt für das Konzept des lückenlosen Abspielens, 1 Punkt für das Konzept des ununterbrochenen Lernens/nicht suchen müssen). [2]

(c) Tempo und Lautstärke/ nicht zu laut oder zu schnell/ Takt/Rhythmus und Lautstärke

[2]

(d) das Herz

[10]

[1]

5 s. Korrekturvorlage zum Schriftlichen NSSCO Deutsch

Die Form der informellen E-Mail muss eingehalten werden.

Tempo und Lautstärke/nicht zu laut oder zu schnell/Takt/Rhythmus und Lautsärke

[2]

das Herz

[1]

s. Korrekturvorlage zum Schriftlichen NSSCO Deutsch

Die Form der informellen E-Mail muss eingehalten werden.

[20]

Abteilung B

Folgende Punkte können in den Zusammenfassungen genannt werden. Es müssen insgesamt mindestens 15 Punkte genannt werden.

Text A

- Text A konzentriert sich auf Ratschläge zur Musikauswahl, wenn man beim Lernen Musik hören will.
- Es ist wichtig, **für das Lernen solche Musik** zu wählen, die **keine bestimmten** positiven oder negativen **Gefühle** auslöst.
- Schnelle Musik ist gut, wenn man schnell arbeiten muss, aber nicht beim Lernen.
- Es ist besser, vorher eine Playlist zu erstellen, weil man dadurch Unterbrechungen durch Werbung und Nachrichten vermeidet.

Text B

- Text B ist ein Interview mit einem Neuropsychologen, der erklärt, wie man Musik einbinden kann, um bessere Erfolge beim Lernen und der Arbeit zu erreichen.
- Der Psychologe empfiehlt Musik bei der manuellen Arbeit, weil sie zur Ablenkung dient und bei der Automatisierung der Arbeitsschritte hilft.
- Das Musikhören beim Arbeiten im Großraumbüro ist sinnvoll, weil es dort störende Unterbrechungen ausblendet.
- Lutz Jäncke sagt, dass das **Musikhören beim Lernen ablenkend** wirkt, weil es das **Gehirn über längere Zeit müde** macht und man dadurch die **Konzentration verliert**.
- Er empfiehlt, eine halbe Stunde lang **konzentriert zu lernen**, dann fünfzehn Minuten zu **ruhen und** nichts zu tun und **erst dann Musik zu hören**.

Text A und B

- Es ist individuell unterschiedlich, welche Umgebung man beim Arbeiten/Lernen bevorzugt.
- Das Thema "Musik beim Lernen" ist ziemlich umstritten.
- Es gibt keine wissenschaftliche Studie, die beweist, dass das Lernen mit Musik effektiver ist als ohne
- Musik hat auf jeden Fall Auswirkungen auf die Konzentration.
- Musik hat unterschiedliche Auswirkungen auf jeden einzelnen Menschen und seine Stimmung.
- Für das Lernen eignen sich eher ruhigere Instrumentalmusik und Geräusche und Töne ans der Natur als aufputschende Lieder mit Texten.
- Musikhören ist kein Zaubermittel für einen besseren Lernerfolg.

[15]

SPRACHE UND STIL [5]

- 5 Ausgezeichneter Ausdruck und sehr gute Fokussierung. Sehr prägnant, mit Neuordnung der Punkte. Längenvorgabe eingehalten. Sehr gute Wortwahl und klare Struktur.
- **4** Guter, der Zusammenfassung angemessener, Stil. Gute Fokussierung und gut durchdachte eigene Wortwahl. Teilweise Neuordnung der Punkte. Längenvorgabe eingehalten.
- 3 Weitgehend prägnant mit guter Fokussierung. Gute eigene Wortwahl.
- 2 Form und Stil der Zusammenfassung erkennbar, aber nicht durchgehend angewendet. Ausreichende Fokussierung und teilweise wörtliche Wiedergabe der Originaltexte. Möglicherweise etwas zu lang.
- 1 Wenig prägnant. Kaum fokussiert. Einige wenige Anzeichen für Text- und Aufgabenverständnis. Wiederholt wörtliche Wiedergabe der Originaltexte. Zu lang.
- **0** Deskriptiver, erzählender und/oder Gesprächsstil, meistens ohne Fokussierung. Störende wörtliche Wiedergabe des Textes und mangelndes Textverständnis. Hohes Maß an Redundanz.

7 s. Korrekturvorlage zum Schriftlichen NSSCO Deutsch

Die Form des Kommentars muss eingehalten werden. Die Einbringung der eigenen Meinung und Erfahrung muss ersichtlich sein, um mindestens eine Note 3 in der Kategorie "Thema und Struktur" zu erhalten. [20]

[Gesamtpunktzahl 70]

GENERAL COMMENTS

The exampaper adhered to syllabus content and the Namibian context. No mistakes could be detected in the presentation or format of the paper. Thus, no particular leniency or stringency had to be applied when marking. Generally, candidates seemed better prepared than in previous years.

To perform well in this paper, candidates need to structure and develop a narrative, a description, an argumentation, or discussion and are expected to adhere to the required format and language register for the topic/genre chosen. Candidates are also expected to show mastery of the grammatical structures, spelling and punctuation at first language level. There were no off-topic essays this year. Candidates generally presented well-structured pieces of writing.

Language proficiency was not always first language quality, but more candidates than in previous years showed first language proficiency. The majority of candidates obtained 50% -60% percent of the total marks. The majority of candidates delivered satisfactory to good content. There were also a number of original, very well-developed essays.

However, there was a concern with faulty grammar and spelling; with awkward sentence construction and idiomatic expression. Incorrect capitalisation, commas, declination, grammatical gender and sentence construction were the main sources of language errors.

Demonstration of grasp of topic, knowledge and application of correct terminology, as well as expression of opinion and grasp of narrative techniques were clearly visible. There was improved in this as compared to previous years, which can be attributed to the fact that all Grade 11 German First Language candidates took the NSSC Ordinary examination and not only candidates considered too weak for Higher Level.

COMMENTS AND SUGGESTIONS FOR TEACHERS

It remains of outmost importance for the candidates to collect ideas and draft the structure of the essay before starting, which most candidates did this year. Re-reading of the essay to identify and correct language errors is also very important. Both drafting and proofreading should be given high priority when practicing essay writing in class. Providing learners with example texts for descriptive, narrative, argumentative and discursive texts might help with the familiarisation with the different text types and text-specific style and figures of speech. These very technical sides of writing should however be balanced with tasks that encourage creativity and free thinking, such as mind maps, clustering and writing prompts.

It is crucial for the candidates to clearly indicate the number of the topic and to copy the exact topic. It is not permissible to modify the topic given. However, for the narrative and descriptive topics an own title befitting the text is considered an added value.

COMMENTS ON INDIVIDUAL TOPICS

Topic 1:

In Namibia leben bedrohte Tierarten, die unter besonderem Naturschutz stehen und deshalb nicht bejagt werden dürfen. Glauben Sie, dass diese Versuche der Arterhaltung sinnvoll sind oder würden diese Tierarten sowieso aussterben? Belegen Sie Ihre Ansicht mit Beispielen.

This topic was chosen by one (1) candidate.

Topic 2:

"Es ist schlimm, erst dann zu merken, dass man keine Freunde hat, wenn man Freunde nötig hat." Was meinte der griechische Philosoph Plutarch hiermit? Erklären Sie mit Beispielen aus dem öffentlichen Leben, aus Film/Literatur und/oder Ihrer eigenen Erfahrung.

This topic was chosen by one (1) candidate.

Topic 3:

"Und dann war es so still, dass ich meinte hören zu können, was der Mann neben mir dachte." Schreiben Sie eine Geschichte, in der dieser Satz vorkommt. Unterstreichen Sie den Satz in Ihrer Geschichte.

This narrative topic was the most popular topic with seven (7) candidates.

Topic 4:

Sie sitzen am Sonntagnachmittag zu Hause am Fenster. Beschreiben Sie, wen oder was sie durch das Fenster sehen. Was hören, riechen oder schmecken Sie dabei? Welche Gefühle und Gedanken bewegen Sie?

This descriptive topic was chosen by three (3) candidates.

Topic 5:

"Ohne Risiko kein Spaß!" – Würden Sie dieses Lebensmotto für sich unterschreiben? Erörtern Sie und berichten Sie gegebenenfalls von Ihrer eigenen Erfahrung.

This topic was not chosen.

Topic 6

Glauben Sie, dass die Einteilung der politischen Lager in "rechts" und "links" noch Sinn macht, oder hat sich die Welt so verändert, dass wir neue Kategorien finden sollten? Erläutern und erklären Sie.

This topic was chosen by one (1) candidate.

Topic 7:

Geld regiert die Welt". Nehmen Sie Stellung zu dieser Aussage, indem Sie erklären, ob und warum sie Ihrer Meinung nach stimmt/nicht stimmt.

This argumentative topic was chosen by two (2) candidates.

Topic 8:

Sie wurden gerade zum Präsidenten Namibias gewählt. Beschreiben Sie Ihren ersten Tag im Amt. Mit wem treffen Sie sich und mit wem reden Sie? Was sagen und tun Sie?

This topic was not chosen.

Topic 9:

Ein freundliches Wort kostet nichts, und dennoch ist es das schönste aller Geschenke." Erklären Sie dieses Zitat der Schriftstellerin Daphne du Maurier und führen Sie es anhand von Beispielen aus dem öffentlichen Leben, Film/Literatur und/oder Ihrer eigenen Erfahrung aus.

This topic was not chosen.

This year, the majority of candidates chose narrative or descriptive topics. As in previous years, the discursive topics of a more philosophical nature were avoided.

GENERAL COMMENTS

There were five centres with 15 candidates overall. There were 5 candidates present in each of the two largest centres. The presentation and format of written tasks were generally neat. It is of importance that candidates demonstrate knowledge of the content of texts discussed as well as the terminology necessary for literary analysis in the assignments. It is equally important that they show personal appreciation and opinion on the texts chosen. Candidates should be able to give reasons from the text and secondary sources and express them adequately in written German. Demonstration of knowledge, application of correct terminology, expression of appreciation and as well as own opinions were generally more visible than in the years before 2020. This can be attributed to the fact that all Grade 11 German First Language candidates took the NSSC Ordinary examination and not only candidates considered too weak for Higher Level.

Quality of assignments

Most assignments were of average to good quality in content and fairly well structured. First Language proficiency was a problem with some candidates. However, candidates generally demonstrated a higher language proficiency than in past years, which can be attributed to the fact that all Grade 11 German First Language candidates took the NSSC Ordinary examination this year and not only candidates considered too weak for Higher Level. While referencing and quoting were mostly done properly and meaningful, there were some cases of plagiarism, where teachers in centres did not notice and/or penalise. Plagiarism was most prevalent in the analysis of poetry. The moderator had to lower the marks in these cases. The importance of discouraging plagiarism and encouraging own expression, even if it is not in perfect German, cannot be over emphasised enough. Teachers should not hesitate to penalise or point out plagiarism in ALL cases, even if the candidate is a top performer.

Topics

In some centres, the range of topics chosen for prose was usually limited to either prose or drama, but topics were varied. Learners should be further encouraged to find original, creative and interesting topics and possibly exposed to more than one prose text. Topics and texts chosen for poetry were less varied than in 2021.

The topics/themes chosen were usually clearly stated in the assignments. Overall, it was good to see that knowledgeable interpretation and analysis as well as individual appreciation have improved since 2020. This can probably be attributed to the fact that all Grade 11 German First Language candidates took the NSSC Ordinary examination and not only candidates considered too weak for Higher Level.

GENERAL COMMENTS

There were five centres with 15 candidates overall. There were 5 candidates present in each of the two largest centres. For the conversation on literary topics, much depends on the candidates' ability to demonstrate factual knowledge, analysis and comparisons in their topic discussion. It is also important to express these adequately in German on mother-tongue level. Candidates can score high marks if they are confident in using German terminology and analysis skills acquired in class, as indication of the mastery of the German Language. It is also important that candidates demonstrate knowledge as well as language skills to maintain a conversation on a prepared literary topic. Demonstration of knowledge and application of correct terminology as well as good speaking abilities at first language mastery level were generally better this year than in the years before 2020. This can be attributed to the fact that all Grade 11 German First Language candidates took the NSSC Ordinary examination and not only candidates considered too weak for Higher Level.

Quality of conversations

Most candidates were fairly confident, some very confident, in the oral presentation of their factual knowledge and the manipulation of language structures. First Language proficiency was a problem with some candidates. Examination techniques of the examiners in all centres could be improved further so as to stimulate candidates to display their full ability and knowledge and flow of the conversation. In one centre, candidates presented uninterrupted monologues with only one question asked towards the end of the examination. Thus, a fair moderation for the candidates in this centre was very difficult.

In a number of cases, conversations seemed slightly rehearsed. There were a few incidences of verbatim renditions of wording from the literature assignments. Most examiners still need to take more care not to pre-empt answers and not to make evaluating remarks like "sehr gut" or "richtig" or "genau". For this paper, it is very important that candidates are given a fair chance and be stimulated to show the full range of their knowledge and speaking abilities.

Topics

In some centres, the range of topics chosen for prose was limited to either drama or novel. However, topics chosen within centres were more varied than in previous years. Learners should be encouraged to find original, creative and interesting topics and possibly exposed them to more than one prose text. Topics and texts chosen for poetry are less diverse than in 2021.

Overall, it was good to see that knowledgeable interpretation and analysis as well as individual appreciation has generally improved since 2020. This can probably be attributed to the fact that all Grade 11 German First Language candidates are now taking the NSSC Ordinary examination and not only candidates considered too weak for Higher Level.

FIRST LANGUAGE KHOEKHOEGOWAB

6098 Paper 1

GENERAL COMMENTS

It was clear from the candidates' responses to the question paper that reading with understanding and general interpretation of the questions is a common difficulty experienced overall. The poor language usage and recurring spelling errors has obstructed the meaning in most cases and this was observed in all centers. Very few candidates were able to display a variety of well-constructed sentences, simple to complex sentences, idiomatic expressions, some figurative language and appropriate style of writing in their responses.

It was also evident that learners are not exposed to reading and responding to a variety of text types. Many candidates were not able to differentiate between point and paragraph formats of writing. Some candidates resorted to a formal letter format for the response to a friendly letter.

Teachers should put emphasis on the correct grammar usage during normal teaching. This may be rectified through more language usage and writing exercises and consistency in marking and correcting learners' errors. Teachers should strive to see improved skills over the year. Teachers are therefore encouraged to make use of Khoekhoegowab Orthography to guide learners on correct spelling, language usage and grammar.

COMMENTS ON INDIVIDUAL QUESTIONS

- 1 Questions (a j) were contextual questions assessing reading and understanding. Although generally candidates did well in responding, it was notable that learners still do not read with understanding and rather skim for answers consequently resulting in copying texts directly containing parts of the question. This resulted in most candidates losing out on marks.
 - (a) This question required candidates to mention two details what was it that was annoying about Kamatyona father's voice. Most candidates were able to respond correctly to this question. The candidates were expected to write the following to score marks; It was monotonous/ It was repetitive/ceaseless/ It resembled the school bell/It rings non-stop.
 - (b) What does Kamatyona increasingly think about all the time? The following answer were accepted as correct: The city/ Dreams of/about the city. One mark for either of this answer. Most candidates used the aforementioned keyword Capital city as an answer and some gave in full sentences such as; He dreamed of the capital city.
 - (c) Why Is Kamatyona's father so concerned about the locust in the Boss's field? In order to answer this question correctly, the desired answers were: The Boss feeds them / The boss gave them sorghum / If the harvest fails they will starve. Most of the candidates answered this question correctly.
 - (d) Why does Kamatyona describe Okathitu as "pale as a ghost"? Any one from this answers were correct. There is no grazing land left / no livestock/ They have nothing/ no possessions. Many candidates were able to answer this question correctly.
 - (e) What emotion is Kamatyona feeling when he remembers his friends saying Me/I ... Me/I... and why? The candidates were supposed to mention the emotion in which the boy was at that time. Almost all candidates did not understand this question. Most candidates mention the emotion but could not elaborate on why he was feeling as such. The correct answer would be Jealousy/envy/dissatisfaction. His friends [say they] have a good life in the city/ his friends in the city (who have left the village) have a better life.
 - (f) Apart from his age why did Kamatyona not want to marry Nangula? Give two reasons. The correct answer is Nangula never attended school. They would not be able to help each other/ would be stuck in poverty. Few candidates gave the reason but fail to explain in their own words. Answer was lifted directly from the text.

- (g) Why is it likely Kamatyona's resentment increased after he slowed down on his way to the Boss field? Many candidates were not able to answer the question as they fail to give the correct answer. Many answered by saying he is now pessimistic and determined as he never believed he would be. The correct answer should be; He was almost hit by Boss's car.
- (h) What impression is given of Boss Nengushe's character in the penultimate paragraph? Give **two** reasons. Instead of listing candidates were explaining his character in full sentences. The desired response was that (He is) bossy/arrogant/selfish/self-interested/self-important/impatient.
- (i) What does the Boss mean when he says "Have you become a pillar of salt?" Most candidates misinterpret this question and answer it wrongly. The correct response is: Why are you not moving? Hurry up. Very few candidates were able to explain this in their own words.
- (j) According to the text, what two emotions were felt by the other youth's during Kamatyona's confrontation with Boss Nengushe? Most candidates had the same answer but the answer was wrong. The correct answer was supposed to be: Surprise/horror/shocked. Any of: concern/ pity/ sympathy/ regret.
- This question which was also based on Passage 1 consisted of part (a) for which the candidates were required to mention points from the passage that indicated factors pushing young people away from rural areas and pulling them to the city. Most candidates were able to lift correct ideas from the passage while a few just copied directly from the text. Some candidates responded in paragraph format while others just wrote phrases. Teachers are urged to teach the difference of writing in point form and paragraph writing.

The part (b) of the question required candidates to write a summary of 100 - 150 words with the ideas written as their response in part (a). Many candidates did not use their ideas from part (a) but rather wrote a summary of the whole passage and they missed the correct information in so doing.

Some candidates did not use the answers of 2(a) in order to write the answer for 2(b). Paragraphs were lengthly, they did not stick to the number of words given. This caused them to lose out on marks. Teachers are encouraged to familiarised the candidates well with the assessment objectives of this question paper in order to prepare them for their final examination.

This question was based on passage 2 and the candidates were required to write a friendly letter to the best friend and tell him or her about what they have learned on "Parenting: The role of the extended family" Candidates were expected to use the content of the passage as guideline in responding to the question.

This question was assessing the learners' skills of in-depth reading of the passage and the ability to write clearly, extensively and showcase appropriate language usage in their responses. This is a directed writing question and learners should be prepared at school through repeated writing activities to master the skills. Most of the candidates were unable to respond correctly to this question. Many did not have the correct format and structure of an article while some opted for a letter as their response.

It was again evident that the candidates responded to questions without understanding and even more without reading the passage for understanding. Some candidates were off topic. More reading of variety of texts is therefore recommended.

3. CONCLUSION

In conclusion, all the teachers are commended for their hard work and dedication in ensuring that candidates were prepared for the final examination despite the unusual circumstances of this year that affected the school calendar. The Senior Education Officers in the regions and the Heads of Departments at the schools are hereby urged to discuss the examiner's report with the subject teachers to ensure that the recommendations are implemented. Thank you!

GENERAL COMMENTS

There is a noticeable improvement in certain aspects of the component, but still much needed to be done to qualify the component to be of an acceptable standard. Most examiners indeed prepare their candidates within the authorised assessment framework, but needs to focus on certain matters to improve the overall performance of the component. The rewriting of the **question statements** is not a necessity and should be discouraged as it is not assessed and even takes up space that could have been used for assessable content.

COMMENTS ON INDIVIDUAL QUESTIONS

Narrative

- 1 The narrative question required candidates to write a story about the most exciting day they ever had at school. It is the topic which was chosen by a majority of candidates, as it could easily relates to the candidate's personal experiences. The topic was well interpreted and articulated with relevant and purposeful vocabulary and register.
- 2 This narrative question required candidates to write on a topic "If you care about something or someone, you should let your voice be heard". The candidates were expected to write a story to substantiate the statement. It was not a topic of choice as only a limited number of candidates chose it. The question was well grasped by the candidates who chose it and narrated interesting stories.

Descriptive

- 3 The descriptive essay required candidates to describe a big storm while he/she was far away from his/ her home, and outline what he/she saw, heard and felt. This was one of the most selected topics, and the candidates indeed showed good understanding of the topic and provided well-structured essays with effective vocabulary.
- 4 The descriptive essay required candidates to choose his/her favourite dish that he/she likes to eat, and then in a descriptive manner give details about how it looks, smells and tastes. It had a moderate degree of difficulty as some candidates did not have effective vocabulary to indicate cuisine or culinary related descriptions, and also had limited descriptive vocabulary to describe the smell and taste, due to the limited diction of candidates in the language.

Argumentative

- The argumentative essay required candidates to tender arguments about what they think is the most important subject they learn at school, and to justify their choice. This particular topic was diversely interpreted as it had multiple approaches. For some candidates it was a particular topic within a subject, for some candidates it was the level or academic phase, and for some it was multiple subjects. The candidates showed competence in their argumentations with relevant facts to support their choice.
- The topic required candidates to present their opinions on the matter "Whether parents should teach their children on how they should behave on different social media platforms". This is one of the topics that was approached differently, as some candidates interpreted as general moral education of children, whereas others viewed it as the importance of education in general and others the ethical conduct of being on social media. Candidates could not effectively present their opinions as there was a limit on the vocabulary to be used for the effectiveness of the purpose.

POSITIVE SUGGESTIONS TO TEACHERS

It is a great concern that there is a reduplication of language errors that are outlined annually. The errors range from spelling, part of speech, syntax, semantics, morphology, lexis, pragmatics, suffixes, phonemic flaws, improper terminology, paragraphing, use of idiomatic expressions, the use of clauses and phrases, syllabification, the use of monographs, digraphs and tri-graphs and the mastery of Khoekhoegowab alphabet and the required

punctuation marks and colloquial language. It is noted with great worry that some candidates are not taught the syllabus components on pages 11 -13. It is of paramount importance that candidates are prepared on how to interpret and present ideas in the different types of essays. Candidates also make use of English and or Afrikaans words for terms and vocabulary we have in Khoekhoegowab. Toxoba xoallarehe ra tsî xoallarehe tama mîdi tsîna !âixoa-aona llgau!nâ re lasa ortoxrafib ‡khanisa xu, e.g. tara -ta ra.

Few common terms used this year:

Independence, regional, roof, periods, international, hostels, games, paint, famous, licence, coach, photos, video, picture, champion, LRC, stage, want, certificate, eie, xruten, level, spans, shot put, training, sukkel, assembly, jevraun, geniet, style, studio, aartappeln, wortel, atletiks, sport, aandag, enigste, Vrydag, nog, tog, tournament. Life skills, slaai, etc.

Some learners use **capital letters** (Common Punctuation marks) to write the whole essay making marking difficult. To take up space there is a tendency that learners leave big gaps or open spaces between single words in one sentence. The use of **degree of comparison** (Part of Speech) is improperly effected e.g. "Ilkhoaxaste". The counting of words with pencil and writing the number of words **on top** of every single word written, **at the end** of every **line** and **at the end** of every **paragraph** presents an unpleasant marking atmosphere for the marking, posing confusion. Candidates should refrain from writing in pencil or changing the ink colour abruptly, as it might be construed differently by the marking team.

It is noted with great pleasure how examiners foster the teaching and learning at their respective centres. It is highly valued and appreciated how certain examiners render sacrifices and attempts to qualify the candidates to attain quality symbols.

There are a few remarks tendered to improve the aspects that are poorly attained by candidates. **Handwriting styles** are to be monitored at school to make sure that learners generate work that could be followed by any person, please ensure that learners' handwriting is **clear** and **legible**. Candidates should refrain from writing the clicks (I,!, \ddagger , \parallel) in **cursive writing**. There is also an improper style of writing the (i and î) they write it with a circle on top of the vowel making it look decorated. Examiners should please expose candidates to a variety of language **terminologies** and vocabulary to avoid candidates using foreign terms in an official examination paper. It is advisable to teach candidates on how to approach and analyse the questions in order for them to generate the appropriate interpretation. Moreover it is recommended for examiners to guide candidates how to approach questions with **expressions** and **quotations**, by presenting them with some common **figurative** speeches. Some candidates are writing over the margin, while some are writing rather short sentences not even reaching the margin. These should be avoided at all cost, and let the candidates write reasonable length of sentences (Syntax).

It would serve a proper course to give candidates the marking grids, and by so doing explain to them the requirements and expectations within each band. Make the candidates aware during school based assessment about how markers interpret the marking grids for candidates to be credited in higher bands. Examiners should identify candidates with learning difficulties and render **extra support** for such candidates from junior secondary phase, to avoid candidates producing mediocre work at this level. Please consult the **examiner's reports** of the previous five years to eliminate majority of the mistakes repeated almost annually and over the years.

Some candidates still answer three (3) different questions one from each category, this could be avoided if assessment at school level is based on external examination. Let the candidates do more writing activities with proper feedback providing correction and follow up to be done. It is noted that certain centres register candidates who take Khoekhoegowab First Language for the first time only in grade 10 (ten) as Second Language speakers and such candidates really struggle with the overall understanding and application part. It is noticed that some Second Language speakers wrote almost the entire essay in English, which is really worrisome.

RECOMMENDATIONS

The marking team thought it wise to present a few recommendations on: Language, Style, Content and Structure. Examiners should look out for the following aspects when marking these are broad concepts and should be well developed. Candidates write for **example**: N\$200.00 Namibia dollarga ge dan, which is linguistically improper. Candidates can either abbreviate the currency without repeating it in words. Generally in academic writing numerical values should be written out in words, more especially when you start a sentence.

Gowab/ language usage	IGaub/style	!Khō‡gāb/content	!Amllareb/structure
 Grammar Morphology Syntax Semantics Phonology Idioms Figurative speech Abbreviations IlNunu!nâbes Gaxugaxusaob 	✓ Vocabulary ✓ Jargon ✓ Tone/Register ✓ Descriptive ✓ Narrative ✓ Argumentative ✓ Comical ✓ Relaxed ✓ Boringly ✓ Informative ✓ Fantasy	 Contextual awareness Purpose of the essay Effective usage of proper vocabulary Theme clear 	 Paragraphing Interesting introduction (hook) Well- developed cohesive developmental paragraphs (body) Conclusion providing possible solutions, recommendations, suggestions, general observations etc.

MISSPELLING, ELLIPSIS, SUBSTITUTION AND CONFUSED WORDS

ôa instead of ūhâ skolia instead of skola khomi instead of khom Ilnaeteb instead of Ilnaetib nausisa instead of nēsisa nîti instead of nēti

!khaes instead of !khais Hîna, î!nâ,îa instead of hîa hu‡ui instead of ū‡ui

ôaba instead of ūhâba mâhoa-i instead of mâ-ihoa-i

sia instead of sida twa instead tawa

mā (offer, pass on, give, provide, render etc. etc.)

mâ (interrogative- mâllae, mâti, mâtikōse, mâpa etc.)

mâ (to stand)

xu (Preposition- from)

xū (Verb- let go, let alone, let be, to be left etc.)

xū (Noun- something, a thing)

kē instead of kō xuiao- instead of xui-ao

Ilnātinam instead of Ilnātim tsînam instead of tsîm side instead of sida da (‡guilnōb) instead of ta aohe instead of auhe Ikha (with) instead of Ilga (to)

ta instead of tā
wada instead of hoada
kē instead of ge
sta instead of tsa
oage instead of hoage
‡humisen instead of ‡homisen

xuge, xuge instead of xuige

Examiners are advised to put these terms/words into context with proper example to assist the candidates to have a better grasp of their usage. Even though grammar usage is not assessed in the examination, but it constitutes a great deal in the writing components, as four papers are answered in writing, and it is expected from the candidates to communicate comprehensively as required by the syllabus aims.

Dialectical awareness and distinctions

It is noted that there might be variations in pronunciation and articulation of different Nama and Damara languages. Unfortunately there is only one conventional orthography besides this diversity, and thus examiners and candidates are required to write in a uniformly representational to Khoekhoegowab taught in schools and appearing in all written books. The **substitution** of the digraphs (**lgam‡geregu**) and **tri-graphs** (**!nona‡geregu**) is very prevalent in almost all the centres. E.g. **Ilkharos** instead of **Ilharos**, and this causes the contextual matter to be compromised and the central theme is not clearly outlined. Candidates should also be made conscious about verbal articulation and conventional written linguistic awareness. It is observed that there are still candidates at this level who rewrote the topic statements only without any other relevant matter relative to the question.

CONCLUSION

Ada toxoba Ilkhāllkhāsenaona Khoekhoegowab lōga (Phonology)xrat 8sa xu xrat 11s kōsellgau!nâ, aillgause: lōmûdi, lgamlōgu, lhūlōmûdi, nam‡naugu, ‡geregu tsîna. IlKhā da as kōse llkhāllkhāsenaona !kharagagu ‡âibasengu tsî xoalgorade xoasa mâi-ai!â re.

Thank you dearly for all the hard work, sacrifices, direct and indirect inputs regarding the development of the language. It is a clear testimony that teachers are significant custodians in promoting and preserving the language and its progress. Jointly we will attain the assessment objectives of this particular paper. Never get tired of parting your knowledge with the candidates. It is acknowledged and noted. Thank you. Kai gangans tsî lkhaehesa sîsenllaeba ūhâ re.

GENERAL COMMENTS

Most of the written work submitted was neatly and legibly written.

Most centers obtained average scores while some obtained excellent marks. You are applauded for that.

Spelling remains a major concern as candidates still demonstrate confusion in the spelling of certain words, which when spelled incorrectly mean something else.

The candidates still struggle with the "critical response" part of this paper, as they mainly only lift the information from the text as an answer, or they paraphrase the text and write it in an essay format.

Most candidates adhered to the instructions, but some did not, and this caused them to loose possible marks.

COMMENTS ON INDIVIDUAL QUESTIONS

This question was supposed to be answered in the continuous prose format.

The behaviour of Marie's husband

Most candidates did not score good marks in this part of the question, as they mostly only lifted the answers directly from the text and failed to explain and substantiate what they had quoted from the text, and this caused them to loose marks.

Candidates were to derive the attitude of the husband from his actions and they were supposed to mention/state/ quote and explain the following points:

- Drank the remaining whiskey in an unusual way;
- He was silent when he was tired;
- He was honest with his feelings;
- He stands for his responsibilities;
- Screaming at her to sit down;
- Didn't respond when she spoke to him;
- He divorced her without considering the fact that she was pregnant;
- He only cared about the dignity of his work;
- He buys peace with money;
- He become motionless;

The love that the wife had for her husband

Most candidates scored good marks in this part of the question as they were able to lift correct answers from the text, but they failed to explain and motivate what they quoted or they were rather quoting without motivating the quoted facts.

- She loved his silence when he is tired;
- She loved the far look in his eyes;
- The punctuality as always;
- His funny shape of the mouth;
- The way he dragged himself to their bedroom;
- The way he used to sit in the chair.

Change in feelings as the story builds up

Candidates found it difficult to critically describe and relate to how the feelings changed in this couple as the story builds up.

The example below can be used as the basis of the candidates' answers for this paper.

- She was disappointed by the manner in which her husband responded;
- The sudden things that the husband told her were shocking her;
- She refused to believe what she heard from the husband;

- She was heartbroken because the husband left;
- She was disappointed by his refusal to eat;
- She was worried she didn't know where he went;
- He only thought of his job;
- He changed his emotions toward his wife;
- He avoid/limit eye contact with her at that moment;
- He doesn't want to be blamed too much;
- He suggested that he will to take care of her after their separation;
- He was certain of his decision and it was long due.

POSITIVE SUGGESTIONS TO TEACHERS

Statement: The author wants to demonstrate that this husband has been very rude and did not respect the wife and did also not appreciate the efforts she made to keep him happy.

Quote: "Don't prepare food for me in the name of the Lord!"

Explain: This type of expressions show disrespect, the exclamation marks used by the author also shows that this man was shouting at the wife and that was an abusive treatment.

- Candidates must critically analyse the text, and must refer to the intentions, views and the language of the author, they must not paraphrase.
- Teachers are urged to put emphasis on reading with understanding during normal teaching.
- Candidates should be taught to evaluate the texts, motivate the answers and to develop their ideas in writing.
- Teachers should give candidates more exercises that require critical response, while addressing the spelling errors, punctuation and general usage of the language.
- Teachers are urged to study the marking grid thoroughly and apply it accordingly.

CONCLUSION

Finally, all teachers are commented for their hard work and dedication in ensuring that candidates were prepared for the final examination. The Senior Education Officers and Head of Departments at the schools, are hereby urged to discuss examiner's reports with their teachers, to ensure that the suggestions and recommendations in this report are implemented.

GENERAL COMMENTS

Comments on the interpretation of the assessment criteria

It is noticed that there is a general improvement in the overall conduct, approaches and performance of examiners and candidates in this assessment component. Most examiners master the interpretation of the assessment criteria, it is worrisome that some examiners misinterpret the assessment criteria, and thus are being too lenient or severe with awarding marks. The questions asked and the marks awarded are a clear testimony of this aspect. It is recommended that examiners ensure to have access to the centre specific reports, to have a diagnostic view of what occurred at the respective centre.

Sampling

As with the previous two years, some centres did not indicate the candidates who were in the sample with an asterisk (*) as required. This made the moderation process cumbrous. Examiners should familiarise themselves with the instructions. When selecting candidates for the sample, centres should consider the cultural aspects which were researched so as to include a variety thereof.

Interpretation of the Assessment Criteria

Some examiners misinterpreted the Assessment Criteria or simply ignored it, or else did not make use of the marking grid at all. A number of centres put candidates in higher bands than what they really qualify for. Examiners should not be subjective when awarding marks. Only candidates who can evaluate data from various sources (often conflicting sources) and who can develop personal responses may be placed in higher bands. A significant number of candidates were not able to evaluate the information they collected and reproduced it as their evaluation or narrated long stories. Such candidates can therefore not be placed in Band 1 and 2.

Possible important factors that could be considered under each element.

+Gae+gui+gās can relate to things such as:

Why the researcher selected the artefact/ topic or object? How the researcher managed to conduct the research? Why is the researcher doing the research? The researcher can highlight the outline of the whole research.

The Turaxasib of the research/artefact, topic/object could be about:

Why did the researcher singled out the particular topic above others? How long does the researcher have interest in the topic/object/artefact? Why is the researcher particularly interested in this topic/object/artefact?

IUrullgūbas of the research should:

Contains a functional verb e.g. to know, to find out, to understand, to establish, to draw a conclusion etc. State what the researcher wants to achieve with the research?

What does the researcher aim with doing the research?

Ôa!nâs Ilgūbadi/dîdi should be in close relationship with the main objective, and researcher can take questions only or objectives only not both and should:

State what the researcher wants to know, find out, determine, establish, understand, and conclude about, the topic/object/artefact?

What hidden or unidentified knowledge does the researcher want to find out?

‡Ans harexūn should include:

Information collection tools such, observations, interviews, questionnaires and participation.

Mâi-ai!âs hō‡uin dis should contain information related to:

What the informants answered to the researcher's questions?

How far the informants address the researcher's main objective?

An expanded version of the findings about the topic/object/ artefact

This is the one vital aspects of the research and should contain sufficient information.

!Hoa‡ams tsî tsoa!nâs hō‡uin dis can address things like:

What the informants responded to the questions in the interview/questionnaire/observation etc.? With reference(saying where the researcher got the information from) evaluate the information gathered. Relate the findings with his/her own knowledge and draw conclusions/contrast and make judgements. This is equally one of the vital aspects of the research and should contain sufficient information

!Khō!namis can state things such as:

Brief overview of what the research is all about. What the research contains?

!Urudi could be:

What was used to gather information: internet, books, people used as primary and secondary sources etc.

‡Âkhaoqu could be:

Questions used during interviews and questionnaires (not answered by the researcher or informant). Any pictures, images supporting as evidence, voice and audio visuals can be put in the USB.

THIS IS NOT A PRESCRIBED FORMAT BUT A GUIDE EXAMINER CAN USE TO ASSIST THE CANDIDATES TO HAVE A COMMON CORPUS AND ASPECTS IN THEIR RESEARCH. **Nës ge ailigaus māhe hâs Iguisa, xoaliguisa !amllarelgau tama ge.**

Other relevant comments

Examiners are advised to observe the **preparation** and **supervision** stages of the report as outlined in the School-Based Assessment Guidelines (**Discussion +Selection + Draft + Final**). The multiple language and typing errors made is a clear demonstration that these stages are neglected at some centres. Please encourage the candidates to select a variation of topics from the same centre, rather candidates choosing one or two same topics, a variation in the sampling will do justice to the external moderation. Examiners are advised to discourage themes related to death in their research. Many candidates did not attain the required number of words (**700 – 1000**) some reports are very short, especially candidates who typed the reports are making use of bigger font size, and thus disadvantaged the candidate (**font size 12**) is acceptable. The guidelines provide a proper outline for the structure of the report; please let the candidates make use of it, instead of submitting an essay as this will place the candidate in band 5. During the discussion stage inform the candidates to choose a topic which they are comfortable with and of which they could gather relevant and sufficient data. The purpose of this exercise is to explore and expand the knowledge of local or native traditional and societal customs and contemporary issues. Therefore examiners are advised to inform candidates to take a topic within their local set-up.

The inclusion of liquid substances could cause damage to the whole scripts, please device other mechanisms when this is to be included. Even though language usage is not marked, please encourage the candidates to use correct spelling, diction and syntax to add value to the reports. Candidates should submit evidence of activities of which they were also part in a form of images to validate the report as this would be benevolent to the candidate. It is recommended that the written course work be scanned. Candidates should be made aware to acknowledge sources the information is taken from, in-text as well as reference list. It is evident that some candidates do not make a distinction between data collection techniques (5) and references/sources (9) this should be brought under the attention of the candidates. Some candidates still submit untidy work with ragged margins and dirty papers scratched all over, presenting a bad image to the language in general. It is worth mentioning that most examiners and centres observed a positive paradigm shift in this assessment component, it's only worrisome that the entries are declining gradually. Examiners should provide effective information to candidates during the preparation for them to expand the research elements sufficiently. There should be a clear table of contents and the pages numbered in Roman numerals for preliminary pages and Arabic numerals for content pages of the research. Candidates should be informed to select **only one** object/issue/artefact and research about it instead of many things. For example: Damara traditional medicine: Aukoreb Iguiba Ilhûi re, or Nama traditional food: Tsaoperes Iguis xa ôalnâ re.

POSITIVE SUGGESTIONS

- Some centres and examiners are indeed applauded for the efforts they exert in the realisation of the written course work.
- A few examiners observed the assessment procedures and there were no language, or structural flaws in the reports.
- A good number of examiners provided proper guidance and many candidates enclosed relevant evidence to substantiate their research findings.
- Thank you very much let's retain the strengths and endlessly toil around the weaknesses.

GENERAL COMMENTS

NOTE TO THE REGIONAL OFFICES: It is quite evident that some of the language teachers discussed the examiners' reports at the school level. The regional office should encourage teachers to submit a documented action plan outlining their plans to rectify the flaws and weaknesses identified in the reports.

This is the third examination administered as part of the new NSSC Ordinary Level Curriculum. The centres gathered enough information on numerous cultural artefacts, current problems, and artefacts. Some centres made a tremendous effort despite difficult circumstances, and that deserves praise. Videos, photographs, and audio recordings of respondents' voices are crucial for proving that the candidates undertook fieldwork for Section A. (presentation).

Quality of recording

Although there were some centres with background noise and distractions, there weren't really any significant obstacles to this part because the testing facilities made sure that the oral examination would take place in a calm setting. Centres must ensure that background noises like sirens blaring, other students conversing during breaks, and examiners' or others' cell phones do not impact the effectiveness of external moderation. It is advised that the health of candidates and examiners be fully taken into account. Another language teacher may be asked to administer the oral exam if the examiner is ill for any reason. Candidates with health problems shouldn't be included in the sample, and their scores should be accompanied by a medical doctor's certification that they were unwell at the time of the oral examination.

Range of sample

There were no challenges experienced in this regard, except that some centres had few entries to provide a variety of abilities in the sample. It is a concern that the numbers of entries are diminishing every year especially in regions where Khoekhoegowab is predominantly spoken; centres are requested to motivate the general population at school to take Khoekhoegowab, preferably if they are native speakers of the language.

COMMENTS ON SPECIFIC SECTIONS

The oral examination consists of two sections: Section A (Presentation) and Section B (Discussion). **The two should be treated apart.** Most centres conducted this examination as one with the traditional "warm-ups" for candidates to feel at ease and relaxed.

Section A (Presentation) (10 Marks)

3.1 Presentations and quality

There is visible evidence of improvement from most centres, though there is still a challenge for the particular section for some centres. Examiners are advised that Section A is the presentation of the candidate relative to the research/ topic of choice and the findings. This is not the warm- up session or a part for the candidates to introduce themselves. **No questions, interjections or any form of interference is entertained in this section.** Warm-up is not part of the assessment and examiners are not compelled to record the warm-up, it could be done off record to put the candidates at ease. There is a need that centres work on the presentation skills of the general school population.

3.2 Interpretation and application of assessment criteria

Examiners demonstrated clear understanding of the assessment criteria and marks are awarded as outlined in the marking grid, even though there are still some examiners whose interpretation is not on standard with majority of examiners. Please consult the SEO responsible for Khoekhoegowab or any experienced teacher in the region or circuit.

3.3 Section B (Discussion) (20 marks)

This section is well conducted as most of the examiners engaged the candidates effectively. Examiners should ask open-ended questions to engage the candidates more in the discussion. The questions are based on what the examiner picked up during the presentation done on the particular day, and also during the marking of the research report. Examiners should avoid questions based on testing the knowledge of the candidates on the topic. Examiners should avoid showing any form of satisfaction or dissatisfaction with the contributions made by the candidates, and thus

refrain from drawing conclusions for candidates. Examiners should not initiate the discussion length by cutting off the candidates in their contributions. Some discussions are relatively very short not even stretching over 5 minutes, can the examiners please look into this important assessment aspect.

3.4 Examination Techniques

The atmosphere was generally good and most candidates were serene and collected. Centres are congratulated for this! Some interesting thought provoking questions were asked: "If you are to repeat the research project, what will you do differently? How did your research purpose and questions help you to collect the information that you wanted?"

3.5 Interpretation if the Assessment Criteria

As already suggested in the presentation session, some examiners generally did not apply the assessment criteria correctly. Candidates were in most cases places in higher bands which did not qualify the candidates and thus did not correspond with the quality of discussions. The higher bands (1 and 2) are for candidates who are unprompted, initiate and lead the discussion not for candidates who need to be prompted. These bands are also not for candidates who narrate what they were told by the informants, but paraphrase and refine the information they told acknowledging the sources. They are for candidates who extend the topic, candidates who are confident, and who analyse and evaluate different perspectives. Examiners should familiarise themselves with the marking grid not to misinterpret the assessment criteria.

4. RECOMMENDATIONS

- Teachers teaching the subject or senior secondary phase for the first time are advised to consult the SEO, Experienced teachers, or circuit convenors of the subject for this particular exercise.
- Examiners should discourage the use of English and Afrikaans terminology for existing vocabulary.
- Examiners do not need to repeat centre name, centre number and examiners name for every candidate, and examiners should ask different questions to individual candidates instead of general questions or predetermined questions for all the candidates.
- Candidates should be advised to narrow their research to be aimed at a specific topic, object or habit it should not be too broad or general, but specific and particular.
- Centres are once again requested to ensure that the USB's are functional and virus free, ones a devise is scanned all the information on the devise will be lost.
- Please ensure that the administrative part is carefully done, tick all the boxes on the respective Pre-prepared Labels.
- Pack each paper component in a separate envelope.
- Some examiners do not indicate or make samples for the centres, making the moderation more cumbersome.
- Please retain all the strengths and proactively labour around the shortcomings/ weaknesses. Thank you.

FIRST LANGUAGE OSHIKWANYAMA

6099 Paper 1

GENERAL COMMENTS

It was evident that learners are not exposed to reading and responding to a variety of text types. Many candidates were not able to differentiate between point and paragraph formats of writing. Some candidates resorted to an essay and speech format instead of writing an informal letter.

Teachers should put emphasis on the correct grammar usage during normal teaching. This may be rectified through more language usage and writing exercise and consistency in marking and correcting learners' errors. Teachers should strive to see improved skills over the year. Teachers are therefore encouraged to make use of Oshikwanyama Orthography books to guide learners on correct spelling, language usage and grammar.

COMMENTS ON INDIVIDUAL QUESTIONS

Question 1

Questions (a-j) were contextual questions assessing reading and understanding. Although generally candidates did well in responding, it was notable that learners still do not read with understanding and rather skim for answers consequently resulting in copying texts directly. This resulted in most candidates losing out on marks.

- (a) This question required candidates to answer what was it about his father's voice that annoyed Kamatyona. The candidates were expected to write two points from the following points to score marks: Ewi ola li li na omufindo; ola li tali liendulula, la fa okangendjo kofikola; Otali kwelengedja lihe na olufuwo. Some candidates' answers were: A pendulwa ina kofolokwa; ounyunini ou kau shi wonakukofa ombonyo, ou unyuni wolendongula. If they answered in this manner, it is wrong and they did not score any mark.
- **(b)** What does Kamatyona increasingly think about all the time? The following answers were accepted as correct: *oshilando*; *oha tu eendjodi doshilando*. Most candidates failed this question because they wrote *eendjodi daye odo hatu ombadilila nomoshanga shomutenya*.
- (c) Why is Kamatyona's father so concerned about the locusts in the Boss's field? Most candidates responded well to this question. The following answers were considered to be correct: Omuhona Nengushe oye he va pe omahangu oo hava li. Omuhona ohe va palula; hOmuhona ohe va pe omahangu, Ngeenge inaku tewa otava fi ondjala; Omo haya li.
- (d) Why does Kamatyona describe Okathitu "as pale as a ghost"? Most candidates responded well to this question. The following answers were accepted as correct: *Omukunda owa dengwa koshikukuta; Omukunda owa dengwa kondjala; Kave na oimuna; Kave na oulifilo.*
- (e) This question was asking candidates to answer what emotion was Kamatyona feeling when he remembers his friends' saying "Me I ... me I ..." and why? Some of the candidates only gave Kamatyona's emotion without giving the reason why he was feeling that way. Some candidates only gave the reason of his emotion. Most of the candidates' answers were: Ame ohandi painda oihauto; Ame omushingi wokatekisa; Mokathitu ohandi kalele mo shike? Hasho mboli Timo, Simoni, Mateu, Tomi ... va didilika nokumona kutya okukala apa itashi kwafa sha, osho have mu lombwele otashi kwelengedja ne momatwi aKamatyona. The correct answers were: ondubo/ efupa/ okuhauda ombili/ e udite nai/ onyati netomheno kutya ookaume kaye ova li tava xupu nawa moshilando / ookaume kaye ova li ve na onghalamwenyo i li xwepo moshilando.
- (f) Apart from his age, why did Kamatyona refuse to marry Nangula? Candidates were expected to give two reasons. Most of the candidates answered this question correctly and it is a level 1 question which required candidates to lift the phrase from the passage as it is which is. Nangula shidalelwe a ende mofikola/ ina hongwa. Candidates failed to answer the L4 question because they were expected to explain what it means oikangwa ye lipwipwika". The correct answers for L4 were: Itava dulu okukwafelafana / Otava ka mona oixuna koluhepo / kashiimba okwa hala ashike a twikile noku tu kaleka moluhepo. This L4 answer should include both Nangula and Kamatyona and not just one.

- (g) Why is it likely Kamatyona's resentment increased after he slowed down on his way to the Boss's field? Most candidates failed this question because they wrote: Ngaashi ngaha oku na nee omukumo nomatokolo oshinima osho a li ina itavela kutya ota dulu oku shi ninga. The following answers were accepted as correct: Konyala a pumwe kohauto yOmuhona / Oku ka longa mepya / Ta fininikwa a hombole Nangula / Xe ina pitika a twikile nofikola.
- (h) What impression is given of Boss Nengushe's character in the penultimate paragraph? Most of the candidates answered this question fairly. The expected answers were: *omufilishisho / omunalukeno / omunambili / omukwafeli / omunamutimanghenda / omukolonyeki*.
- (i) What does the Boss mean when he says "Have you become a pillar of salt?" Candidates failed to answer this question correctly. Most of the candidates wrote: Owa shituka oshilulu? / owa fya? / owa ninga omuyamba? / iho popi vali? The expected answers were; Omolwashike ito linyenge? / Omolwashike ito londo? / Omolwashike ito endelele u ka fike kepya?
- (j) According to the text, what two emotions were felt by the other youths during Kamatyona's confrontation with Boss Nengushe? Most candidates answered this question fairly. The expected answers were: ova kumwa / ova tila / ova haluka / ova eta onghenda / ova eta olukeno / ove mu handukilla / ove mu fya ounye.
- 2 (a) This question which was also based on passage 1 consisted of part (a) for which candidates were required to mention points from the passage that indicated the push factors pushing young people away from rural areas and pull factors pulling young people to the city. Candidates were required to respond in note form and there was no need to use their own words. Most candidates were able to lift correct ideas from the passage while a few just copied directly from the passage. Some candidates responded in paragraph format while others just wrote phrases. Teachers are urged to show the difference of writing in point form and paragraph writing. The expected answers were:
 - 1 Omaupyakadi opaushitwe: oshipaxu
 - 2 Omaupyakadi opaunshitwe: oshikukuta/oimuna yovakwanaluhepo ya ya noshikukuta
 - 3 Okulongela oikulya momapya ovakengeli eeshako domahangu / omunailonga womepya
 - 4 Onghalo yoluhepo nondjala
 - 5 Okuhena edu la tulwa modalate kovakengeli/oulifilo aushe owa tulwa modalate
 - 6 Kape na oimaliwa yokufuta omuhandio / Elongo la iwa moshipala
 - 7 Okashonanima oko ya li ve na oka pwa po
 - 8 Tava fininikilwa meehombo ve di longekidilwa
 - 9 Tava fininikwa nokumbandamekwa kovananghono/koohashikeshalye
 - 10 eemhito doilonga moilando
 - 11 Okutota eengeshefa davo dopetameko moilando
 - 12 Okukufa ombinga momaudano
 - 13 ovanyasha tave lideula meenhele domalideulilo olutu
 - 14 Otava nanwa keholekepo loilando tamu hangika omindilo da yoolokafana
 - 15 Tava fuulwa kookume kavo ovo va tembukila moilando
 - 16 eemhito dehongo okudeulilwa omalusheno; okutunga nosho tuu
 - 17 Meedoolopa ovanyasha ihava pendulilwa oilonga kovakulunhu vavo
 - 18 Tave lilongekidile eenakuiwa davo vene
 - (b) This question required candidates to write a prose summary of 100-150 words with the ideas written as their response in part (a). Many candidates did not use their ideas from part (a) but rather wrote a summary of the whole passage. Most candidates copied words, phrases and sentences as they are from the passage. Most of the candidates' summary exceeded two paragraphs. Teachers are urged to teach candidates to keep the number of word of the summary in mind when answering this question and keep it to a minimum of one paragraph.
- This question was based on passage 2 and the candidates were required to write an informal letter to their friend telling him or her about what they have learnt and their reaction about different family members' opinion on families and parenting. Candidates were expected to use the content of the passage as guideline in responding to the question.

This question was assessing candidates' skills of in-depth reading of the passage and the ability to write clearly, extensively and showcase appropriate language usage in their responses. Most of the candidates copied the text as it is and some of the letters were too long for some of the candidates. Few candidates did not write the correct format and style of the informal letter. Some candidates did not use the ideas from the text but rather use their own ideas. Some candidates misinterpreted the text and answered without understanding the whole text.

These points are not prescriptive: they are only intended to give guidance to teachers, learners, markers and moderators as to the type of ideas which might be included in the candidate's script. It is expected of learners to base their writing on ideas from the passage and develop them creatively in their own words:

- 1 Edimo: olililipo? (ootate, ootatekulu, oomeme, oomeekulu noomhedi)
- 2 epata lomekoto: olililipo? (oonakudala otyanghu nounona vavo)
- 3 Oshinakuwanifwa shovakwanedimo mokutekula ounona (oonakudalwa otyanghu novatekulwa mwa kwatelwa eefiye)
- 4 Elalakano louteku: Okutekula ounonma va ka ninge ovakulunhu ovanashisho
- 5 Oshinakuwanifwa shokutekula ounona oshaaveshe
- 6 Efimano: leexungi, loidila noipwe yopashiwana, efiloshisho nohole
- 7 ounona ohava kala meumbo fiyo tava i meehombo, tave lihongo oinakuwanifwa yopanghalafano nefimaneko laaveshe
- 8 Oxungi: hai ningilwa polupale kouyelele womwedi, ovo ve na okuhokolola omahokololo, omatumwalaka nomalalakano omahokololo naasho ounona tave lihongo mo
- 9 Omulandu wedimo otau ende tau kande omapunya
- 10 Omulandu wepata lomekoto owa tameka okudana onghandangala unene moitukulwa yomedoolopa
- 11 Omalipumomumwe pokati keenghedi dopamufyuululwakalo nonghalo yoshinanena
- 12 Enwefemo loikundaneki noikwatekinika kounona
- 13 Ekanifo leenghulunghedi mokati kovanyasha
- 14 Omudali umwe auke oha nane nonhatu mokutekula ounona
- 15 Okuhe na eyambidido lovakwanedimo

POSITIVE SUGGESTIONS TO TEACHERS

In conclusion, all the teachers are commended for their hard work and dedication in ensuring that candidates were prepared for the final examination. The Senior Education Officers in the regions and Head of Departments at schools are hereby urged to discuss the examiners report with the subject teachers to ensure that the recommendations are implemented. Thank you.

GENERAL COMMENTS

- The performance of the candidates has slightly improved due to the fact that most of the candidates had a better
 understanding of the questions than previous year.
- Some candidates have shown a good sense of self-expression.
- Candidates wrote their essays using the right format.
- · Candidates are aware of the numerous essay types and are able to distinguish between the
- The names, center numbers, and candidate numbers of some candidates were not written down or were incorrect
- The correct paper component and topic number were rarely written by candidates.
- In their writings, several candidates have used vocabulary and slang from the English language, such as vena (efindano), felende (kaume ile kahewa), cellphone (ongodi yomekwamo), etc.
- · The following frequent mistakes are seen:

Wrong	correct
andi/atu	ohandi/ohatu
she/se	fye
eike	ashike
handja	yandja

- Some candidates punctuated their essay title e.g a full stop at the end.
- Some candidates did not start their essay titles with capital letters.
- Some candidates did not write the date and some wrote it in English.
- Some candidates did not conclude their essays.
- Some candidates started their paragraphs with idioms and proverbs.
- Some candidates used proverbs and idioms concurrently.
- · Some candidates changed the proverbs e.g eembwa da mangwa odange, ehafo meumbo mwa tomwa mbishi.

COMMENTS ON INDIVIDUAL QUESTIONS

Narrative

1 Shanga etotwahokololo kombinga yefiku olo la li le ku hafifa neenghono pofikola yeni.

The majority of candidates responded to this question very well, although few of them concentrated on the activities that occurred away from the school. The candidates were asked to write essays describing the thrilling activities that occurred at their school. Some candidates' essays covered more than one day's worth of events. Some contestants described uninteresting incidents, whereas others lacked a sense of the events' time order.

Oshihopaenenwa: Omukonakonwa okwa li a teelelwa a shange ehokololo tali popi oshiningwanima sha ningilwa mofikola she mu hafifa. Na ulike nee kondadalunde oinima oyo ya ningwa ye mu hafifa.

2 "Ngeenge ou na oshisho noshinima ile omunhu wonhumba, oilonga yoye nai shi ulike." Shanga etotwahokololo tali ulike oushili woshitumbula eshi.

Very few candidates chose this essay topic and they have answered it fairly. Some candidates understood the topic better while others wrote the opposite of what is expected. Some candidates instead of narrating taking care of something or someone, they narrated about not caring about something or someone. Some candidates answered in the speech form like giving advice. Oshihopaenenwa: Omukonakonwa okwa teelelwa a hokolole omunhu wonhumba ta file omunhu wonhumba ile oshinima shonhumba oshisho/ te mu longele ouwa / nosho tuu. Oshiningwanima nashi kale sha ningwa, ndele inashi kala opo tashi ka ningwa.

Descriptive

3 Owa hangwelwe koshikungulu shakula manga wa li u li kokule neumbo leni. Ndjodjomona osho wa mona, wa uda nomatwi nomaliudo oye.

This essay topic was not chosen by many candidates and those who have chosen it scored average marks. Additionally, some candidates provided exemplary responses to this essay topic, while others misunderstood it and mistook the word "oshikungulu" for "oshingulu" or "oshilulu." Some candidates failed to define a "storm," instead writing about floods, ordinary rain, or a metaphorical storm. Some candidates omitted the words that describe the

senses. Candidates were asked to utilize sensory-imaging language and to write about a severe storm while they were away from their home rather than in their surroundings.

Oshihopaenenwa: Omukonakonwa okwa li a teelelwa a holole nghee a hangwa koshikungulu manga a li kokule neumbo lavo. Na ndjodjomone osho a mona, a uda nomatwi, na holole yo omaliudo aye. Mokundjodjomona, na longife oyuudikitya.

4 Hoolola oshikulya osho u hole okulya unene, to ndjodjomona, wa kwatela mo nhumbi hashi monika, edimba nomulyo washo.

Quite a few candidates selected this essay topic and provided adequate responses. Some candidates mistook the term "hashi monika" for a method or recipe. Very few candidates discussed the significance of the dish (oshikulya) and its usefulness in their essays. Candidates were required to provide a detailed description of their favorite dish, "oshikulya," including its appearance, aroma, and flavor.

Oshihopaenenwa: Omukonakonwa okwa li a teelelwa a ndodjomone oshikulya osho e hole. Na hokolole nhumbi a shilwa kedimba lasho naashi e shi wete momesho tashi mu yeyifa a hale oku shi lola. Na holole yo omulyo woshikulya osho.

Argumentative

5 Oto diladila kutya oshihongwa shilipipo wa tala shi li osho sha fimana unene moilongwa oyo ho lihongo pofikola yeni? Koleka enyamukulo loye.

A number of candidates chose this essay question, and many of them answered it well. However, there are few candidates who concentrated more on the subject content than on persuading the reader why the chosen subject is the most important one. Few candidates were indecisive and wrote about more than one subject. A lot of candidates used English terms, e.g., "Agriculture," instead of "Ounamapya nOunaimuna." Candidates who chose language as a subject focused more on the speaking aspects of the language than the subject itself. Candidates were expected to persuade the reader of the importance of that specific subject. For instance, if a candidate chose Biology as the most important subject, the candidate was expected to reason that Biology is important because it teaches him or her how to take care of his/her bodies.

Oshihopaenenwa: Omukonakonwa okwa li a teelelwa a yandje edina loshihongwa kondadalunde ndele ta yandje omatomheno oo taa tomhene nokuitavelifa omuleshi kombinga yefimano loshihongwa osho e wete sha fimana moilongwa yaye. Omukonakonwa a hoolola po oshihongwa shOunamapya nOunaimuna na ulike efimano lasho ngaashi okutaataa ondjala moshilongo mokuninga oikulya yavo vene nokuyambula po eliko loshilongo.

6 Ovadali nava honge ngaho ounona nhumbi ve na okulihumbata komapandja opamakwatafano opaungoba? Yandja omaliudo oye.

Many candidates selected this essay topic, but few of them fully grasped the question. Most of them misunderstood the question and gave incorrect answers as a result. The vast majority of candidates avoided discussing how parents influence how their children behave on social media websites by focusing solely on what social media websites are and what happens there. Instead of concentrating on the core issue, some candidates wrote about modern devices, such as the use and significance of cellphones. Some candidates debated both viewpoints rather than sticking to one. Some candidates misread the question and concentrated on the parents' online conduct.

Some candidates used the question's opening phrase as their topic sentence. Candidates were asked to provide persuasive arguments for why parents should or should not educate their children appropriate online behavior.

Oshihopaenenwa: Omukonakonwa na holole nghene ovadali ve na okuhonga ounona ve lihumbate nawa komapandja opaungoba, vo vaha shundule eenghalamwenyo davo ngeenge tava tula oinima ii/ya puka oyo tai dulu oku va nyonena eenghalamwenyo davo ndele tava ka kala inava mona oilonga / i mu kanifile oilonga nosho tu.

POSITIVE SUGGESTIONS TO TEACHERS

- Teachers/invigilators should instruct candidates to always fill in all the required details on the cover page correctly.
- Teachers should encourage candidates to always number their essay topics, underline them and correctly punctuate them.
- Teachers should encourage candidates to always start an essay with a date written in full, a month written in Oshiwambo e.g "Novemba" instead of November.
- Teachers should instruct candidates to always read and understand the essay topics before choosing the essay
 of their choice.
- Teachers should encourage candidates to choose an essay topic that they are familiar with and have rich vocabulary pertaining the chosen topic.
- Teachers should teach learners different types of proverbs, explain their meanings and how to correctly use them.
- Teachers should discourage candidates from using English terms e.g oshow instead of "omaulikilo", okudevelopa instead of "exumokomesho", economi instead of "eliko loshilongo", oawarda instead of "epapa", Miss Valentines instead of "okakadonadingi", okusupporta instead of "okuyambidida", osoccer instead of "okatanga kokeemhadi".
- Teachers should discourage learners from using slangs such as "okubumuna" instead of okufuula/okumbekula, okubaaza instead of okuya.
- Teachers should encourage learners to correctly spell and use the words in the correct language such as "onyama" instead of ombelela, oshitufi instead of "oshivilo", nenge instead "ile".

GENERAL COMMENTS

- Majority of the candidates did not understand the question.
- · Some candidates copied the text as it is.
- Some candidates made use of the language incorrectly i e candidates misinterpreted figurative speeches.
- Some candidates completely failed to comprehend the rubric /instructions of the question.
- Some candidates presented their answers in bullet form (point form) and some used question prompts as subheadings, instead of answering in the essay format.
- Some candidates did not make use of textual evidence to support their answers and some who did used the textual
 evidence incorrectly.
- Some candidates paraphrased the text instead of addressing the question.
- Some candidates used external references (other sources e.g. novels or incidents in their neighborhoods) instead of extracting information from the provided text.
- Some candidates criticized the author's language usage instead of focusing on the question.
- Some candidates code-switched when answering the question.
- Enyamukulo lomuhongwa nali kale pamukalo wetotwahokololo, li na oshipalanyole, etwalemo, olutu; hano omanyamukulo nosho yo exulifo.
- Omuhongwa na nyamukule epulo. Na yandje odjo hano ta koleke noumbangi wa dja moshileshwa. Na ninge omatokolo aye mwene she likwatelela koshitwa shenyamukulo osho a eta po.

COMMENTS ON INDIVIDUAL QUESTIONS

Epulo

Omunyoli okwa longifa ngahelipi oukwatya momalihumbato aLucia moshinyolwa eshi? Yelifa enyamukulo loye we likolelela kelaka noshikalimo shokaleshwa.

Oitwa tai shikula nai ku kwafele mokundjadjukununa nokutula ongushu koshinyolwa:

- · Nghene Lucia e lihumbatela Angelina naRobert
- Omaliudo aye kombinga youpyakadi woikulya ya pewa ovahonga
- Nghene a longifa ondunge opo a lombwele Mr Swanepoel oupyakadi oo wa li mofikola.

Enyamukulo loye nali kale oule woitya 250 - 300 lwaapo

Ovahongwa ova li nee va teelelwa va nyamukule tava yandje oitwa ndele tave i yambidida noumbangi tau di mokaleshwa ngaashi tashi shikula apa.

Nghene Lucia e lihumbatela Angelina naRobert

Vahapu vomovahongwa ova holola ashike oukwatya waLucia oo auke: hop "Lucia omunambili ile omuyandjimbili" shaashi okwa pa Angelina ombili eshi kwa li ta konghola pomuvelo ashike inava yandja eedjo ile inava ninga omatokolo ngaashi sha teelelwa.

Vamwe nokuli otava shokonona omushangi tava ti: Omushangi okwa li e na okutya Lucia okwa li e lihumbatela vakwao nai shaashi okwa li ashike a mwena eshi Angelina ta konghola. Ile tava shokonona elaka eli la longifwa komushangi hop. Omushangi okwa longifa oikukututya ngaashi ta ti: ...ekongholo tali divilike, omushangi okwa li ashike e na okutya, ekongholo tali ningi lihapu, shaashi ovanhu vanwe itava udu ko eshi a hala okutya.

Ovahongwa ova li nee va teelelwa va nyamukule pamukalo ou:

Lucia omulixuxupipiki shaashi, okwa yandja ombili eshi a pula Angelina ta ti: "Olyelye ta konghola? "OAngelina" "Lyelye?" eshi e mu piyaneka manga kwa li e lipyakidila. "Oo Angelina. Ombili eshi nda kala... noku ku pula pamukalo wa tya ngaha. Osheshi nda li nde lipyakidila. Oukwatya wa tya ngaha otau hongo ovanhu / ovaleshi okuyandja ombili ngeenge omunhu a didilike epuko laye.

Oku na oitindika, shaashi eshi Angelina a pitila mo okwe mu ninga omashendjo tete. "Omolwashike wa humbata oshiyaha shoikulya?" Owa etela nge omusha?" Ovanhu monghalamwenyo ova pumbwa okuningafana omashendjo, osheshi ohaa holola ekwafano liwa lopanhu.

Omuxungimwenyo eshi a mona kutya Angelina okwa fufaeka. Okwe mu ifana a kale omutumba ndele te mu pula oupyakadi waye. "Ila kala omutumba. Oshike?" Exungomwenyo olo etameko leveluko lopamwenyo ile pamadiladilo, ngeenge omunhu oku na oudjuu wonhumba tau mu kame oha pumbwa okuxungwa omwenyo opo a ngungile ye a dule okupopya ile okupwilikina eshi tashi popiwa.

Omaliudo aye kombinga youpyakadi woikulya ya pewa ovahongwa.

Vahapu vomovahongwa mokuholola omaliudo aLucia kombinga yoikulya oyo ya pewa ovahongwa, ova nyola ashike kutya Lucia okwa li a uda nai ile okwa li a uda nawa, shaashi oikulya oya ninga nai ile oya fa yookatali.

Vamwe ponhele yokunyola omaliudo aLucia ova nyola omaliudo ovanafikola/ omukulunhufikola ile omaliudo omushangi.

Osho ovahongwa va li va teelelwa va nyamukule tava yandje omaliudo kondadalunde ngaashi: Lucia okwa li a handuka, shaashi oshinima osho naye okwe shi ningilwe. "Oinima yoludi eli oya ningilwe nonale moipafi yetu. Omushi shii nawa. Oshinima sha faafana nashi otwe shi ningililwe nale manga ame nda li kofikola yopombada kOwambo. "Omuwambo ndishi okwa ti nyamuningwa iha dimbwa, omunhu ngeenge okwa ningwa oshinima shonhumba she mu valula ile she mu hafifa ohe shi dimbulukwa alushe.

Lucia a kumwa ye okwa fufaeka. "Onda kumwa kutya natango otashi twikile, Oshii!" Omunhu nande na kale e na omwenyo muwa ile omunambili ngaashi kwa tiwa metetekelo Lucia okwa li omunambili, ngeenge okwa ningilwa oinima ihe fi iwa oha handuka yo/ onghalo yokatongotongo mboli natango omo ngaho i li, shaashi ounona va pewa oikulya yookatali.

Nghene a longifa ondunge opo a lombwele Mr Swanepoel oupyakadi oo wa li mofikola.

Ovahongwa vahapu ova hokolola ashike ponhele yokuulika ondunge ya longifwa kuLucia okulombwela Mr Swanepoel omanyenyeto ovanafikola kombinga yoikulya oyo va pewa omusha nonghene yo Matrona e ve lihumbatela.

Osho ovahongwa va li va teelelwa va nyamukule: Lucia okwa longifa ondunge ei: Okwa lombwela ovanyanyamaulu va shune komihandjo davo opo a ye a ka lombwele omukulunhufikola. "Mepakumo leisho okwa pakela ondjato yaye yomambo, ta tonyene oshiyaxa shoikulya moplastika, ndele ta ende a yuka kombelewa yomukulunhufikola." Ondunge yaLucia oiwa neenghono shaashi okwa hala a popye nomukulunhufikola manga oupyakadi ou inau lihanena ofikola aishe ye e ke mu lombwele yo osho ye a hala a uda / Lucia okwa li a hala a ulike oumbangi kondadalunde molwaashi pamwe ngeno omukulunhufikola ina itavela osho kwa li ta popi.

Lucia okwa fimaneka Mr. Swanepoel eshi e mu ifana Shime. "Heeno, Wa uhala po Shime". Mokwiifana omukulunhufikola Shime, Lucia okwa li ashike a hala Mr Swanepoel a kala e udite nawa opo a dule okupwilikina nawa nonelitulemo, ye a dule yo okukandula po omukundu ou we mu endifa. Hano Lucia okwa enda omukulunhufikola meendunge diwa.

Omuhongwa okwa teelelwa nee a tofe mo omanyamukulo a henena ngaashi sha pumbiwa e likwatelela koiwilikitwa oyo ya dja mepulo. Nonande moshihopaenenwa omu mwa longifwa oipalanyole yoiwilikitwa oyo ya yandjwa mepulo, omuhongwa ina teelelwa eli shange mombapila yaye yenyamukulo, ndele na shange ashike molupe lehokololo la kwatafana.

POSITIVE SUGGESTIONS TO TEACHERS

- Teachers should teach candidates to write comprehensively in an essay form instead of listing (bullet form) or making use of sub-headings.
- Teachers should teach candidates to write brief introductory paragraphs without addressing the question prompts.
- Teachers should teach candidates to state, quote and express their views /opinions.
- Teachers should teach candidates to differentiate between literally terms e.g the language used in poetry differs from that used in prose and drama.
- Teachers are urged to continue teaching grammar.
- Teachers should train candidates to differentiate between expressing views and making judgements appropriately.
- Teachers should train candidates to adhere to the stipulated length.

Lastly, teachers are appreciated for their commitment and dedication in preparing the candidates for the examinations. It is the duty / responsibility for Senior Education Officers, HOD, and teachers to discuss the examiner's report and ensure that all the suggestions are effectively implemented.

GENERAL COMMENTS

- 1 Most centres managed to send the required materials such as USBs, written coursework, Orature Assessment Forms and MS1.
- 2 Almost every centre managed to send marked written coursework, even though there are some that did not send some of the candidate's research work.
 - It was observed that a few centers did not mark the written coursework of the candidates.
- 3 Some centres still sent the oral recordings for candidates in CD's instead of the USBs.
- 4 Some centres still sent individual USBs for candidates instead of just creating folders for individual candidates in one USB.
- 5 It was also observed that some centers only sent candidates' first drafts instead their final draft.
- 6 It was further observed that most candidates' work is so dirty, old and not legible.
- 7 It was also observed that most centres did not send scanned candidates' research papers.

STRENGTHS

- 1 Few candidates selected suitable examples of topics that are based on various researchable cultural issues such as: Nhumbi efundula lomeengoma li li fimba i na ongodi momufyuululwakalo wOvakwanyama.
- 2 Only a few examiners had put in efforts in assisting candidates to come up with more convincing researchable topics. It could be observed that a lot of examiners did not assist the candidates to formulate researchable topics. Furthermore, some candidates had research topics which are a bit too broad, and needed to be narrowed and specific.
- Wery few candidates managed to come up with supporting evidence which includes a list of people who provided information, videos and audio. Some centres did not even provide a single evidence, while some provided evidence which had no relation to the topic under research.
- 4 Few examiners have followed the marking grid and give relevant/appropriate comments to candidates.

AREAS OF WEAKNESS

- 1 Most candidates selected non-researchable topics. As of last year, most candidates selected topics that are more of recipes and methods of carrying out various tasks. For examples: Omalodu oilya oha dungwa ngahelipi?
- 2 Most candidates at the same centres had similar topics, and it seems that they received less guidance from the examiners on the selection of topics.
- 3 Most candidates wrote research in descriptive and narrative forms instead of the required format.
- 4 Most candidates did not write/ include all the research components. They missed some components, such as the aims and research questions.
- 5 Ovahongwa vahapu natango inava yoolola pokati kohokwe yoshipalanyole nelalakano lakula lepekapeko.

- 6 There is no link between the research interest, aim/ objectives, research questions, findings and the discussion of the research. It is like they were done in isolation.
- 7 A few candidates did not understand why they needed to conduct research on various cultural aspects.
- 8 Most examiners did not use the marking grid effectively and comments given were irrelevant, e.g. 'nawa', 'ngaa' or 'Xwepo ngaa'. On top of this, a lot of examiners placed candidates in band 1, who have not written with excellent focus on the purpose of the research and questions, handling of data collected and reference made to data collected.
- 9 Ovahongwa inava eta omanyamukulo opaumwene e na sha nouyelele wa ongelwa. Ovahongwa vahapu inava eta mo omaliudo ile omadilaadilo avo kombinga youyelele va konakona. Inava endulula vali **osho va mona po**, ndele nava ndjadjukunune, tava potokonona, tava yelekanifa, nokuninga omaxulifo e na eenghono.
- 10 Candidates failed to connect the findings (**eshi sha monika po**) to the discussion (endjadjukununo laasho sha monika po).
- 11 Administrative work was not done properly. Some centres did not select the samples, they did not indicate the selected samples with asterisk *on the summary forms. A lot of mistakes were made when transferring marks from Orature Summary Form to the MS1.
- 12 Some centres did not submit the printed Orature Summary Forms and MS1 forms.
- 13 It has been observed that most centres did not scan candidates' research papers.

RECOMMENDATIONS

- 1 Examiners should encourage candidates to select different research cultural topics.
- 2 Teachers should guide learners on how to formulate these research topics. They should also encourage them to maintain the progression of the theme and connect to major components.
- 3 Teachers should encourage their learners to always acknowledge their sources of information to avoid plagiarism.
- 4 Candidates should not only gather information from books and search information from the internet, but they must collect data from other sources, i.e. the communities.
- 5 Examiners should encourage candidates to differentiate between the data collection and references used to data collected.
- **6** Examiners are encouraged to carry out this exercise on time. It was observed a lot of centers only did this activity towards the end of the due date, hence a lot errors were observed.
- 7 Examiners are encouraged to monitor and guide the candidates' work throughout the whole process to avoid incomplete and substandard work.

GENERAL COMMENTS

It was the third examination under the revised NSSC Ordinary Level curriculum. Centres collected a number of information on cultural artefacts. It was indeed a great effort by centres for carrying out this exercise. They deserve applause.

- 1 It was observed that most centres did not include the recorded interviews of the informants, videos, audios and pictures as evidence that learners went on the field work which was important for Section A.
- 2 Very clear recordings were sent, and both the examiners and candidates could be heard well even though there were some noises and disturbances in some of the recordings.
- 3 The range of sample was well chosen, covering the whole spectrum, however there are some centres that did not include the candidates with the highest and the lowest marks as part of the sample.

QUALITY OF RECORDINGS

In most cases the quality of recordings were of good quality, however noise and some disturbances could be heard in some recordings.

RANGE OF SAMPLES

A good number of centres sent samples along with the whole cohort which represented the ability range quite well. Thank you for that. Some centres only sent the sample and not the whole cohort. In cases where moderators wanted to check on a certain candidate, this was not possible. The guidelines are clear that both the sample and the whole population of candidates must be sent for moderation. A number of centres did not indicate the candidates who were in the sample with an asterisk (*) on the summary forms as required. This made the moderation process cumbersome especially for those centres that did not make a sample, but instead sent the whole cohort. Examiners should familiarise themselves with the instructions.

COMMENTS ON SPECIFIC SECTIONS

The oral examination consists of two sections: Section A (Presentation) and Section B (Discussion). **The two should be treated apart**. Most centres conducted this examination as one with the traditional "warm-ups" for candidates who appeared to be nervous. It was good to observe that examiners were generally sympathetic towards the candidates and made good efforts to let them feel at ease. Where warm-ups were needed, these need not be recorded. Unlike the previous year (2021) where examiners kept to the time limit of 15 minutes, this year's oral examinations were very short – at some centres ±6 minutes!

SECTION A

A significant number of candidates were unable to briefly present the main findings of their research. Most were tempted to give detailed reports. A great number of examiners posed questions as candidates mostly appeared to be under the impression that they will be expected to respond to the examiner's questions.

Ovakonakoni vamwe ova pula ovakonakonwa omapulo a-**eheno** ile **ahowe**, vo vamwe otava lombwele ovahongwa va ete po oipopiwa yavo ponhele yoipekwapekwa yavo. Moshitukukwa eshi ovahongwa kave na okupulwa omapulo, nava efwe va ngonge ile va ete po pauxupi oipekwapekwa yavo, omo tava kwatwatele mo nomafano avo.

SECTION B

A great number of candidates were able to respond to the questions asked by the examiners, but some examiners asked questions which were not relevant and part of the research of candidates.

Metukulwa omu omukonakoni okwa pumbwa okuya meenghundafana nomukonakonwa shi na sha noshipekwapekwa shomuhongwa. Omukonakoni na pule omapulo aa taa kuku ile taa eta omukonakonwa a ye moule woshipekwapekwa shaye.

THE QUALITY OF THE PRESENTATION

Despite the fact that most candidates are generally fluent native speakers, it transpired that a great number of them needed their presentation skills to be polished. Some candidates presented so well with high level of fluency and accuracy in the language, however there are a few that are struggling to express their views.

EXAMINING TECHNIQUES

The atmosphere was generally good and most candidates were calm and composed. Centres are applauded for this! Some interesting probing questions were asked: "If you are to repeat your research project, what will you do differently? How did your research purpose and questions help you to collect the information that you wanted?" Most centres could not take the candidates beyond what their informants told them. Thus, candidates were in most cases not probed to evaluate their findings or to consider other alternative opinions. It appeared that examiners did not read the research reports thoroughly and as a result were not well-prepared to pose good questions.

INTERPRETATION OF THE ASSESSMENT CRITERIA

Examiners appeared to misinterpret or not use the marking grid at all. They placed candidates in higher bands which were not corresponding with their presentations. It is important for examiners to familiarise themselves with the descriptions in the marking grid. The assessment was lenient towards the candidates placed in mark band 1. Note that only candidates who write with excellent focus on the purpose of the research questions, accurate handling of data collected, and the reference made to data collected should be placed in band 1 of the assessment grid

POSITIVE COMMENTS

- 1 Most examiners adhered to the presentation time and allowed a room for discussion.
- 2 Compared to last year, this year most examiners assessed the candidates based on the assessment objectives and give marks according to the marking grid in the syllabus.
- 3 Some examiners allowed candidates opportunities to elaborate and justify their contents in more details.

NEGATIVE COMMENTS

- 1 Some examiners did not ask challenging questions to candidates that would enable them to elaborate their views in depth.
- 2 Some examiners interrupted the candidates during their presentation.
- 3 Time was poorly managed; some interviews were too short and some of them were too long.
- 4 Some examiners asked personal and social issues such as COVID-19.

RECOMMENDATIONS

- 1 Examines should read the syllabus thoroughly and assess the candidates accordingly.
- 2 Internal moderation should be done at the centre to avoid shortcomings.
- **3** Audios which form part of the evidence should not replace the interviews.
- **4** Examiners should differentiate between warm up and presentation session.
- 5 Centres should not send individual USBs for candidates.
- 6 Information and data collected should be compiled in one folder as references.

FIRST LANGUAGE OSHINDONGA

6100 Paper 1

GENERAL COMMENTS

It was evident that learners are not exposed to reading and responding to a variety of text. Many candidates were not able to differentiate between point and paragraph formats of writing. Some candidates resorted to an essay and speech format instead of writing an informal letter.

Teachers should put emphasis on the correct grammar usage during normal teaching. This may be rectified through more language usage and writing exercise and consistency in marking and correcting learners' errors. Teachers should strive to see improved skills over the year. Teachers are therefore encouraged to make use of Oshindonga Orthography books to guide learners on correct spelling, language usage and grammar.

COMMENTS ON INDIVIDUAL QUESTIONS

- 1 Questions (a-j) were contextual questions assessing reading and understanding. Although generally candidates did well in responding to them, it was notable that learners still do not read with understanding and rather skim for answers consequently resulting in copying texts directly. This resulted in most candidates losing marks.
 - (a) This question required candidates to answer what was it about his father's voice that annoyed Kamatyona. The candidates were expected to write two points from the following points to score marks: Ewi olya li na omuthindo; olya li tali iyendulula; Iya fa okangendjo kosikola; Otali kwelengendja Iyaa na oluthuwo. Some candidates' answers were: A pendulwa inaa kotholokwa; Uuyuni mbuka kawu shi woonakukotha ombonyo; Mbuka uuyuni woolyendongula. If they answered in this manner, it is wrong and they did not score any mark.
 - **(b)** What does Kamatyona increasingly think about all the time? The following answers were accepted as correct: *oshilando; oha tsu ondjodhi yoshilando*. Most candidates failed this question because they wrote: *Oondjodhi dhe ndhoka ngashingeyi ha tsu* nee *oombalilwaali nomoshanga shomutenya*.
 - (c) Why is Kamatyona's father so concerned about the locusts in the Boss's field? Most candidates responded well to this question. The following answers were considered to be correct: *Omuhona ohe ya palutha*; *Omuhona ohe ya pe omahangu*; *Ngele inaku tewa otaya si ondjala*; *Omo haya li*.
 - (d) Why does Kamatyona describe *Okathitu* "as pale as a ghost"? Most candidates responded well to this question. The following answers were accepted as correct: *Omukunda ogwa dhengwa koshikukuta; Omukunda ogwa dhengwa kondjala; Kaye na iimuna; Kaye na uulithilo.*
 - (e) This question was asking candidates to answer what emotion was Kamatyona feeling when he remembers his friends' saying "Me I ... me I ..." and why? Some of the candidates only gave Kamatyona's emotion without giving the reason why he was feeling that way. Some candidates only gave the reason of his emotion. Most of the candidates' answers were: Ngame ohandi payinda iihauto, Ngame omuhingi gwokatekisa, Mokathitu otandi kalele mo shike? Hasho nani Timo, Simoni, Mateu, Tomi ... ya ndhindhilika nokumona kutya okukala mpaka itashi kwatha sha, Shoka haye mu lombwele otashi mbolongondja nee momakutsi gaKamatyona. The correct answers were: ondumbo / efupa / okuhaauva ombili / u uvite nayi / onyati; netompelo kutya Ookume ke oya li taya hupu nawa moshilando / Ookuume ke oya li ye na onkalamwenyo yi li hwepo moshilando.
 - (f) Apart from his age, why did Kamatyona refuse to marry Nangula? Candidates were expected to give two reasons. Most of the candidates answered this question correctly and it is a level 1 question which required candidates to lift the phrase from the passage as it is. Nangula shivalelwe e ende mosikola / ina longwa. Some candidates failed to answer the last part of the question "why" correctly which is a L4 because they were expected to explain what it means "likangwa ya pwipwikathana". The correct answers for L4 were; Itaya vulu okukwathelathana/Otaya ka mona iihuna koluhepo/Ngiika okwa hala ashike a tsikile noku tu kaleka moluhepo. This L4 answer should include both Nangula and Kamatyona and not just one.

- (g) Why is it likely Kamatyona's resentment increased after he slowed down on his way to the Boss's field? Most candidates failed this question because they wrote: Ngashingeyi oku na nee omukumo nomatokolo oshinima shoka a li inaa itaala kutya ota vulu oku shi ninga. The following answers were accepted as correct: Konyala a pumwe kohauto yOmuhona / Oku ka longa mepya / Ta thiminikwa a hokane Nangula / He ina pitika a tsikile nosikola.
- (h) What impression is given of Boss Nengushe's character in the penultimate paragraph? Most of the candidates answered this question fairly. The expected answers were: omusilishimpwiyu / omunalukeno / omunambili / omukwatheli / omunamutimahenda / omukolonyeki.
- (i) What does the Boss mean when he says "Have you become a pillar of salt?" Candidates failed to answer this question correctly. Most of the candidates wrote: Owa shituka oshiluli? / owa sa? / owa ninga omuyamba? / iho popi we? The expected answers were; Omolwashike ito inyenge? / Omolwashike ito londo? / Omolwashike ito endelele wu ka thike kepya?
- (j) According to the text, what two emotions were felt by the other youths during Kamatyona's confrontation with Boss Nengushe? Most candidates answered this question fairly. The expected answers were: oya kumwa / oya tila / oya haluka / oye eta ohenda / oye eta olukeno / oye mu geela / oye mu sa uunye.
- (a) This question which was also based on passage 1 consisted of part (a) for which candidates were required to mention points from the passage that indicated the push factors pushing young people away from rural areas and pull factors pulling young people to the city. Candidates were required to respond in note form and there was no need to use their own words. Most candidates were able to lift correct ideas from the passage while a few just copied directly from the passage. Some candidates responded in paragraph format while others just wrote phrases. Teachers are urged to show the difference of writing in point form and paragraph writing. The expected answers were:
 - 1 Omaupyakadhi gopaunshitwe: oshipahu
 - 2 Omaupyakadhi gopaunshitwe: oshikukuta/iimuna yaakwanaluhepo ya ya noshikukuta
 - 3 Okulongela iikulya momapya gaakengeli ooshako dhomahangu/ omuniilonga gwomepya
 - 4 Onkalo yoluhepo nondjala
 - 5 Okwaa na evi lya tulwa moondhalate kaakengeli/Uulithilo awuhe owa tulwa mondhalate
 - 6 Kape na iimaliwa yokufuta omuhandjo/ Elongo lya yiwa moshipala
 - 7 Okashonanima hoka ya li ye na oka pwa po
 - 8 Taya thiminikilwa moondjokana ye dhi longekidhilwa
 - 9 Taya thiminikwa nokumbandamekwa kaanankondo/koohashikeshalye
 - 10 Oompito dhiilonga miilando
 - 11 Okutota oongeshefa dhawo dhopetameko miilando
 - **12** Okukutha ombinga momaudhano
 - 13 Aagundjuka taya idheula momahala gomadheulilo golutu
 - 14 Otaya nanwa keholokepo lyiilando tamu adhika omililo dha yoolokathana
 - 15 Taya fuulwa kookume kawo mboka ya tembukila miilando
 - 16 Oompito dhelongo okudheulilwa omalusheno; okutunga nosho tuu
 - 17 Moondoolopa aagundjuka ihaya pendulilwa iilonga kaakuluntu yawo
 - 18 Taya ilongekidhile oonakuyiwa dhawo yene
 - (b) This question required candidates to write a summary of 100-150 words with the ideas written as their response in part (a). Many candidates did not use their ideas from part (a) but rather wrote a summary of the whole passage. Most candidates copied words, phrases and sentences as they are from the passage. Most of the candidates' summary exceeded two paragraphs. Teachers are urged to teach candidates to keep the number of word of the summary in mind when answering this question and keep it to a minimum of one paragraph.
- This question was based on passage 2 and the candidates were required to write an informal letter to their friend telling him or her about what they have learnt and their reaction about different family members' opinion on families and parenting. Candidates were expected to use the content of the passage as guideline in responding to the question.
 - This question was assessing candidates' skills of in-depth reading of the passage and the ability to write clearly, extensively and showcase appropriate language usage in their responses. Most of the candidates copied the text as it is and some of the letters were too long for some of the candidates. Few candidates did not write the correct format and style of the informal letter. Some candidates did not use the ideas from the text but rather use their own ideas. Some candidates misinterpreted the text and answered without understanding the whole text.

These points are not prescriptive, they are only intended to give guidance to teachers, learners, markers and moderators as to the type of ideas which might be included in the candidate's script. It is expected of learners to base their writing on ideas from the passage and develop them creatively in their own words;

- 1 Ezimo: olinipo? (ootategona, oomemegona, ootatekulu, ootatekulululwa, oogwaantsezi)
- 2 Ezimo lyomekoto: olinipo? (oonakuvala otyanku nuunona wawo)
- 3 Oshinakugwanithwa shezimo mokutekula uunona (oonakuvala otyanku naatekulwa mwa kwatelwa oothigwa)
- 4 Elalakano lyuuteku: Okutekula uunonma wu ka ninge aakuluntu aasilishimpwiyu
- 5 Oshinakugwanithwa shokutekula uunona oshaayehe
- 6 Esimano: Iyoohungi, iidhila niipwe yopashigwana, esiloshimpwiyu nohole
- 7 Uunona ohawu kala megumbo sigo taya yi mondjokana, taya ilongo iinakugwanithwa yopankalathano nesimaneko lyaayehe
- 8 Ohungi: hayi ningilwa pomalupalle kuuyelele womwedhi, oyo ye na okuhokolola omahokololo, omatumwalaka nomalalakano gomahokololo naashoka uunona tawu ilongo mo
- 9 Omulandu gwezimo otagu ende tagu kanda omapunya
- 10 Omulandu gwomezimo lyomekoto ogwa tameka okudhana onkandangala unene kiitopolwa vokondoolopa
- 11 Omaipumomumwe pokati koohedhi dhopamuthigululwakalo nonkalo yopashinanena
- 12 Enwethemo lyiikundaneki niikwatekinika kuunona
- 13 Ekanitho lyoonkuluhedhi mokati kaagundjuka
- 14 Omuvali gumwe awike oha nana nondatu mokutekula uunona
- 15 Okwaa na eyambidhidho Iyaakwanezimo

POSITIVE SUGGESTIONS TO TEACHERS

In conclusion, all the teachers are commended for their hard work and dedication in ensuring that candidates were prepared for the final examination. The Senior Education Officers in the regions and Head of Departments at schools are hereby urged to discuss the examiners report with the subject teachers to ensure that the recommendations are implemented. Thank you.

GENERAL COMMENTS

- The performance of the candidates has slightly improved due to the fact that most of the candidates had a better understanding of the questions than previous year.
- Some candidates have shown a good sense of self-expression.
- · Candidates wrote their essays using the right format.
- Candidates are aware of the numerous essay types and are able to distinguish between them.
- The names, center numbers, and candidate numbers of some candidates were not written down or were in correct.
- The correct paper component and topic number were rarely written by candidates.
- In their writings, several candidates have used vocabulary and slang from the English language, such as vena (esindano), felende (kuume nenge kahewa), cellphone (ongodhi yomekwamo), etc.

The following frequent mistakes are seen:

Wrong correct andi/atu otandi/otatu

ste tse

onsaane omusamane oombaapila oombapila lyoka ndyoka

- Some candidates punctuated their essay title e.g. a full stop at the end.
- Some candidates did not start their essay titles with capital letters.
- Some candidates did not write the date and some wrote it in English.
- Some candidates did not conclude their essays.
- Some candidates started their paragraphs with idioms and proverbs.
- Some candidates used proverbs and idioms concurrently.
- Some candidates changed the proverbs e.g kape na okambwa itaka tondoka nengandangali, enyanyu megumbo mwa tselwa mbishi.

COMMENTS ON INDIVIDUAL QUESTIONS

Narrative

1 Nyola etotwahokololo kombinga yesiku ndyoka lya li lye ku nyanyudha noonkondo posikola yeni.

The majority of candidates responded to this question very well, although few of them concentrated on the activities that occurred away from the school. The candidates were asked to write essays describing the thrilling activities that occurred at their school. Some candidates' essays covered more than one day's worth of events. Some candidates described uninteresting incidents, whereas others lacked a sense of the events' time order.

Oshiholelwa: Omukonakonwa okwa li a tegelelwa a nyole ehokololo tali popi oshiningwanima sha ningilwa mosikola she mu nyanyudha. Na ulike kondandalunde iinima mbyono ya ningwa ye mu nyanyudha.

2 "Ngele owu na oshimpwiyu noshinima nenge nomuntu gwontumba, iilonga yoye nayi shi ulike." Nyola etotwahokololo tali ulike uushili woshitumbula shika.

Very few candidates chose this essay topic and they have answered it fairly. Some candidates understood the topic better while others wrote the opposite of what is expected. Some candidates instead of narrating taking care of something or someone, they narrated about not caring about something or someone. Some candidates answered in the speech form like giving advice. **Oshiholelwa**: *Omukonakonwa okwa li a tegelelwa a hokolole omuntu gwontumba ta sile omuntu gwontumba nenge oshinima shontumba oshimpwiyu / te mu longele uuwanawa nosho tuu. Oshiningwanima nashi kale sha ningwa, ihe inashi kala opo tashi ka ningwa.*

Descriptive

3 Owa adhikilwe koshikungulu oshinene manga wa li kokule negumbo lyaandjeni. Ndjondjomona sho wa mona, wa uva nomakutsi nomaiuvo goye.

This essay topic was not chosen by many candidates and those who have chosen it scored average marks. Additionally, some candidates provided exemplary responses to this essay topic, while others misunderstood it and mistook the word "oshikungulu" for "oshingulu" or "oshiluli." Some candidates failed to define a "storm," instead writing about floods, ordinary rain, or a metaphorical storm. Some candidates omitted the words that describe the

senses. Candidates were asked to utilize sensory-imaging language and to write about a severe storm while they were away from their home rather than in their surroundings.

Oshiholelwa: Omukonakonwa okwa li a tegelelwa a holole nkene a adhika koshikungulu e li kokule negumbo lyaandjawo. Na ndjondjomone shono a mono, a uva nomakutsi, na holole wo omaiuvo ge. Mokundjondjomona, na longithe iityathaneko.

4 Hogolola oshikulya shoka wu hole okulya unene, to ndjondjomona, wa kwatela mo nkene hashi monika, ezimba nomulyo gwasho.

Quite a few candidates selected this essay topic and provided adequate responses. Some candidates mistook the term "hashi monika" for a method or recipe. Very few candidates discussed the significance of the dish (oshikulya) and its usefulness in their essays. Candidates were required to provide a detailed description of their favorite dish, "oshikulya," including its appearance, aroma, and flavor.

Oshiholelwa: Omukonakonwa okwa li a tegelelwa a ndjondjomone oshikulya shoka e hole. Na hokolole nkene a hilwa kezimba lyasho nankene e shi wete momeho tashi mu yeyitha a hale oku shi lola. Na holole wo omulyo gwoshikulya shoka.

Argumentative

5 Oto dhiladhila kutya oshilongwa shini wa tala osho sha simana unene miilongwa mbyoka ho ilongo posikola yeni? Koleka eyamukulo lyoye.

A number of candidates chose this essay question, and many of them answered it well. However, there are few candidates who concentrated more on the subject content than on persuading the reader why the chosen subject is the most important one. Few candidates were indecisive and wrote about more than one subject. A lot of candidates used English terms, e.g., "Agriculture," instead of "Uunamapya nuuniimuna." Candidates who chose language as a subject focused more on the speaking aspects of the language than the subject itself. Candidates were expected to persuade the reader of the importance of that specific subject. For instance, if a candidate chose Biology as the most important subject, the candidate was expected to reason that Biology is important because it teaches him or her how to take care of his/her bodies.

Oshiholelwa: Omukonakonwa na gandje edhina loshilongwa kondandalunde e ta gandja omatompelo ngono taga tompele noku itaalitha omuleshi kombinga yesimano lyoshilongwa shono e wete sha simana miilongwa ye. Omukonakonwa a hogolola po oshilongwa shUunamapya nUuniimuna na ulike esimano lyasho ngaashi okutidha po ondjala moshilongo mokuninga iikulya yawo yene nokuyambula po eliko lyoshilongo.

6 Aavali naya longe ngaa uunona nkene wu na okwiihumbata komapandja gomakwatathano gopaungomba? Gandja omaiuvo goye.

Many candidates selected this essay topic, but few of them fully grasped the question. Most of them misunderstood the question and gave incorrect answers as a result. The vast majority of candidates avoided discussing how parents influence how their children behave on social media websites by focusing solely on what social media websites are and what happens there. Instead of concentrating on the core issue, some candidates wrote about modern devices, such as the use and significance of cellphones. Some candidates debated both viewpoints rather than sticking to one. Some candidates misread the question and concentrated on the parents' online conduct.

Some candidates used the question's opening phrase as their topic sentence. Candidates were asked to provide persuasive arguments for why parents should or should not educate their children appropriate online behavior.

Oshiholelwa: Omukonakonwa na holole nkene aavali ye na okulonga uunona wu ihumbate nawa komapandja gopaungomba, yo yaa shundule oonkalamwenyo dhawo uuna taa tula iinima iiwinayi / ya puka mbyono tayi vulu oku ya yonena oonkalamwenyo dhayo etaya ka kala inaa mona iilonga/ shi mu kanithile iilonga nosho tuu.

POSITIVE SUGGESTIONS TO TEACHERS

- Teachers/invigilators should instruct candidates to always fill in all the required details on the cover page correctly.
- Teachers should encourage candidates to always number their essay topics, underline them and correctly punctuate them.
- Teachers should encourage candidates to always start an essay with a date written in full, a month written in Oshiwambo e.g "Novomba" instead of November.
- Teachers should instruct candidates to always read and understand the essay topics before choosing the essay of their choice.
- Teachers should encourage candidates to choose an essay topic that they are familiar with and have rich vocabulary pertaining the chosen topic.
- Teachers should teach learners different types of proverbs, explain their meanings and how to correctly use them.
- Teachers should discourage candidates from using English terms e.g oshow instead of "omaulikilo", okudevelopa instead of "ehumokomeho", economi instead of "eliko lyoshilongo", oawarda instead of "epapa", Miss Valentines instead of "okakadhonadhingi", okusupporta instead of "okuyambidhidha", osoccer instead of "okatanga kokoompadhi".
- Teachers should discourage learners from using slangs such as "okubumuna" instead of okumbekula, "okubaaza" instead of okuya.
- Teachers should encourage learners to correctly spell and use the words in the correct language such as "ombelela" instead of onyama etc.

GENERAL COMMENTS

- Few candidates understood the question.
- · Some candidates copied the text as it is.
- Some candidates made use of the language incorrectly, because they misinterpreted figurative speeches.
- Some candidates completely failed to comprehend the rubric /instructions of the question.
- Some candidates presented their answers in bullet form (listing) and some used question prompts as sub-headings, instead of them answered in the essay format.
- Some candidates did not make use of textual evidence to support their answers and some did not use the textual evidences correctly.
- Some candidates paraphrased the text instead of addressing the question.
- Some candidates are criticizing the author's language usage instead of focusing on the question.
- · Some candidates are code-switching when answering the question.

COMMENTS ON THE QUESTION

Epulo

Omunyoli okwa holola ngiini uukwatya nomaihumbato gaLucia moshinyolwa shika?

Yelitha eyamukulo lyoye wi ikwatelela kelaka noshikalimo shokaleshwa.

litsa tayi landula otayi ku kwathele mokundjandjukununa nokutula ongushu koshinyolwa:

- Nkene Lucia i ihumbatela Angelina naRobert
- Omaiuvo ge kombinga yuupyakadhi wiikulya ya pewa aalongwa
- Nkene a longitha ondunge opo a lombwele Mr Swanepoel uupyakadhi mboka wa li mosikola.

Aalongwa oya li ya tegelelwa ya yamukule: Taya gandja iitsa, e taye yi yambidhidha nuumbangi tawu zi mokaleshwa, osho wo omatokolo gi ikwatelela kuupenduthimadhiladhilo:

• Nkene Lucia i ihumbatela Angelina naRobert

Mepulo ndika aalongwa oyendji oya yamukula hwepo. Yo yamwe oye wete Lusia i ihumbatela Angelina naRobert nayi sho inaa egulula Angelina mbala naa sho a kala te mu pulapula omapulo gohukula-paka-po. Aalongwa yamwe oya tapa ashike okatendo moka mu na ezimba lyeyamukulo peha lyokugandja eyamukulo meukililo. Aalongwa oya li ye na okugandja uukwatya waLucia ongomunamashendjo, a ninga Angelina omashendjo, "Owa etela ndje omwiha?" nonando Angelina okwa li a geya, ine mu yamukula. Oyendji yomaalongwa oya holola Lucia e na omashendjo taga ningile nayi Angelina.

Aalongwa yamwe oya gandja uukwatya wanathangwa ngaashi omuloli gwiikulya, omutondadhi / omuniki gwiikulya. Oya li ya tegelelwa ya gandje uukwatya ngaashi omuhungimwenyo, oshoka okwa hungu Angelina naRobert ya ngungumane noku ya kwashilipaleka kutya oshinima ote shi fala kelelo lyopombanda. Aluhe oha shi kala oshiwanawa okudhima ongeyo yomuntu gontumba e ku etela uupyakadhi we molwaashoka ohashi keelele uuwinayi mboka tawu vulu okuholoka ngaashi sha hololwa kutya Robert okwa li a thita po e vule Angelina.

Yamwe yomalongwa oyu ulike nkene Lusia ihumbatele nayi Angelina naRobert, ngaashi taya ti Lusia ina egulula po mbala konima sho a kala ta konkolwa.

Ashike aalongwa okwa ya tegelelwa ya holole nkene Lusia i ihumbatele Angelina naRobert nawa neitegelelo nokupulakena komaupyakadhi gawo. Osha hololwa mokaleshwa kutya Lusia sho a hokololelwa kuAngelina uupyakadhi wiikulya noku ulukilwa iikulya mbyoka yi li moshiyaha okwa li e mu pula nawa nokulola wo iikulya mbyoka, opo a kwashilipaleke kutya iikulya iiiwinayi shili ngaashi e shi hololelwa kuAngelina. Oshi li mondjila okupulakena aluhe nokukwashilipaleka ngele wa etelwa ehokololo lyontumba opo u vulu okukandula po uupyakadhi nomukalo omuwanawa.

Omaiuvo gaLusia kombinga yuupyakadhi wiikulya ya pewa aalongwa

Koshitsa shomaiuvo aalongwa inaye shi yamukula nawa oya gandja omaiuvo gawo yene peha lyokugandja omaiuvo gaLusia kombinga yuupyakadhi wiikulya. "Ngaashi onda li ndu uvite nayi aalongwa ya pewa iikulya yookatali". Aalongwa oya li ya tegelelwa ya gandje omaiuvo gaLusia nkene a li u uvitile iikulya. Lusia okwa li a kumwa molwiikulya yooShuunduwa mbyoka ya pewa aalongwa. Okwe shi holola nonkumwe kutya oshinima sha fa mpoka osha ningilwe pethimbo a li moskola, ihe nani natango onkee ngaa tashi tsikile. Oshinima shika otashi kumitha aantu yomwenyo taa longekidhile uunona wayakwawo iikulya yoombwa.

Nkene a longitha ondunge opo a lombwele Mr Swanepoel uupyakadhi mboka wa li mosikola

Oshitsa shika aalongwa oyendji oye shi yamukula hwepo, nonando yamwe yomuyo peha lyokugandja ondunge ya longithwa, oya tapa okatendo moka mu ulikwa ondunge ndjono ya longithwa kuLucia. "Lucia okwa pakele ondjato ye yomambo ta tonyene oshiyaha shiikulya shono e etelwa kuAngelina mopulastika, e te ende u uka kombelewa yomukuluntusikola."

Aalongwa oya li ya tegelelwa ya gandje ondunge kondandalunde ndjoka ya longithwa kuLucia opo a lombwele Swanepoel uupyakadhi mboka wu li mosikola.

Lusia okwa ninga ondunge sho a pula epitikilo opo ya ka popile mombelewa yomukuluntuskola ye e mu ulukile oshiyaha shiikulya yoombwa mbyoka ya li ya longekidhilwa aalongwa. Elalakano okulonga aantu omikalo omiwanawa dhokukandula po omikundu nokuyanda omaipumomumwe.

POSITIVE SUGGESTIONS TO TEACHERS

- Teachers should teach candidates to write comprehensively in an essay form instead of listing (bullet form) or making use of sub-headings.
- Teachers should teach candidates to write brief introductory paragraphs without addressing the question prompts.
- Teachers should teach candidates to state, quote and express their views / opinions.
- Teachers should teach candidates to differentiate between literature terms e.g the language used in poetry differs from that used in prose and drama.
- Teachers are urged to continue teaching grammar.
- Teachers should train candidates to differentiate between expressing views and making judgements appropriately.

Lastly teachers are appreciated for their commitment and dedication in preparing the candidates for the examination. It is the duty / responsibility for Senior Education Officers, HOD and teachers to discuss the examiner's report and ensure that all the suggestion and recommendations are effectively implemented.

GENERAL COMMENTS

- 1 Most centers managed to send the required materials such as USBs, written coursework, Orature Assessment Forms and MS1.
- 2 Almost every center managed to send marked written coursework, even though there are some that did not send some of the candidate's research work.
 - It was observed that a few centers did not mark the written coursework of the candidates.
- 3 Some centers still sent the oral recordings for candidates in CD's instead of the USBs.
- 4 Some centers still sent individual USBs for candidates instead of just creating folders for individual candidates in one USB.
- 5 It was also observed that some centers only sent candidates' first drafts instead their final draft.
- 6 It was further observed that most candidates' work is so dirty, old and untidy.
- 7 It was also observed that most centers did not send scanned research papers for candidates.

STRENGTHS

- 1 Few candidates selected suitable examples of topics that are based on various researchable cultural issues such as: Nkene ohango yiitsali yi li thimba yi na ongodhi momuthigululwakalo gwAandonga.
- 2 Only a few examiners had put in efforts in assisting candidates to come up with more convincing researchable topics. It could be observed that a lot of examiners did not assist the candidates to formulate researchable topics. Furthermore, some candidates had research topic which are a bit too broad, and needed to be narrowed and specific.
- Very few candidates managed to come up supporting evidence which include a list of people who provided information, videos and audio. Some centers did not even provide a single evidence, while some provided evidence which had no relation to the topic under research.
- 4 Few examiners have followed the marking grid and give relevant/appropriate comments to candidates.

AREAS OF WEAKNESS

- 1 Most candidates selected non-researchable topics. This year, most candidates selected researchable topics and only a few that selected topics that are more of recipes and methods of doing things. For examples: Omalovu giilya ohaga hangwa ngiini?
- However, the research topics were not specific and generalization of topics was observed. Topic such as: Esimano lyahegona mohango pamuthigululwakalo gwAawambo is too general, instead the candidate should focus on a specific tribe, E.g. Esimano lyahegona momuthigululwakalo gwAandonga, nenge Ezaleko lyonyoka mezimo lyAatundu, nde itashi kala Ezaleko lyonyoka mOndonga, oshoka ezimo kehe oli na omukalo niidhila yalyo. Examiners should guide candidates on this.
- Most candidates at the same centers had similar topics, and it seems that they received less guidance from the teachers on the selection of topics.

- 4 Most candidates wrote research in descriptive and narrative forms instead of the required format.
- 5 Most candidates did not write/ include all the research components. They missed some components, such as the aim and research questions.
- 6 Aalongwa oyendji natango inaya yoolola pokati kohokwe yoshipalanyolo nelalakano enene lyepekapeko.
- 7 There is no relation between the research interest, aim/ objectives, research questions, findings and the discussion of the research. Most candidates failed to link/connect the findings (shoka sha monika po) to the discussion (endjandjukununo lyashoka sha monika po, nokufatulula uuyelele mboka ya gongela nokugwedha ko omayamukulo gawo gopaumwene. Oyendji oya endulula owala ashihe shoka shi li mwaashoka sha monika po.
- 8 Candidates should make a distinction between some Oshiwambo words such as **ongwaka**, **onkatse**, **kutya mbaka aakulupe yoludhi luni**.
- **9** A few candidates did not understand why they need to conduct a research on various cultural aspects.
- 10 Few examiners did not use the marking grid effectively and comments given were irrelevant, e.g. 'nawa', 'ngaa' or 'Xwepo ngaa'. On top of that, a lot of examiners placed candidates in bend 1, who have not written with excellent focus on the purpose of the research, and questions, handling of data collected and reference made to data collected.
- 11 Administrative work was not done properly. Some centers did not select the samples, they did not indicate the selected samples with asterisk * on the summary forms. A lot of mistakes were made when transferring marks from Orature Summary Form to the MS1.
- **12** Some centers did not submit the printed Orature Summary Forms and MS1 forms.
- 13 Some centers did not type the research papers, and they did not also scan them.

RECOMMENDATIONS

- 1 Teachers should guide the learners on how to formulate research topics. They should also encourage them to maintain the progression of the theme and connect to major components.
- 2 Examiners should encourage candidates to select different research cultural topics.
- 3 Teachers should encourage their learners to always acknowledge their sources of information to avoid plagiarism.
- 4 Candidates should not only do research in books and search information from internet, they must collect data from the communities.
- **5** Examiners should encourage candidates to differentiate between the data collection and references used to data collected.
- **6** Examiners are encouraged to carry out this exercise on time. It was observed a lot of centers only did this activity towards the end of the due date, hence a lot errors were observed.
- 7 Examiners are encouraged to monitor and guide the candidates work throughout the whole process to avoid incomplete and substandard work.

GENERAL COMMENTS

It was the third examination under the revised NSSC Ordinary Level curriculum. Centers collected a number of information on cultural artefacts. It was indeed a great effort by centers for carrying out this exercise. They deserve applause.

- 1 It was observed that most of the centers did not include the recorded voice of the informants, videos, audios and pictures as evidence that learners went on the field work which was important for section A.
- 2 Very clear recordings were sent, and the examiners and candidates could be heard well even though there some noises and disturbances in some of the recordings.
- The range of sample was well chosen, covering the whole spectrum, however the there are some centers that did not include the candidates with the highest and the lowest marks as part of the sample.

QUALITY OF RECORDINGS

In most cases the quality of recordings were of good quality, however noise and some disturbances could be heard in some recordings.

RANGE OF SAMPLES

A good number of centers sent samples along with the whole cohort which represented the ability range quite well. Thank you for that. Some centres only sent the sample and not the whole cohort. In cases where moderators wanted to check on a certain candidate, this was not possible. The guidelines are clear that both the sample and the whole population of candidates must be sent for moderation. A number of centres did not indicate the candidates who were in the sample with an asterisk (*) on the summary forms as required. This made the moderation process cumbersome especially for those centres that did not make a sample but instead sent the whole cohort. Examiners should familiarise themselves with the instructions.

COMMENTS ON SPECIFIC SECTIONS

The oral examination consists of two sections: Section A (Presentation) and Section B (Discussion). **The two should be treated apart**. Most centres conducted this examination as one with the traditional "warm-ups" for candidates who appeared to be nervous. It was good to observe that examiners were generally sympathetic towards the candidates and made good efforts to let them feel at ease. Where warm-ups were needed, these need not be recorded. Unlike the previous year (2021) where examiners kept to the time limit of 15 minutes, this year's oral examinations were very short – at some centres ±6 minutes!

SECTION A

A significant number of candidates were unable to briefly present the main findings of their research. Most were tempted to give detailed reports. A great number of examiners posed questions as candidates mostly appeared to be under the impression that they will be expected to respond to the examiner's questions.

Aakonakoni yamwe oya pula aakonakonwa omapulo ga eeno nenge aawe, yo yamwe otaya lombwele alongwa ya ete po iipopiwa yawo peha lyiipekwapekwa yawo. Moshitopolwa shika aalongwa kaye na okupulwa omapulo, naya ethiwe ya ngonge nenge ye ete po paufupi iipekwapekwa yawo, moka taya kwatele mo nomathano gayo.

SECTION B

A great number of candidates were able to respond to the questions asked by the examiners but some examiners asked questions which were not relevant and part of the research of candidates.

Moshitopolwa shika omukonakoni okwa pumbwa okuya moonkundathana nomukonakonwa dhi na sha noshipekwapekwa shomulongwa. Omukonakoni na pule omapulo ngoka taga kuku nenge taga eta omukonakonwa a ye muule woshipekwapekwa she.

THE QUALITY OF THE PRESENTATION

Despite the fact that most candidates are generally fluent native speakers, it transpired that a great number of them needed their presentation skills to be polished. Some candidates presented so well with high level of fluency and accuracy in the language, however there are a few that are struggling to express their views.

EXAMINING TECHNIQUES

The atmosphere was generally good and most candidates were calm and composed. Centres are applauded for this! Some interesting probing questions were asked: "If you are to repeat your research project, what will you do differently? How did your research purpose and questions help you to collect the information that you wanted?" Most centres could not take the candidates beyond what their informants told them. Thus, candidates were in most cases not probed to evaluate their findings or to consider other alternative opinions. It appeared that examiners did not read the research reports thoroughly and as a result were not well-prepared to pose good questions.

INTERPRETATION OF THE ASSESSMENT CRITERIA

Examiners appeared to misinterpret or not use the marking grid at all. They placed candidates in higher bands which were not corresponding with their presentations. It is important for examiners to familiarise themselves with the descriptions in the marking grid. The assessment was lenient towards the candidates placed in mark band 1. Note that only candidates who write with excellent focus on the purpose of the research questions, accurate handling of data collected, and the reference made to data collected should be placed in band 1 of the assessment grid

POSITIVE COMMENTS

- 1 Most examiners adhered to the presentation time and allowed a room for discussion.
- 2 Compared to last year, this year most examiners assessed the candidates based on the assessment objectives and give marks according to the marking grid in the syllabus.
- 3 Some examiners allowed candidates opportunities to elaborate and justify their contents in more details.

NEGATIVE COMMENTS

- 1 Some examiners did not ask challenging questions to candidates that would enable them to elaborate their views in depth.
- 2 Some examiners interrupted the candidates during their presentation.
- 3 Time was poorly managed; some interviews were too short and some of them were too long.
- **4** Some examiners asked personal and social issues such as COVID-19.

RECOMMENDATIONS

- 1 Examines should read the syllabus thoroughly and assess the candidates accordingly
- 2 Internal moderation should be done at the centre to avoid shortcomings.
- 3 Audios which form part of the evidence should not replace the interviews.
- **4** Examiners should differentiate between warm up and presentation session.
- 5 Centers should not send individual USBs for candidates.
- 6 Information and data collected should be compiled in one folder as references.

FIRST LANGUAGE OTJIHERERO

6101 Paper 1

1. GENERAL COMMENTS

Performance: This was the third examination under the revised NSSCO curriculum. This year's cohort performed slightly better than last year's cohort. This may be attributed to the fact that the passages were within the candidates' experiences compared to last year.

Duration of examination: Most candidates appeared not to have run out of time.

As with last year, the following general observations are given to guide centres and schools.

General reading and writing skills: Again, the general reading and writing skills of candidates have not improved yet. An unacceptable number of candidates hardly read beyond Assessment Objective R1 (understand and collate explicit information and meanings). As for writing, it should be emphasised <u>again</u> that at this level of schooling one would expect more complex sentences, the use of advanced punctuation marks, connectives and transitional words. These were mainly absent – only simple sentences, a comma and a full stop were found. Kùtja ovahongwa mbe ri mondondo oitja-11 ve tjangurura ehungi ndi va rese okuzira omapuriro (nu meraka ravo!) otjiraisiro tjokutja ondengu yomahongero nomerihongero wOtjiherero i ri korura rwondjuwo – kehi, kehi tjinene. As observed last year, it appears as if learners are hardly exposed to these type of exercises during the two-year course. They only encounter these in examinations not in the classroom during normal teaching

2. COMMENTS ON INDIVIDUAL QUESTIONS

SECTION A

Question 1: Reading Comprehension

The passage was about a young man, Kamatyona, who lives in the remote rural village of Okathitu under harsh and challenging conditions as a modern day serf under a feudal lord by the name Boss Tatekulu Nengushe. On that fateful day when Boss Tatekulu Nengushe's fields were invaded by a swarm of locusts. Kamatyona took the decision to leave Okathitu for the city in search of wealth that will take his family out of poverty. Boss Tatekulu Nengushe was astonished! He couldn't understand Kamatyona's stubbornness (his resolve).

- (a) A significant number of candidates answered this question well and gained the maximum mark of two. Epuriro aari vanga okutjiwa ovina meraka raihe ya Kamatyona mbye mu urisire ngwi Kamatyona. A number of candidates copied: "Ouye mbwi owozondera nde tenga okupenduka" and lost both marks. Omaziriro omasemba owo nga ngaaye raisa "okuhinakurunduruka" ku kwa ri meraka raihe nu "ndaari ha pokere" nao amari sasanekwa "nokariwo kosikore".
- (b) This one proved to be an easy question. Almost all candidates answered this question correctly and got one mark. Epuriro ra pura kutja Kamatyona ee ripura na tjike. Eziriro: Otjihuro poo u rota otjihuro otjinene. Nu ngunda ape ri nao pa ri novatiti mba pandjara ongombe ndji mokutjangurura kutja "posiya eye ka isa ko ombango ye koturoto twe".
- (c) This question proved to be relatively easy and a good number of candidates scored the one mark which was allocated to it. Epuriro aari roro ovarorwa ohunga nongendo ihe ya Kamatyona ndja ri na yo nozombahu nda wirire motjikunino tjomuhona Tatekulu Nengushe. Ovengi va zira kutja "ovo okuveisa ozomiriva ndu ve rya" nave munu ongombe imwe ndji.
- (d) It was an easy question and many candidates answered it correctly scoring the one mark. Oro aari pura kutja ongwaye Okathitu tjaake raisiwa otjoresevate ndja kuvakana. Ovengi va zira kutja "tja nyonwa i yourumbu" nave munu ongombe ndji. Ouhumandu ovarorwa tjiva aave tjangurura kutja nani ve kerihake meziriro nave pandjara ndji ongombe ndji.

- (e) This one proved to be a difficult question. The majority of candidates lost both marks. Otja kepuriro ndi Kamatyona wa ri nomuano mbwee rimunu tji ma zuu ovakwao aruhe tji ve kara pokutja "ami ... ami ..." mbi ungura okorive. Tjinga mba ovarorwa nao ava kakatera kokutjangurura nokuhina okukondja okuzira ndi epuriro otjaave pandjara ozongombe nda pouvari wazo. Aape undjirwa kutja ovarorwa ve mune kutja ihi aatji pendura "eruru/eraru/oukoze" poo "okuhinohange" mena rokutja ovakwao mbu va ri pamwe mOkathitu va kahara ehupo "ewa".
- (f) This question appeared to be partly accessible to the majority of candidates. Epuriro ndi aari roro ovarorwa kutja ongwaye Kamatyona tjaa ha vanga okukupa Nangula pendje na ingwi okutja eye ngunda wa ri omutiti. Otjingi tjovarorwa va zuvire kutja "pendje notjiwondo" nu otjaave ha eta otjiwondo tje. Otjingi tjavo va zira osemba kutja "ya ri mena rokutja Nangula ka hitire osikore" nungwari ovo aave pandjara okumuna kutja "okutja ovo nao kamaave yenene okuvaterasana". Ovengi aave pandjara ongombe ndji mokutjangurura kutja "ozongombe mbari zerambu za vaterasanene pi".
- (g) This question proved to be the most difficult question of the reading comprehension questions. Very few candidates understood the question, and in particular the word "epondo" (sluggishness). Epondo eseno/otjirweyo. Aape vangwa okutjiukwa kutja ongwaye Kamatyona tja kaharera ko epondo indu tjaa i kehi romakunino romuhona. Eziriro ra ri pokutja eye wa hara ongurameno "kombund' okuhara okukumwa i yomuhona Nengushe notjihauto".
- (h) This question was not well answered. Very few candidates scored the maximum marks here. Epuriro ndi ra ri ohunga nongaro yOmuhona Tatekulu Nengushe otja tji mai raisiwa mokarukondwa nga oketjavari kousenina. Pendje na ingwi okutjangurura otjingi tjovarorwa pu va tura, ovo kaave yeta embo ndi mari raisa ndji ongaro tjimuna: "omutatumise poo omunenune poo omuripurire waku ye omuini". Popengi ovo aave kondjo okuhandjaura mbi ovitjitwa vye, tj. "aa ungurisa ovandu tjinene nokuhina okuvesuta okuvepa ozomiriva uriri opuwo".
- (i) A number of candidates answered this question well and obtained the one mark. However, there was a number of candidates who interpreted the expression "pillar of salt" as meaning dumbfounded (okurira otjikume, omboro, okuhina kunyamukura/kuhungira) and they were not rewarded. Eziriro ndaari undjirwa ko aari sokutja "okuhina kunyinganyinga".
- (j) This question proved to be a difficult question for most candidates. Very few candidates obtained two marks (the maximum marks) for this question. Epuriro ndi aari roro ovarorwa okutamuna ovinenge vivari ohunga novina mbyaavi penduka mominyo vyomitanda mbi mbya ri mombaki yotjihauto tjomuhona. Ya ri ouzeu kovarorwa okumuna kutja omitanda mbyo mape ya kutja rutenga "vye tji uruma/vya handuka" nu kuzambo arire tji vya utu "okurikenda/okutondjenda/okutotjari". Aape undjirwa kovarorwa okuisirako eziriro ravo komuhewo mbwi: "Ovinyo vyomitanda avihe mombaki vya mwahuruka". Ouhumandu imba ovarorwa aave kotora mbwi omuhewo mbwo omuvihu nao nu tjinga ovo nao ave hi nokuzira epuriro otjaave pandjarerwa uriri.

Question 2

This question has proven to be relatively accessible to the majority of candidates over the three years that the revised curriculum has been running. Many candidates scored on average between 7 to 9 marks for parts (a) and (b) added together.

- (a) **Notes:** It was expected of candidates to extract factors from the passage which push young people from the rural areas as well as those factors which pull young people to the cities. Most candidates extracted a number of points on either side (push and pull) and presented them in note form. However, it appears that to some candidates the sentence "you don't need to use your own words" means they can extract anything from the passage even though that may be meaningless. Ovarorwa otjaave tjanga ovina mbi hi nokuheya otjina nangarire tjimuna:
 - Kamatyona ... Kamatyona!
 - Penduka
 - Ombete
 - Ouye mbwi owozondera

It is emphasised again as with the previous year that:

- Points should be concise (epu rimwe moruteto) and meaningful (ngari hungire, "henisire" ariyerike nao kari nokuhungira).
- Points should support the idea in question, tj. "ovina mbi hinga omitanda okuzamo motukondwa twokozombanda" mombapira ndji. Omurorwa tja tja "Kamatyona wa nonota nokunyuta pomurungu" nao kape nokuzeuparisa epu ndi ri mepuriro ndi rovina mbi hingira omitanda kovihuro poo mbi vi nanena ngo.

(b) Summary: Again, candidates' poor writing skills were exposed here. A huge number of candidates could not progress beyond Band 4. Candidates lacked a clear focus on the passage and were unable to use compound and complex sentences, conjunctions and transitional words (connectives). Ovarorwa ve sokurongerisiwa kutja ve ungurise omahondjambo nomahondjauripura momihewo omituwakumwe nomihandjauke ave ha yandere pomirikehewo pondondo ndji. The summaries, in most cases, did not flow and were disjointed or worse were verbatim copies of the passages even the parts that were not relevant to the idea in question.

Section B

Question 3: Directed Writing

This question proved to be accessible to most candidates. Candidates were asked to write a letter to a friend telling him or her about what they learned on parenting at a family gathering. The task was crystal clear to the candidates. However, candidates found it extremely difficult to develop ideas from the passage into their own. As a result, the average candidate hardly progressed beyond Band 4 for both reading and writing. Tjimuna ombura ndja zu ko, ovengi aave tjangurura ndi ehungi ohamuzemba uriri nu ave kasana aayo kavahongwa mba kara ozombura omurongo na imwe (nokombanda yanao) mosikore.

Tjotjiri ya ri ongahukiro kutja ondengu yoviungura vyotjingi tjozosikore nozosenda zetu i ri kehi tjinene. It is advised that candidates be exposed to various texts and be given enough exercises in directed writing.

3. POSITIVE SUGGESTIONS TO TEACHERS

Otja tji pe kara nambano matu tji zu ko komambo nga wovandu avehe, tu tji riyambere po. Omarorero wokarikurema ombe maye raisa ozosenda ndu maze ungura oungundi nawa.

Ozongondjero zozosenda tjiva okurongerisa ovanatje maze munikwa nu ozosenda ndo otji maze tonenwa omake. Nungwari pe nozosenda tjiva ndu maze munika ongahukiro kutja imbamba kape notjina tji tji kaenda. Kave hongwa! Nanga tu tjitire wina atu katara kutja va tjanga tjike, matu kerihaka movihimise. Arikanee uri ... ngatu honge ovanatje mba, ovetu oveni!

Ngunda ape hi ya pwa, omambo nga wombura ndja zu ko maye kotoka rukwao:

- **Eroramazuviro wokuresa:** Vakwetu, ovarorwa mbe ri mondondo oitja-11 nu meraka ndi ve hungira ngunda VE TJANGURURA ovina osemba okuzira omapuriro! Kwa za ngave hongwe okuyaha mondota nu ngamba kave ya hongwa. Mitiri, ovarorwa ngave pewe oviungura mbi aruhe nu mba tjangurura ave pewa ozongombe kutja ovo ve rihonge okuzira omapuriro. Ave tjangurura, tj. "Otjihuro eye tje tjiwa moturoto twe. > Kamatyona ee ripura notjihuro." Okutjanga momuano womatjangero omahahungame kaku iwe.
- **Ounouta:** Me yarukire po rukwao: ngake rire kemwe moruteto orusupi nu ngake kare nomaheero (ngake hungire). Nu kaku nana ngamwa otjina, ovyo mbi mbya hungama epu (tj. ovina mbi hingira omitanda kovihuro). Hongee arikanee nu kakuhungira uriri ngave tjite.
- Omboronganisiro: Imba ngunda ngamba omutund' omaonya uriri. Nangarire kutja ouzeu pona mba wa munikwa ombura ndjiina (2020) nau raisiwa morapota, au yarurwa po rukwao morapota yombura ndji 2021 ngamba kape na tji tja tjitwa. Kave hongerwe! Andakuzu va hongwa atja ve hezaheza momahondjambo nomahondjauripura kutja ndi rumwe kave nokutwapo nawa. Nduu! Popengi aave yaruka mokutjangurura uriri. Miţiri tje ve pe otjiungura hi metuwo romahongero, ma yenene okuvepura kutja: "Nanee omikoka kehi yomambo wenu oveni ngu mwa ungurisa, omahondjambo nomahondjauripura. Ye pi? Hapo tjii omihewo vyenu omikutwakumwe nomihandjaukahewo hi? Tjaa me munu mo omirikehewo uriri. Ongwaye? Tunee." Ovina mbi vya raisiwa nu mavi kara amavi raisiwa ngunda mbi oviungura avi hi nokusoroka.
- Omatjangero omahungame: Owo ngunda okuiya monyama, otjitovero ngamba. Nai popengi va ri amave varama popezu tjinene na indi ehungi, okutja nao va ri amave tjangurura ndi ehungi. Vemwe va ri amave yepe tjinene na indi ehungi nu otjaave riutire ovina mbi hi norupe na rumwe na indi ehungi. Ovito pouvari wavyo mbi oposyo, ozondataiziro ndu maze hepa okutunwa. Ovo ve sokupunga omerizemburuka okuza mehungi tjazumba arire ngu va parangisa momuano wokumema "developing ideas from the passage and expand them creatively" as their own.

NB. Me yarukire po ngunda: Zomiţiri ozosuverwa, ovanatje ngunda katu hongo tjiri! Ngatu tji riyaruka oveni. Tu ungura tjike? Hapo momambo nga omatjangerwa wovahongwa mu nouhatoi kutja tjiri tu honga nai? Vakwetu ngatu ungure!

GENERAL COMMENTS

The overall performance of the candidates was satisfactory. A large number of candidates scored marks ranging between average to above average.

COMMENTS ON INDIVIDUAL QUESTIONS

Narrative Essay/ Oserekarere

- 1 This topic was attempted by the majority of the candidates and most of the candidates produced good essays. Most candidates scored average to above average marks.
 - Omurorwa aa sokuserekarera ohunga neyuva rorive eye nda ri nondjoroka yapeke posikore ye. Ovarorwa ovengi va zuva nawa epu ndi. Nungwari popengi ondjoroka kaai horoka nawa movitjangwa vyovarorwa nu ihi tja tjita kutja ovarorwa ave ha kara nomaunguriro omawa.
- 2 This topic was attempted by very few candidates who in most cases did not produce good essays, the candidates did not understand the topic and this caused them marks.
 - Omurorwa aa sokuserekarera ehungi ngamwa nungwari komaandero ndi mari zeuparisa omaheya ngu maye tja "Tje ri kutja ove u na kwonatja notjina poo nomundu rive, u sokutjita kutja eraka roye ri zuvakwe". Ovarorwa ovengi mu imba mba tjanga epu ndi kaave serekarere nungwari aave tjanga momuano wokupatanisa, monao ovarorwa ovengi otji va pandjara ozongombe ozengi tjinene.

Descriptive Essay/ ohandjaure

- 3 This topic was attempted by a few candidates who did not produce good essays. The candidates had difficulties in understanding the word "Otjisukusuku" and as such interpreted the word as big animal instead.
 - Ovarorwa ovengi kava ri nondjiviro yembo ndi "Otjisukusuku", moruveze rwokutjanga ohunga nombepo, ovarorwa aave handjaura otjipuka otjinene otjinamasa nu tji tje kura. Monao, kutja aa mu munika omahandjauriro, ovarorwa kave mwine ozongombe zokombanda tjinga ovo ava ri amave handjaura ovina vyarwe mbi ha purirwe.
- This topic was attempted by many candidates and most of them did not produce good essays. Instead of describing their favourite dish the candidates were narrating about what they ate at home on a particular day or what they ate a function.
 - Mepu ndi omurorwa aa sokuhandjaura eriro re eye nda suvera tjinene. Kutja, ri munika vi, ri nuka vi nu ri tjata vi. Nungwari otjingi tjovarorwa aave serekarere ohunga neyuva ndi va rya eriro rorive ponganda poo potjitjitwa tjorive pu va ri. Omahandjauriro yari omangundi tjinene.

Argumentative Essay / Ombatanise

- 5 This topic was attempted by very few candidates who did not produce good essays.
 - Omurorwa aa sokuraisa otjirihongwa eye tje muna kutja ootjinandengundengu mokati kovirihongwa mbye rihonga posikore ye nokuzeuparisa kutja ongwaye tje muna nao. Ovarorwa kaave yandja omapu omakahu kutja ve mune ozongombe monao otji va mwine ozongombe zokehi.
- This topic was attempted by very few candidates and most of the candidates who attempted this topic did not produce good essays as they did not have strong points to support their views and as such scored low marks.
 - Mepu ndi omurorwa aa sokutoora omuhunga umwe indi kutja ma munu kutja ovanene ve sokuhonga ovanatje vavo ohunga omeritjindiro motungovi poo ma munu kutja kahepero, otjina otjinene omurorwa tjaa sokutjita okuzeuparisa oumune we. Nungwari ovarorwa katiti va ri nouzeu okuyandja omapu omazukwa ihi tja tjitire kutja ave ha munu ozongombe zokombanda.

POSITIVE SUGGESTIONS TO TEACHERS

- Ngatu rakize ovahongwa vetu okuhina okuungurisa omaraka omahazendu nge ha sokuza movinyo vyovanatje wosikore.
- Ozomiţiri ze sokuhonga ovanatje ounahepero wokutjanga motukondwa pendje nokutjanga ezeva rimwe enene.

KUTJA TU PWISE NAWA NGATU YANDJE OMBANGO KU IMBI: ...

- 1.1 Ngatu honge ovarorwa okuhina okutjanga ovitjangwa ovire pu pe he ri ohepero.
- 1.2 Ovahongwa ngave hongwe omihoko vyozombwanekero (Oserekarere, Ohandjaure nombatanise).
 - Imba pe undjirwa komurorwa okuhandjaura mbi ma zuu, nuka, munu, roro nokutuna ko.
 - Okutja ngatu pamise mbyo mokuhonga kwetu.
- 1.2.1 Ngatu yandje ombango onyingi wina kombwanekero ombatanise. Omuhongwa u sokutoorora omuhunga umwe nu a nunusa omuhunga mbwa toorora nomapu omazuvakwa nokuhina okuriyarukira.
- 1.3 Ngatu yandje ombango korutumbo rwomambo.
- 1.4 Ngatu honge ovarorwa kutja tji mave tjanga ngave toorore epu rimwe uriri.
- 1.5 Ngatu honge ovarorwa okutjanga ozombwanekero moutukondwa. Okarukondwa akehe ke sokukara nondunge ombe poo ondjivisiro yako okeni.
- 1.6 Ovarorwa ngave hongwe okutjanga omihewo omisupi mbi he ri omire tjinene.
- 1.7 Ngatu honge ovahongwa okuhanena omambo mozondundo tjimuna
 - Rangavara → ra-nga-va-ra
- 1.7.1 Arikana zomiţiri ngatu honge ovahongwa vetu okuungurisa omiano vyaTjipangandjara/ omiano vyohungiriro mbya pwire po.
 - Wina ngave rakiziwe okuhina okuungurisa omaraka warwe movitjangwa vyavo nu tjinene ngave ungurise omana wovirongo inga wOtjiherero tji ye ri po.

OKUHEPA ME MU ZERIRE PO OUNINGANDU NOMAUNGURIRO OMAWA.

GENERAL COMMENTS

Otjingi tjovahongwa kaave raisa oviune kaani mbyaavi undjirwa ku vo okusokutaterako indu ovo tji mave sokukumuka poo okuuta netjangwa ravo. Okutja otjaatji pe ovahongwa ovengi ouzeu wokuhandjaura nokuzeuparisa oviune mbya nanwa mehungi.

Ovarorwa kaave tjiwa okutja ngave zire vi, aave tjangurura uriri.

Ovarorwa aave handjaura omapu ondorondomba ama sokuzira otja mongongorasaneno otja komapu nge ri mehungi.

Ovahongwa aave sokuraisa, okuzeuparisa nokuhandjaura oviune kaani ku mave sokutatera.

Kape nokumunika omarundurukiro momutjangahingo,ozondataiziro amave tjangurura, ondjangerosemba,omatjangero omakahu ngundee kape ya tunwa.

Ovahongwa ngundee kava ri amave tjanga eziriro ravo moutukondwa otja tji pa sere, ngundee aave pambata poo aave ya raara mokuzikamisa omapu inga ozongunde otja omahongorere indu tji mave wisire ondanga mezuko poo okuuta nokutjanga etjangwa ravo.

COMMENTS ON INDIVIDUAL QUESTIONS

Ovarorwa mave sokuhita meziriro oukoto na nge ri poruhaera:

Okuzikamisa oviune ovihongorerepo ku maku rondere ehungi.

Ovahongwa aave sokuraisa kutja omurumendu ngwi omuhona wovaporise wa ri omundu woumapindi ngandu omurungu tji wa seraere. Omarakiza eye nga yandja kovarumendu indu tja tja me ve patere mondeko mombapaiziro yeho. "Omanyando woutihu wozondjima mave yahwa"

Ovahongwa mave sokuraisa ongaro yombangu indu tji ma raisa okuhina ohange nongaro ndji yokuwondjorora omambo nge mu handjisa.

Ovahongwa wina va ri amave sokuraisa ondanaukiro nongaro ye, omutjange tji ma tja wa runduruka tjimanga okuza komundu wombango ongukutu momerizemburuka nge ha ivaiva okurira omurihonge wombazu ndja raisiwa i yomutjange otjombazu yozombuku.

Ovahongwa aave undjirwa oku nana ovihorera okuza meresewa ndi va zu nokuresa,omave tara koviungura mbya ungurwa motjirongo ihi okuza pomaturiro wa Okonkwo mbya u ngurwa i Obierika notjimbumba tjovarumendu imba vetano mba vasewa i yomunane wovaporise novemukongorere tji va vasa pomaturiro wa Okonkwo ngandu poruveze indwi Okonkwo pe rikutira komuti.

Wina omuhongwa aa undjirwa okuhana oviungura (ongurameno) otja movimbumba pouvari wavyo tjimuna:

Obierika notjimbumba tje "mave ningire ombatero kovandu wozonganda, okuvevatera okuturura orurova (orutu) rwa Okonkwo nokurupaka, mena rokutja omundu wombazu indji tje rizepa kaku tunu ngamwa omuhoko we. Punao omuhoko u yandja otjisuta kovandu imba mbe ve vatere okupaka.

Omunane wovaporise notjimbumba tje kave yenene okutuna korurova rwa Okonkwo, mena rokutja ovaporise i ya ve undjire ko omuhoko okurira ovaharupu okutuna korurova rwa Okonkwo meho rouhonapare woporise, tje he ri nao ovaporise kave na okuungura ombakero.

Ovahongwa va ri amave undjirwa ko okuraisa omuhunga womerizuvisiro tji pe ya komapangununino omanahengu ama rondere ku imbi:

Omuhongwa u sokurizuvisa kutja omuhona wovaporise novaporise va ri amave ritjindi ouvara nokurimuna ounandengu kombanda yovazorondu. Omuhongwa wa ri ama undjirwa okununisa oumune we mbwi novihorera okuza mehungi mbi mavi raisa ombangu nouvara mbwi.

Ondira ndja ri novazorondu omuhongwa wa ri ama undjirwa okuraisa ondira youvara wondjembo nu mena rondira ndji ave utu okononota uriri otjomauano wokuraisa onyengo.

Omuhongwa u sokuraisa ondengu ovarumendu mba Obierika novakwao ngandu tji mave munu ondiro yepanga rao otjotjina otjiyandje "tjohoni".

Otjiyete tjovipiramena ngunda aya ri otjina tjakauriri komundu ngu he ri wotjiwana ho tjimuna omuhona wovaporise.

Ombangu youmuhoko omurorwa wa ri ama sokuraisa omuano omuhona mbwa ri ama munu ombazu yombangu mbe muna kutja ve hungira oviporoporo.

Omuhongwa wa ri ama sokunana omburuma ndja ri novarumendu mba ri pu na Obrieka tji va kamburirwe i yohoni ave "kukuta owoturova"

Omurorwa wa ri ama sokumuna nokunana onyaho momuhona wovaporise otja ndja etisa ondiro ya Okontwo.

- Ovarorwa va kaiya okuraisa omerimwino wovanyande otja kepuriro,va ri amave yandja ongaro yomunane woporise ngunda ave sokuyandja omahandjauriro womerimwino wovarumendu mba ri pu na Obrieka.
- Ovahongwa ovengi mave ungurisa omambo womaraka yarwe tjimuna 'seretena'.
- Ovarorwa kaave zuu epuriro "Ovi omutjange tji ma tatere tjinene kombangu ndji ri po mombazu ...".
- Ondimwa yepuriro ndi ongaro pokati kovanyande mokarukondwa nga mai hongorerwa po i yomeritongamasiro womihoko.
- Otjingi tjovarorwa tjaave ha yenene okuyeta kaave ziri nawa omahandjauriro womaziriro aaye ya oungundi.
- · Ovarorwa ovengi aave yenene okuzira otjinenge tjimwe amave undjirwa okuzira ovinenge avihe.
- Ovarorwa kaave zeuparisa nokuhandjaura aave tjangurura ongarate uriri.
- Ovahongwa aave rizuvisa etjangwa mombazu yavo nungwari kaave tara kondimwa poo ombuze ndji ri mehungi.

POSITIVE SUGGESTIONS TO TEACHERS

Ozomiţiri maze undjirwa ko okurongerisa ovahongwa movinenge mbi mavi kongorere mba indu tji mave ziri ombapira oitjatatu.

Okuraisa

Okuzeuparisa

Okuhandjaura

Mave rongerisa ovanatje amave tara kozondando nde ri kehi mba:

- Okunyamukurira komatjangwa amave tara kondando, omaheero nge ri poruhaera na wina omaheero omakoto nge ri momurya womatjangwa.
- Hungirira ko nohengu nungwari noukeke amave yandja ondjivisiro ndji ve rizuvisa.

Nu wina tji mave rongerisa ovahongwa:

- Ozomitiri ngaze rese nokurizuvisa nawa ehungi rutenga amaaze kahandjaura orapota kovarorwa.
- Zomiţiri kape nokumunika omarundurukiro momahongero wokuresa etjangwa nohengu, ozomiţiri ngaze rongerise ovarorwa kutja ve rese nohengu.
- Ozomiţiri ngaze pamise okuhonga omutjangahingo, ondjangero osemba, oviraise vyokuresa nu tjinene oviraise oviyarurepo "".
- Ozomiţiri ngaze rongerise okuyenenisa otjivarero tjomambo tji tja ningirwa.(okutwako nokuisako 250-300)

Ozomburo ozorongerise zovahongwa nozomitiri

Ozomiţiri ngaze yandje ombango kovihorera mbi ri momambo nga:

- Omukambo mOtjiherero (Solid Fondation)
- Specimen materials
- Support materials

Matu mu tjere okunene okuhepa koviungura vyenu ovisopoke noviwa mbi mu kondja na vyo outuku nomutenya, nandarire kutja ooimba na mbena matu hepa okupamisa omaunguriro kutja tu pwise oruyaveze rwOvahongwa.

1. GENERAL COMMENTS

It was the third examination under the revised NSSC Ordinary Level curriculum. As with last year centres collected a number of information on a variety of cultural artefacts. The efforts that centres put in deserves applause! As with the previous year, the inclusion of recorded voices of informants, videos and or pictures, etc. as evidence that the candidates went on fieldwork remains minimal. This year saw an increase in the number of candidates who included photos/pictures that do not speak to the research report. This trend should be stopped. Most centres sent in typed (word processed) reports, only a few centres sent handwritten reports this year. Centres are applauded for this effort.

Although one would expect the quality of the reports (essays) to improve this year given the fact that teachers have gained experience and the significant decline in the prevalence of COVID-19 cases, the quality of the reports were poor on the contrary. It was evident that candidates were not properly prepared and guided to formulate the purpose and objectives of their projects. As with the previous year, "it was crystal clear that candidates were ill-prepared for the project. Worse still, many teachers appeared to have no clue about the project and what was expected of them!" Some would write comments like 'ondando ongahu' ngunda ndji ondando ai he ri ongahu kaparukaze, ngunda ai sokurira imwe uriri ombaturuke mwa kutwa omapuriro ondundu mu yo!

Candidates should be taught step-by-step to formulate: (i) research topics (ii) guiding questions (iii) and to come up with tentative sources of information. Tji wa **HONGO** ovahongwa okuya nepu rongondononeno – ndi mari yenene okukondononwa – ngave kakondje okuya nepu. Omundu ka kondonona ovina mbi ma tjiwa, u kondonona ovina mbye hi nokutjiwa! Vakwetu omurorwa ngu ri mondondo oitja-11 moruveze rwokukakondonona kutja omaze wozongombe ye ungurwa vi naa kakakondonona kutja "omaze wozongombe maye yenene vi okuungurwa momuano wokutja ye pitisiwe komahi warwe". Honga ovanatje ohunga nepu, o tja kapahee epu!

OTJIKENDISE kutja otjivarero tjovarorwa mbe ha tjitire ongondononeno ndji tja yerurukire tjinene nangarire kutja etjise ra yaruka ombunda. Ozosenda ngaze kare amaze tjiwa kutja ovarorwa mbo va kuramene okumuna "oviungura ovihinga" (I) otjeziriro komarorero wOtjiherero nu oopu imba mba pewa ouriri (zero) mu imwe yozombapira nda, kutja oyo ndji oitja-4 ndji poo oyo ndji oitja-5.

1. Sampling

As with the previous year, most centres did not indicate the candidates who were in the sample with an asterisk (*) as required. This made the moderation process cumbersome. Examiners should familiarise themselves with the instructions. When selecting candidates for the sample centres should consider variations in the cultural aspects which were researched.

2. Interpretation of the Assessment Criteria

The tendency of awarding higher marks for non-deserving candidates was observed at most centres.

Otja tji pa raisiwa ombura ndja zu ko, "omuano mbwi wokuyandja ozongombe zokombanda koviungura mbi hi nondengu kau na ku mautu twara". Owo u wisa ondengu yomahongero nomerihongero wOtjiherero otjeraka kehi uriri. Nao wina okuyandja ozongombe ozengi koviungura mbi hi nondengu ku horora ondjiviro yaingwi omukaendise womarorero nokutja tjii hapo eye u ungura pu pe ta pi omuini.

A number of examiners did not write in the appropriate box to explain why a particular mark was awarded. Those who did copied the descriptors from the bands without relating them to the candidates' work. "Wa tatere nawa kondando ... U ri momuhunga ..." oovina mbya ri mbo. Tja tjiti vi? Ovikwaye mbya tjiti mbi mavi raisa nao?

NB: Arikanee Miţirii pitee movina mbi vyokutirira ozongombe moviungura mbi hi nondengu. Kape vatere kaparukaze!!! Ozo ze raisa nga omaunguriro omangundi wa Miţiri uriri.

Omambo nga, nga ri morapota yombura ndja zu ko, maye yarurwa po rukwao mba:

Otjikando tjarwe ondando ombaranga tji i ri nai tjiwa kutja i ri posyo:

- Okukatjiwa ovingi ohunga ... okukerihonga ovingi... komaandero wo ...
- Okukatjiwa kutja ... otjikwaye, tji tjitwa ku ye, i une, oune, rune, pi, oritjangapi (tj. ongombe i hita oritjangapi?) ...
- Omapuriro nge ri mondando ombaranga tje ri onga rire omapuriro omakondononwa ... indji oondataiziro onenenene ndjaai tjitwa
- Omahondjambo nga nu na inga wina ... nokuka- ... tji vi ri mondando yoye ombaranga tjevera kutja mu novina mbya zundaka ... mai umbire mozondovi ozengi, omapuriro omengi mumwe, mondando ndji kamu nokuheperwa ondundu yovina nao mai zundaka uriri.

ARIKANA MIŢIRI KOMUKARERE WOYE: Omapuriro omakondononwa (omapuriro ngu maye hingi ndji ongondononeno) kange ri omapuriro ngwi omukondonone ngu ma kapura kozomburo ze! Tja tjiti nao, okutja eye kamaa kakara nomapangununino omawa orondu eye nao okutja kamaa wongo ondjivisiro onyingi. Omapuriro ngo owe omuini otjomukondonone, ma pangunununine ko ondjivisiro. Kozomburo nga pure kutja: "Inyangu, ndji serekarera mbi mo tjiwa ohunga no..."

Only candidates who can evaluate data from various sources (often conflicting sources) and who can develop personal responses may be placed in higher bands. A significant number of candidates were not able to evaluate the information they collected and reproduced it as their evaluation or narrated long stories. These candidates can therefore not be placed in Band 1 or 2.

Miţiri, arikanee pendukiree otjiungura tjenu orondu pa ri amape munika ongahukiro kutja ngunda kamu ya rukuturira otjiungura otjiungura otjinahepero hi. VANDU VOYETU RESEE OZONDJIVISIRO NDU MU PEWA, ISEE OKUKARA POKUPAHA OZOWORKSHOP.

3. Other Relevant Comments

Again, it could be observed from the interviews that candidates had with community members, and which were submitted as evidence, that the project was welcomed with profound gratitude by members of the traditional communities. Candidates should be encouraged to analyse the lyrics in traditional songs and praises instead of reproducing them. Me yarukire po: Vandu voyetu okutupukisa omiţandu nomitango motjiuru kaku ku heya kutja omundu u hungira Otjiherero nawa nu kandji ri ondjiviro nounongo. Ovyo vya memwa i warwe rukuru. Mema ovyoye vi hohwe komikwao. Mo yenene okutjita nao indu tji wa utu okupangunununa mbi mbi ri po nai. Oruveze rwa horo okupangununa omiţandu, kaku rihonga vyo motjiuru!

As with last year (2021), almost all candidates did not transcribe what informants told them. Instead they paraphrased this information and, in the process, certain information, innuendos and nuances got lost. The examiner can get insight from the transcription which could be used when interviewing the candidates. Tjimuna omburo yoye ... wa tja, nu imbo nao ...

Otja tji pa raisirwe ombura ndja zu ko, ongondononeno ndji oombutiro yomerihongero wokombanda owo nga zikamena kokutjita ongondononeno mu ngamwa omuhunga womerihongero. Tji matu tapere ozongombe ondundu movarorwa mbe ha rorere nangarire ngwi okupangunununa ndji ondjivisiro ndji va wongo matu hukire ouzeu kozonganda zomahongero wokombanda.

Examiners are advised to make notes which will help the moderators to understand why they arrived at a certain band on the marking grid. Some examiners did not write a brief summary on the cover sheet to explain why they put the candidate in a specific mark band.

Ondyero yongondonoeno: Miţiri u sokuhonga nokuvatera ovahongwa ve nga tje ve vasisa pokutja nambano kahakaenee nozomburo zenu ope ve sira mbo. Ookutwako omunwe kembo. Imba mape heye kutja mbi ha ungurirwe nawa okuyandera mba, omunwe u ri momuhonge. Pe ya vi vi yakurwe nao? Oviungura ku kwa tuwa omunwe kembo i Miţiri nu vyozondando nomapuriro nge he ri nawa vya ri avya takavara. Imbo aape rihungirire openi kutja oviungura mbya kaparaparwa. Okutja Miţiri, tjita kutja o ha karira omupure wokutja ondando poo epuriro mari heye tjike indi awa yakura omuini. Nao mo rire ondjora kouye. Ombura ndja zu ko pa raisiwa kutja: "Ya ri oukumise okuzuva omutare womarorero ama tja 'ondando/omapuriro nga omakwani' indu ava zuvasana nomurorwa kutja nambano vya pu, ombatero yandje ya yandere mba kawonge ondjivisiro, amu twa ko omunwe kondyero yongondononeno. Nungwari kutja kombunda yanai ko nokuvatera mba ovarorwa, ove u sokukara kombanda yavo kutja u tjite ouatjiri kutja ovo

mave tumbatumba. Ovarorwa ave pewa omapu opuwo ngave kakondonone nokuisiwa nao! Tara nawa kutja ondando nomapuriro vi ri nawa nokutja ozomburo ndu ma heye ndo tjiri nao mape ya ave hakaene; u noviungurisiwa rumwe mbi ma hepa." Okutja arikanee ombura ndji ngatu tji yere ovikausina atu ha yaruka mozondataiziro otjingezo.

It was observed that an increasing number of centres only sent the sample. After several requests for them to send all the research project reports, some did not adhere to this request. This raised suspicions as to what really happened at the centres. Osirambesa ongahu nawa uriri **hindee oviungura vyovarorwa avehe.** "Ee nangarasi … mba nangarasi … *kavi yakurwa ko!

2. POSITIVE SUGGESTIONS

Imbi vya raisiwa nao ombura ndja zu ko nu mavi kotorwa nao rukwao orondu ngunda pe nouzeu:

- Ongondononeno kai vanga okukaungurwa oruveze apa pu, mai ndjombakana. ma rire nawa tji wa utu mu Rozondu wombura ndji ondenga ovarorwa tji ve ri mOndondo oitja-10 kutja tji mo ya mekweze oritjavari rombura ndji ovarorwa nambano ndji ve ri mOndondo oitja-11 tjandje ya manuka aihe nga kokutjangwa.
- Okutjita ongondononeno nokuitjanga ovina mbya sokuhongwa kaku raera ovarorwa kutja ngave pahe omapu ve kakondonone opuwo.
- Omahungi ovarorwa ngu va isa mozomburo (movandu) ngaye tjangururwe omavihu nao nu **ye hohwe** korapota otjouhatoi.
- Oviperendero mbi mavi hohwa korapota ka sokurira oviperendero ngamwa avihe mbya isiwa pu vya isiwa nungwari ovyo vi sokurira mbi mbi mavi weza ondengu korapota otjouhatoi wokutja omurorwa tjotjiri wa katjita ongondononeno. Mape undjirwa kutja omurorwa ma kare mu vyo tji ma pura ovandu, vi sokurira oviperendero vyovitjitwa eye mbyaa tarere ku katjiri nganda a perendwa pu na tjiva vaimba mbaave kaendisa mbi ovitjitwa. Imbwo oouhatoi mbu mau pahwa.
- Omurorwa auhe u sokuhohako okati okatjinde kondjivisiro (USB, memory stick) korapota ye mu mu nomaraka wovandu, oviperendero, ovitjitwa, omaimburiro, omihiva, outjina, ondjongo ... (ozomburo ze) eye ma isa ondjivisiro.
- Ovarorwa ve sokurongerisiwa kutja ve tjiwe okupangununa ondjivisiro kutja ave ha rire ovokukotora ndji ondjivisiro ombihu uriri nao momuano ovo mbu ve i pewa.
- Ondando ombaranga ngai rire IMWE uriri ombaturuke, tj. "Ondando yongondononeno ndji **okutara momitango vyondondu ndji Ombapapehuri**". Oyo ai rungasana (ai sana ku na inga omapuriro omakondononwa). Omapuriro omakondononwa ye ri mbo okuipaturura tjinga owo amaye hiti movinenge kaani mbyo vyondando ndji ku maku kaendera ndji ongondononeno, tj. (1) Omitango vyondondu ndji Ombapapehuri *vi raisa tjike ohunga nehupo rOvaherero moruveze orukuru*? (2) *Ovi* omitango vyondondu ndji Ombapapehuri *tji vya runduruka otja pomakaendero woruveze*?
- Omapuriro omakondononwa aye rire omengi; aye paha o "li poo Kako" poo okaziriro okasupi, tj. nawa, navi ... ngaye rire omapaturuke kutja ye sore okuwonga ondjivisiro ombaranga ndji mai kapangununwa. Okutja aye pura kutja: "pi, rune, iune ...".
- Omaraisiro womamwino omaworonganisiro omasupi nu omakanga woumune mbwa za mozomburo.
- **Momapangununino womamwino** omurorwa u sokuzuvakwa (oumune we) tji ma tara kouhatoi mbu ri po, nu nambano mba eye nga hongorerwe po i yomapuriro omakondononwa.
- Omapatero ye woronganisa ndji orapota amaye tara kondando ndji ombaranga.

KOMAPATERO, ARIKANA MIŢIRI KOMUKARERE WOYE: Ongondononeno ombwa yomazikamisiro omundu mu mo yenene okukaramo nongamburiro, oyo ndji yozomburo ndu maze pitasana nawa – ooweyuru nehi – nomapu. Kayo ndji yozomburo azehe ndu maze hitasana kako!

1. GENERAL COMMENTS

NOTE TO REGIONAL OFFICES: It is quite clear that examiners' reports are not discussed at school level. The Regional Office should demand a written plan of action from schools in which the schools outline their strategies to address the shortcomings mentioned in the reports.

It was the third examination under the revised NSSC Ordinary Level curriculum. Centres collected a number of information on cultural artefacts. The effort that centres put in this research project deserves applause! The recorded voices of informants, videos and or pictures, etc. as evidence that the candidates went on fieldwork are particularly important for Section A (Presentation). This year (2022) saw a number of hiccups ranging from an unacceptable increase in the number of incomplete work to problems pertaining to the conduct and administration of the examination.

1. QUALITY OF RECORDINGS

The recording was in most cases of good quality although disturbing noise could be heard especially when the voices of sources were played. Notwithstanding this, the candidates and the examiners were in most cases audible. Centres are applauded for this. Thank you very much.

2. RANGE OF SAMPLE

A good number of centres sent samples along with the whole cohort which represented the ability range quite well. Thank you for that. Some centres only sent the sample and not the whole cohort. In cases where moderators wanted to check on certain candidates, this was not possible. The guidelines are clear that both the sample and the whole population of candidates must be sent for moderation. A number of centres did not indicate the candidates who were in the sample with an asterisk (*) on the summary forms as required. This made the moderation process cumbersome especially for those centres that did not make a sample but instead sent the whole cohort. Examiners should familiarise themselves with the instructions.

It is best if the voices are filed (saved) using the candidate number and name of the candidate both in the sample and the whole cohort for ease of moderation.

2. COMMENTS ON SPECIFIC SECTIONS

The oral examination consists of two sections: Section A (Presentation) and Section B (Discussion). The two should be treated apart. A significant number of centres treated the two sections apart but there were some examiners who started to pose questions from the onset. Centres should use the traditional "warm-ups" in exceptional cases and only for candidates who appeared to be nervous. It was good to observe, as with last year, that examiners were generally sympathetic towards the candidates and made good efforts to let them feel at ease. Where warm-ups were needed, these need not be recorded. A number of examiners kept to the time limit of 15 minutes. However, a number of centres submitted exams that were as short as 6 minutes.

2.1 Section A: Presentation

Again, a significant number of candidates were unable to briefly present the main findings of their research. Most were tempted to give detailed reports. Mba kapura A a tja ... e kapura B e ndji raere kutja ... nu tjandje mba ovakaendise vomarorero ouhumandu mave ve hohiza kutja ve hungire nao wina. Pondondo ndji ovarorwa ve sokuyenena okutjita omboronganisiro yongondononeno ndji va tjita. Ongendo onene kutja otjingi tjavo kaatji yenene okutjita nao nu kamena rotjina tjarwe: **OMARONGERISIRO OMANGUNDI**.

ARIKANA MIŢIRI KOMUKARERE WOYE: O pura ovarorwa omapuriro morupa ndwi! Otjoye okuveyakura nokuvetwa kembo opuwo. "Omurorwa ngu tu ri pamwe o ... onomora ye yomarorero o ..., ... wa yakurwa metuwo romarorero ndi, pupurukwa momuinyo ... o kara nondira na imwe. Nambano kara kembo." Eye ma WORONGANISA ongondononeno ye mozominute 3 na raisa poo a nyandisa ouna mbwe na wo ozominute 2 OMUINI (a kapurwa nookukundurwa kutja nga nyandise ouna eye mbwa eterere). Arikana miţiri komukarere woye ona ndwi ORUPA KU RWO ORUNI, ngape kahuke nao.

2.1.1 The quality of presentations

Despite the fact that most candidates are generally fluent native speakers, it transpired that a great number of them needed their presentation skills to be polished.

Morupa ndwi kape undjirwa komukaendise womarorero okupura epuriro na rimwe. Otje okutwa omurorwa kembo eye a mwina a puratene. Okutja o katja "nambano tu raisira oviperendero mbi wa kawonga; tu puratenisa omaraka ngu wa kakambura". Omurorwa u sokurirongerisa kutja ma kaungura tjike – omboronganisiro yorapota ye me keiyandja vi. Ovina mbi ma sokutjita moruveze ndwi okuyandja epu re; ondando ombaranga (ondando yongondononeno); omapuriro omakondononwa; omaziriro omasupi komapuriro we nomapatero ngu maye tara kondando ombaranga (ondando yongondononeno) ousupi. Ngunda ama hungire ma yenene okuraisa oviperendero mbya pwire po (mbi mavi seturura orapota ye – mbi mavi hungire ku norapota ye); okunyanda eraka enandengu tjinene korapota ye poo okavideo. Poo rumwe ma hungire a mana tjazumba arire tja raisa/nyanda mbi. Ngave rirore okuyandja ehungi ARUHE momahongwa warwe kutja ave he ya okurira ovakundurwa meyuva ndi.

It was apparent that centres need to work on the presentation skills of candidates as part of teaching and learning. A number of candidates were reading their presentations of course with the approval of the examiners! This is unacceptable and should be discouraged. Such candidates will obviously penalised themselves.

Ondero yandje (mbye ndji nana): "Tji mba ri omutiti ee tarere ..." Imbwi ooureze mbwa kapita oureze auhe mouye! Me tja ovarorwa okungara mave tungu epu ravo, ve sore okukaraisa kutja mu ro mu novina mbi ha zuvaka nawa nduu. Tjiri mba pe utira omurorwa wondondo oitja-11. Ayee, amu i nao na ene!

2.1.2 Interpretation of the Assessment Criteria

Examiners appeared to misinterpret or not use the marking grid at all. They placed candidates in higher bands which were not corresponding with their presentations. It is important for examiners to familiarise themselves with the descriptions in the marking grid.

Ozongombe ze tji utu za tuwa kombanda ngwii nangarire kutja indji ondengu yotjihungiriro kai ri mbo. Vakwetu ona kakuhungira kopevapayuva, okuhungirira kotjina ongondononeno ndja tjitwa. Oupaka mbwi ouvari wokombandambanda mau tja "ri nondjivisiro onyingi nu oopoumune nongurameno". Voyetu ovanatje vetu va ri amave yaruka mokutja "omburo yandje rive ngu mba kapura wa tja nai ..." popengi kava ri nomapangununino owo nga tja ye yeta oumune nongurameno. Tji matji ve twara koupaka mbwi ouvari wokombandambanda otjikwaye? Omena rokutja eraka ravo poo? Avee, kape ungura nao.

POPENGI ovandu mba voviungura mbi hi nondengu, mbe ivaiva nokuritira ombe ungurira ondundu yozongombe moviungura mbi hi nondengu. Vakwetu ngatu ungure, ngatu ise otjitanga kaworere ngo nokupaha okuurika ominwe mu varwe.

2.2 Section B: Discussion

In the discussion section it is expected of the examiner to challenge claims (or assertions) made by the candidate in his/her report and to probe him/her to expand on his/her coursework while s/he (the examiner) is testing his/her speaking and listening skills at the same time.

ARIKANA MIŢIRI KOMUKARERE WOYE: Resa ongondononeno yomurorwa auhe kourike nawa komurungu woruveze nu vazewa nomapuriro OMAPATURUKE (okutja nge hi nokuzirwa nokambo kemwe) nangarire 3 – 4 nao NGU MAYE PAHA OMASETURURIRO POO OMATANDAURIRO WOVIŅENGE MBI RI MONGONDONONENO yomurorwa. Komukarere woye o pura oviņa osemba mbi ri mongondononeno tjimuna "ondando yoye ya ri oyatjike; omapuriro yene ngu wa ri na wo; ozomburo zoye za ri ooune ...". O pura oviņa ohamure (general) just for the sake of killing the time.

Aape munika nawa uriri kutja otjingi tjovarore katji rorere okunongonona ozorapota zovarorwa aihe kourike wayo nawa. Okutja opaave zokupura ovina mbi omundu ngamwa auhe mbya tja pura (*obvious*). Omurore ngwa rese/puratene ozomburo zomurorwa nawa atja pura kutja: Tjaa Ka... ami me mu zuu aayo ma tja ... nu ove mbo ko pe mwine nao poo?

2.2.1 Examining Techniques

The atmosphere was generally good and most candidates were calm and composed. Centres are applauded for this! Some interesting probing questions were asked: "If you are to repeat your research project, what will you do differently? How did your research purpose and questions help you to collect the information that you wanted?" Ouhumandu, kovengi omapuriro nga aaye purwa mena rokutja ya zuvakwa nao nungwari kamena rokutja owo ya ri aya ketere ndji orapota ndja yandjwa. Most centres could not take the candidates beyond what their informants told them. Thus, candidates were in most cases not probed to evaluate their findings or to consider other alternative opinions. It appeared that examiners did not read the research reports thoroughly and as a result were not well-prepared to pose good questions.

Ovakaendise vomarorero nambano omba karira ovakondonone okuuta okupura omapuriro nga ovarorwa ngaave pura kozomburo zavo, tj. "ondjova, oruendo, okuruwo ... otjikwaye?" Okutja imba ovarorwa otjaave kotora mbi ovo mbi va kazuva. Tjinga imba ovarorwa aave nangarasi ozomburo ze sokuhitasana opuwo (mokuharongerisirwe nawa) ovo popengi otji ve ha ri na inga omapangununino na yemwe. Aave nangarasi omapuriro omakondononwa ongu va sokukapura kozomburo. Mbya hungire okutja oouatjiri pe ri nao opuwo. Omapuriro nga owomukondonone ongu maye hingi ongondononeno ye. Komburo ma sokupura epuriro epaturuke tjimuna "koi tji ndji serekarere otjina hi tji ku za ondjova". Pokati mbo eye ma yenene okupura omapuriro warwe ondundu kutja ma hare ondjivisiro onyingi ndji maai kazira omapuriro nga eye nge na wo otjomukondonone nga kondando ye ndji ombaranga. Okutja ovarorwa ve sokurongerisiwa kutja omundu ka pura omapuriro nga owe nai: Epuriro randje etenga, epuriro randje oritjavari ... Ovo ve sokukaendisa otjihungiriro ku nozomburo zavo, kakutja twa pewa omapuriro kosikore ngu me vanaga okukupura.

2.2.2 Interpretation of the Assessment Criteria

As already alluded to in the presentation session, examiners generally did not apply the assessment criteria correctly. Candidates were in most cases placed in higher bands which did not correspond with the quality of the discussions. The higher bands (1 and 2) are for candidates who are spontaneous, initiate and lead the discussion not for candidates who need to be prompted. These bands are also not for candidates who narrate what they were told by their informants "omburo yandje ondenga ya tja ...". They are for candidates who extend their topic, candidates who are confident, and who analyse and evaluate different perspectives. A great number of candidates could not do these.

ARIKANA MIŢIRI KOMUKARERE WOYE: O umwa i yomiţandu, omitango novarorwa mbu mave ritjiti aayo ovasuvere vombazu omaandero. Omirya vyavo nomitjazi vyavo ngavi hungire ku nongondononeno ovo ndji va katjita: ondando, omapuriro nomapangununino woumune wozomburo ngavi raisiwe meraka romirya nomitjazi ndi kutja ozongombe ze yende koupaka mbwi wokombanda.

Nu otjina tjimwe, pe novarorwa tjiri mba tja ve vaza otuti hwo mouatjiri auhe nungwari aave tu i imba ovakaendise vomarorero mbaave ve pura omapuriro wokutja ve serekarere mbi va raerwa uriri poo mbe he ve rongerisire kutja ve "tandaure epu amave tara koumune pekepeke". Mitiri ve, ovanatje vetu mba tu zepa oveni! Ovanatje mba katu hongo kaparukaze uriri. Omuano mbu ve ungura ovina u raisa ongahukiro kutja ovo kave hongwa uriri.

3. RECOMMENDATIONS

- Otjihungiriro hi okuyandjera omurorwa okunyaturura ongondononeno eye ndja tjita ohunga notjinenge tjombazu kaani ho.
- Omukaendise womarorero u sokutjiwa ongondononeno yomurorwa auhe nawa kutja eye ma sore okutoka ngwi omurorwa katjihungiriro ohamure uriri ohunga notjiune ho.
- Kape sokupurwa ovina omurorwa mbye ha kondononene.
- Ma rire nawa okupura ovina omurorwa mu ma nangarasi rumwe oma putara, tj. okutwapo ondando ye, omapuriro
 we, ozomburo eye nda toorora ... Pura kutja nu andakuzu ma katjita ongondononeno ndji rukwao, atja rundurura
 vi ovina mbyo (atja ungura vi omuano warwe).
- Pa ovarorwa omamwino warwe okuisira kozomburo zavo ve ripurire ko nokuhungirirako, tj. Omburo ndji ondenga na indji oitjaine tjimuna za panguka ... indji ondenga mai tja ... indji oitjaine mai tja ... nu ongwaye ove tjoo munu kutja ozo za hitasana?
- Kondja kutja tji rire otjihungiriro a ha rire "omarorero".

- Okuyandja ozongombe zokombanda kotjiungura tji tji hi ye ze pwira ku wisa ondengu yomahongero oviungura vyomurorwa ngavi raise kutja vya pwirire ozongombe ndo nangarire komundu warwe ngu ma katara. Resa otjitarero nawa! Pura omapuriro ngu maye tjiti kutja omurorwa me riraise otja kotjitarero ho.
- Omukaendise womarorero u sokukeva kutja eye a ha kasana otja ngwa rire omukondonone tjimuna okuuta okupura omapuriro ngwi omurorwa otjomukondonone nge ha purire kozomburo eye ma isa ondjivisiro.
- Omarorero nga ye ri motupa tuvari: A (Omayandjero wehungi) B (Otjihungiriro). Morupa ndwi o-A omurorwa ma sokuyandja omboronganisiro yorapota ye pamwe nokuraisa poo okunyanda ouna mbwa kambura ousupi ohepero tjinene kutja eye ma vazewe aa rongere rukuru a ha undju okupurwa/okuraerwa kutja nga tjite vi. Kuzambo ingwi omukaendise womarorero otji ma tja, "Nambano matu kondo/kapita/utu norupa rwetu orutjavari ..."